

Clean Sky 2 Joint Undertaking Amendment nr. 1 to Work Plan 2015-2017

- September 2015 -

Important Notice on the Clean Sky 2 Joint Undertaking (JU) Work Plan 2015-2017

The Amendment nr.1 to Work Plan covers the years 2015, 2016 and 2017. The information contained in this Work Plan (topics list, budget, planning of calls) may be subject to updates. Any further amendments of the Work Plan will be announced and published on the JU's website.

© CSJU 2015

Please note that the copyright of this document and its content is the strict property of the JU.

Any information related to this document disclosed by any other party shall not be construed as having been endorsed by to the JU. The JU expressly disclaims liability for any future changes of the content of this document. \sim Page intentionally left blank \sim

Clean Sky 2 Joint Undertaking

Amendment nr. 1 to Work Plan 2015-2017

Document Version: V2 **Date:** 24/09/2015

Revision History Table					
Version n°	Issue Date	Reason for change			
V1	23/06/2015	First Release - Adoption by the Governing Board			
V2	24/09/2015	Second Release - Adoption by the Governing Board of the Amendment nr. 1 to the Work Plan 2015-2017 which includes the addition of Chapter 23 - ANNEX III: 3rd Call for Core Partners: Summary List of Topics, pp. 262 to 276.			

Table of Contents

1.	CL	CLEAN SKY 2 JU - INTRODUCTION		
PA	ART A -	- CLEAN SKY PROGRAMME	10	
2.	INT	TRODUCTION TO THE PROGRAMME	11	
3.	CL	EAN SKY PROGRAMME IMPLEMENTATION 2015-2017	14	
	3.1.	SFWA – Smart Fixed Wing Aircraft	14	
	3.2.	GRA – Green Regional Aircraft	19	
	3.3.	GRC – Green Rotorcraft	24	
	3.4.	SAGE – Sustainable and Green Engines	29	
	3.5.	SGO – Systems for Green Operations		
	3.6.	ECO – Eco Design		
	3.7.	TE – Technology Evaluator	41	
4.	PA	RTNERS ACTIVITIES IN 2015-2017	45	
5.	OB	JECTIVES AND INDICATORS	46	
6.	RIS	KASSESSMENT		
7.	JUS	STIFICATION OF THE FINANCIAL RESOURCES	54	
PA	RT B -	- CLEAN SKY 2 PROGRAMME		
8.	OV	ERVIEW OF THE CLEAN SKY 2 PROGRAMME		
	8.1.	Clean Sky 2 – Introduction to the Programme Structure and Set-up		
	8.2.	The multi-annual approach for the CS2 programme	61	
9.	CL	EAN SKY 2 PROGRAMME IMPLEMENTATION 2015 - 2017	62	
	9.1.	IADP LARGE PASSENGER AIRCRAFT		
	9.2.	IADP REGIONAL AIRCRAFT	75	
	9.3.	IADP FAST ROTORCRAFT		
	9.4.	ITD AIRFRAME	97	
	9.5.	ITD ENGINES	117	
	9.7.	ITD SYSTEMS	137	

	9.8.	SMALL AIR TRANSPORT TRANSVERSE ACTIVITY	164		
	9.9.	ECO DESIGN TRANSVERSE ACTIVITY	177		
	9.10.	TECHNOLOGY EVALUATOR			
10.	CAL	L ACTIVITIES IN 2015-2017	186		
	10.1.	CALLS FOR CORE-PARTNERS	186		
	10.1.1.	Role of Core Partners and their accession as JU Members			
	10.1.2.	Definition of Topics for the Calls for Core Partners			
	10.1.3.	First Call for Core Partners JTI-CS2-2014-CPW01	189		
	10.1.4.	Second Call for Core Partners JTI-CS2-2015-CPW02			
	10.1.5.	Third Call for Core Partners JTI-CS2-2015-CPW03	189		
	10.1.6.	Fourth Call for Core Partners JTI-CS2-2016-CPW04	189		
	10.2.	CALLS FOR PROPOSALS	190		
	10.2.1.	Definition of Topics	191		
	10.2.2. Access	Technical implementation of the Partner's actions within the L rights between private Members and Partners			
	10.2.3.	First Call for Proposals (for Partners) JTI-CS2-2014-CfP01	192		
	10.2.4.	Second Call for Proposals (for Partners) JTI-CS2-2015-CfP02	192		
	10.2.5.	Third Call for Proposals (for Partners) JTI-CS2-2016-CfP03	192		
	10.2.6.	Fourth Call for Proposals (for Partners) JTI-CS2-2016-CfP04	193		
	10.2.7.	Fifth Call for Proposals (for Partners) JTI-CS2-2017-CfP05	193		
	10.2.8.	Sixth Call for Proposals (for Partners) JTI-CS2-2017-CfP06	193		
	10.3.	Submission of proposals from applicants	193		
11.	OBJ	ECTIVES AND INDICATORS	194		
	11.1.	Clean Sky 2 Demonstrators and Technology streams	195		
	11.2.	Environmental forecast	209		
	11.3.	Indicators for Clean Sky 2 Programme	210		
12.	RISH	KASSESSMENT	211		
13. OB.		ATE CONTRIBUTION TO THE PROGRAMME AND TO ES			
14.	JUST	ΓΙFICATION OF THE FINANCIAL RESOURCES	214		
PART C – CLEAN SKY 2 JU – PROGRAMME OFFICE					
15.	COM	IMUNICATION AND EVENTS	217		

16.	J	U EXECUTIVE TEAM			
17.	S	UMMARY ANNUAL BUDGET	221		
18.	E	X-POST AUDITS			
19.	Р	ROCUREMENT AND CONTRACTS	224		
20.	Γ	DATA PROTECTION			
ANNEXES					
21.	A	NNEX I: Annual Budget 2015-2017 and Establishment Plan 2015	229		
22.	A	NNEX II: 2 nd Call for Proposals: Summary List of Topics			
23.	A	NNEX III: 3 rd Call for Core Partners: Summary List of Topics			
24.	C	ENERAL ANNEXES OF THE WORK PLAN			
	A.	List of countries, and applicable rules for funding	278		
	I.	Calls for Core Partners			
	II.	Calls for Proposals (for Partners)	278		
	B.	Admissibility conditions and related requirements			
	I.	Calls for Core Partners			
	II.	Calls for Proposals (for Partners)			
	C.	Eligibility criteria			
	I.	Calls for Core Partners			
	II.	Calls for Proposals (for Partners)			
	D.	Types of action: specific provisions and funding rates'			
	E.	Technology readiness levels (TRL)			
	F.	Evaluation			
	I.	Calls for Core Partners			
	II.	Calls for Proposals (for Partners)			
	G.	Budget flexibility			
25.	L	ist of abbreviations			

1. CLEAN SKY 2 JU - INTRODUCTION

Clean Sky Public Private Partnership

Clean Sky today epitomises a true Public Private Partnership (PPP). It represents a strategic and successful input to the Europe 2020 objectives: boosting private investments in research and innovation and making the best use of public research funding in a vital and growing sector. Five years into the Programme, the step-change improvement potential targeted, such as up to 30% reduction in CO₂ emissions and (depending on the aircraft segment) 60% reduction in noise footprint, are all within reach. Stakeholder participation is a huge success: first time participation from many SMEs and their success rate in the Calls for Proposals is over twice that of any other FP7 instrument. Industry is increasingly using *Clean Sky* as the centrepiece of their R&T programmes because of the flexibility of the instrument; and the JU has proven its efficiency as a management body.

Horizon2020 and Clean Sky 2: new challenges and objectives

This is one of the reasons why the European Commission proposed in July 2013, within the European Innovation Investment Package, to continue Clean Sky in the framework of Horizon 2020: a Clean Sky 2 Regulation was built to address the **Joint Technical Proposal** put together by the leading companies, "founders" of Clean Sky 2 and coordinated by the JU. Regulation No 558/204 of 6 May 2014 establishing the Clean Sky 2 Joint Undertaking was adopted by the Council on 6th of May, 2014 after consultations with the European Parliament and published on the 7th of June 2014¹.

The aeronautical sector, in particular through *Clean Sky 2*, will be a critical player in contributing to one of the key Societal Challenge '*smart, green and integrated transport*' defined in **Horizon 2020.** The *Clean Sky 2* Programme will serve society's needs and strengthen global industry leadership. It will enable cutting edge solutions for further gains in decreasing fuel burn and CO_2 and reducing NO_X and noise emissions. It will contribute strongly to the renewed ACARE SRIA².

Clean Sky 2 will be more than twice the size of Clean Sky, with widened scope and objectives: higher level of integration of technologies while taking also into account some lower-TRL, longer-term targets; reaching for a new set of environmental targets – assuming that those of the current Clean Sky will actually been achieved as expected – while ensuring the future global leadership of the European industry and supply chain, creating jobs through a reinforced competitiveness.

Clean Sky 2 will build on the success of Clean Sky and will deliver full-scale in-flight

¹ OJ L 169/77 of 7 June 2014.

² Advisory Council on Aviation Research in Europe, Strategic Research and Innovation Agenda (2012)

demonstration of novel architectures and configurations. Advanced technology inserted and demonstrated at full systems level will enable step-changes in environmental and economic performance and bring crucial competitiveness benefits to European industry. By jointly pursuing this research on new breakthrough innovations and *demonstrating* new vehicle configurations in flight, the Programme will provide the proving grounds for concepts that would otherwise be beyond the manageable risk of the private sector. It will give the necessary funding stability to the private sector to develop and introduce game-changing innovations within timeframes that are otherwise unachievable. Compared to the best available aircraft in operation in 2014, up to a 30% reduction in fuel burn and related CO₂ emissions, similar or greater reductions in NO_X emissions and up to a 75% reduction in noise affected communities will accrue from this focused and programmatic approach. These pacesetting gains will enable the European Aviation Sector to satisfy society's needs for sustainable, competitive mobility towards 2050. By doing this, Clean Sky 2 will be the key European instrument to speed up technology development, overcome market failure and guarantee a sustainable advancement of aviation. Clean Sky 2 will significantly contribute to the Innovation Union, create high-skilled jobs, increase transport efficiency, sustain economic prosperity and drive environmental improvements in the global air transport system.

The *Clean Sky 2* Programme is jointly funded by the European Commission and the major European aeronautics companies, and involves an EU contribution from the Horizon 2020 Programme budget of $\notin 1.755$ bn. It will be leveraged by further activities funded at national, regional and private levels leading to a total public and private investment of approximately $\notin 4$ bn. *Clean Sky 2* will run for the full duration of Horizon 2020 actions, i.e. from 2014 to 2023. A phased approach will be taken to the start-up of *Clean Sky 2* projects and align them closely and adequately with *Clean Sky* on-going projects (to be completed in the period 2014-2016). It will be endorsed and supported by the leading European aeronautic research organisations and academia. Small and medium-size enterprises and innovative sub-sector leaders will continue to shape promising new supply chains. In so doing, *Clean Sky 2* will engage the best talent and resources throughout Europe and over 3,000 highly skilled staff (FTEs) will be consistently employed over a ten year period.

Synergies with the structural funds

The European Structural and Investment Funds (ESIF) will invest approximately $\in 100$ billion in innovation and research in the period 2014-2020. Article 20 of the Horizon 2020 Regulation and Article 37 of the Rules for Participation encourage synergies between Horizon 2020 and other European Union funds, such as ESIF. The Clean Sky 2 JU is called by its founding Regulation n° 558/2014 of 6th May 2014 to develop close interactions with ESIF.

Synergy does not mean to replace the private contribution to be brought in the CSJU action by ESIF or to combine them for the same cost item in a project although a CSJU project can benefit from additional funding from ESIF at national or regional level for complementary or additional activities not covered by the CSJU grant. Synergy means to expand the scope and

impact of a CSJU project through ESIF funds in terms of scientific excellence and contribution to the Clean Sky 2 Programme objectives.

In the framework of its calls, the CSJU encourages the submission of proposals containing a separate and clearly identified Work Package (ESIF WP) that is independently funded or eligible for funding through ESIF under the applicable national/regional funding scheme/call. Activities proposed under the ESIF WP, where applicable, should be of complementary nature to the core scope of the Call topic, should contribute to the overall objectives of the Clean Sky 2 Programme but are or may be exclusively funded through ESIF. In the context of the calls for proposals, the complementary activities will be assessed by the JU outside the call for proposal framework, its evaluation and applicable rules.

The CSJU encourages also synergies with ESIF also by amplification of the scope, parallel activities or continuation of a CSJU co-funded project through ESIF in synergy with the Programme and by stimulating the use of ESIF to build capacity and capabilities in the fields related to the Programme.

PART A – CLEAN SKY PROGRAMME

2. INTRODUCTION TO THE PROGRAMME

The Council Regulation setting up the Joint Undertaking was adopted by the Council of the European Union on 20 December 2007 and published in the Official Journal of the European Union on 4 February 2008.

Clean Sky is a Joint Technology Initiative (JTI) that aims to develop and mature breakthrough 'clean technologies' for Air Transport. By accelerating their deployment, the JTI will contribute to Europe's strategic environmental and social priorities, and simultaneously promote competitiveness and sustainable economic growth.

Joint Technology Initiatives are purpose-built, large scale research projects created by the European Commission within the 7th Framework Programme (FP7) in order to allow the achievement of ambitious and complex research goals. Set up as a Public Private Partnership between the European Commission and the European aeronautical industry, Clean Sky pulls together the formidable research and technology resources of the European Union in a coherent, $\notin 1.6$ bn programme.

The Clean Sky goal is to identify, develop and validate the key technologies necessary to achieve major steps towards the ACARE (Advisory Council for Aeronautics Research in Europe) Environmental Goals for 2020 when compared to Year 2000 levels: fuel consumption and carbon dioxide (CO_2) emissions reduced by 50%, Nitrous oxides (NO_X) emissions reduced by 80%, reduction in perceived external noise of 50% ; another goal is to improve the environmental impact of the life cycle of aeronautical products (manufacturing, operation, maintenance and disposal).

Simultaneously, the programme aims to strengthen and anchor industrial competitiveness in the European Aeronautical industry by enabling an accelerated development and validation of differentiating technology, enduring networks of research collaboration and innovation, and a stable platform for integration and synthesis of technology into viable development platforms.

Clean Sky activities cover all sectors of the Air Transport System and the associated underlying technologies.

Clean Sky is built upon 6 different technical areas called Integrated Technology Demonstrators (ITDs), where preliminary studies and down-selection of work will be performed, followed by large-scale demonstrations on ground or in-flight, in order to bring innovative technologies to a maturity level where they can be applicable to new generation "green aircraft". Multiple links for coherence and interfaces are ensured between the various ITDs.

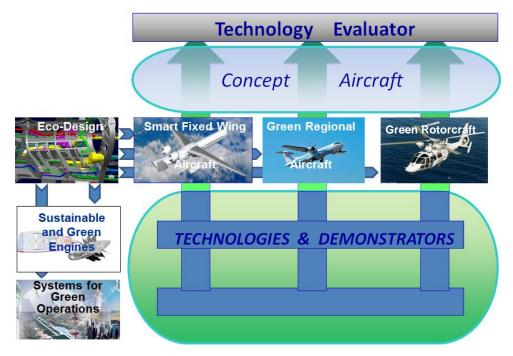
A "Technology Evaluator", using a set of tools at different levels of integration, from the single aircraft mission to the worldwide fleet, provide for independent evaluation of the

environmental achievements. The innovative technologies developed by Clean Sky cover nearly all segments of commercial aviation.

Innovative technologies, Concept Aircraft and Demonstration Programmes form the three complementary instruments used by Clean Sky in meeting these goals:

- Technologies are selected, developed and monitored in terms of maturity or 'Technology Readiness Level' (TRL), the ultimate goal of Clean Sky is to achieve TRLs corresponding to successful demonstration in a relevant operating environment (i.e. TRL 6). This is the highest TRL achievable in research.
- Concept Aircraft are design studies dedicated to integrating technologies into a viable conceptual configuration. They cover a broad range of aircraft: business jets, regional and large commercial aircraft, as well as rotorcraft.
- Demonstration Programmes include physical demonstrators that integrate several technologies at a larger 'system' or aircraft level, and validate their feasibility in operating conditions. This helps determine the true potential of the technologies and enables a realistic environmental assessment. Demonstrations enable technologies to reach a higher level of maturity (TRL).

The Clean Sky Programme is shown schematically in the following figure:



The multi-annual approach

Most of the Clean Sky full-scale, in-flight demonstrations will be taking place from 2014 to 2016.

Based on the multi-annual commitments approach of Clean Sky 2 under its new legal basis, this work plan includes a full description of activities for the years 2014 and 2015. As many activities are interlinked with previous years' work and tests performed, there are mentions of other years throughout this document in order to give the complete picture to the reader.

The period 2014 to 2016 will represent the peak of the Clean Sky programme with most of the demonstration activities taking place. All Integrated Technology Demonstrators (ITDs) will experience an intense activity:

- Most key technologies have been completed for integration in demonstrators that will enter the phase of detailed design, manufacturing and testing.
- Should however some ITDs fail to use in due time the full funding available, due to any technical contingencies, some further technologies may be introduced in several integrated demonstrators.
- The evaluation results of the call 16 which took place in December 2013 enabled the JU to have a clear picture of the target to reach (minimum 200 m € to be granted to partners arising from the calls process).

3. CLEAN SKY PROGRAMME IMPLEMENTATION 2015-2017

3.1. SFWA – Smart Fixed Wing Aircraft

SFWA is developing two major large transport aircraft technologies; the first mainly related to the drag reduction by using laminar flow and known as 'smart wing', and the second related to the integration of advanced (ultra-) high bypass propulsion concepts such as Open Rotor. The objective is to achieve maturity levels in both technologies to a status close to a potential application through major, dedicated large scale ground and flight demonstrations.

Activities for year 2015

Overview

The preparation of the main demonstrators of the SFWA technologies will be completed at straddling the end of the year 2014 and the beginning of year 2015. Hence the activities in 2015 will focus for the majority on performing tests on large ground and flight demonstrators, such as the natural laminar flow wing, the smart flap for low speed applications, low speed vibration flight demonstration, and the business jet innovative after body demonstrator.

All major components for the Airbus A340-300 BLADE flight test demonstrator are scheduled to arrive in the first half year of 2015 "on dock" at the final assembly hangar in Tarbes, which will be exclusively dedicated for the preparation, maintenance, conduct and refurbishment activities for a period of, in total, two years. The laminar test wing articles are planned to arrive by end of the second quarter of 2015, shipped to Tarbes directly after completion of the assembly in Vitoria (Spain). Component assembly, installation of flight test instrumentation, calibration and ground tests of all major BLADE wing components will stretch over the second half of 2015, finishing into 2016.

The ground based demonstration associated to the development of the laminar wing for large transport aircraft, which is going on in parallel, will be concluded in early 2015 with a number of key contributions to TRL5 to the structural concept and the leading edge high lift kinematic.

The low speed vibration load control tests for business jets in 2015 will encompass all major simulator tests and tests with the full size Dassault Falcon ground rig. Parallel tests with advanced load control functions integrating real time loads monitoring will be conducted with target to accomplish technology readiness levels of 5 at the end of 2015 for Business jets and large passenger short range aircraft.

The so-called "smart flap", a multifunctional control surface with extended high lift and flight control capability for business jets will be tested in a full size ground demonstrator over the

full domain of static and dynamic loads relevant for a the flight envelope in the second half of 2015. The analysis and exploitation of tests is scheduled to follow in 2016.

For the innovative rear empennage for business jets, the flutter test will be conducted in a high speed wind tunnel test and will be a key contribution to reach TRL4. The full scale ground test with a structural mock up is planned to take place behind a Dassault Falcon 7X to obtain realistic data about the thermal, acoustic and fatigue behaviour of the advanced V-tail concept, which shall lead to the accomplishment of TRL 5 before the end of 2015.

Most of the research and development activities for the Contra Rotating Open Rotor will be transferred to the Clean Sky 2 programme, while a number of topics (assigned by Call for proposal) concerning the propulsion system integration, the aerodynamic and acoustics, certification items, the physical integration and flight test, as well as the demonstration and instrumentation, will continue in SFWA during 2015. A significant number of related conclusive results are expected in 2015, to be completed in 2016.

In 2015 all SFWA activities associate to active flow control wing technologies are planned to be completed with the final testing of the robustness of the developed actuator concepts under operational conditions. A final analysis of experiments done in 2014 on the leading edge contamination effect for the application of hybrid laminar flow control, and a number of wind tunnel tests of active and passive buffet control technologies will be done in SFWA in 2015.

Major milestones planned for 2015:

- Dedicated dock and hangar ready to host the BLADE test aircraft;
- Start of the final assembly of the BLADE Airbus A340-300 test aircraft with all major components;
- Integration of Laminar wing test results for large passenger aircraft into a next generation short range aircraft concept;
- Completing of Low Speed Business Jet "Smart Flap" ground test campaign;
- Completing of simulator tests for active load control functions large transport aircraft;
- Completing of simulator tests for vibration control tests for business jets;
- Completing of buffet control technology wind tunnel tests;
- Completing of CROR shielding concept studies for primary structures;
- Availability of CROR-engine integration strategies and rules (result of coordinated action of SFWA and beyond, including relevant authorities);
- Completing of smart flap demonstrator structural integration;
- Starting of the test campaigns to develop and test In-flight CROR blade deformation measurement system based on "IPCT" and flow diagnostics based on "phase locked "PIV";
- Completing of mid-scale validation wind tunnel tests of active flow control concept.

Major deliverables planned for 2015:

- Delivery of the Portboard laminar wing Upper Cover and leading edge for wing assembly
- Starboard and Portboard laminar wing test article on dock at BLADE final assembly line

- Wing diffusion zones, aero-fairings, wing tip pods and plasterons delivered on dock at BLADE final assembly line;
- Delivering of all major components for BLADE flight test instrumentation to final assembly line;
- VTP Camera pod manufactured, ready for assembly on test aircraft
- Completing of the leading edge "phase 4" demonstrator tests, results analysed;
- Completing of the Laminar Wing Ground Based Demonstrator Phase 4 assembly;
- Completing of the Smart Flap Low Speed Business-Jet (LSBJ) high Reynolds number aero performance tests. Completing and analysis of the Wind tunnel tests;
- Passive load control technology development and tests, preliminary results available;
- Starting of the large scale Innovative Bizjet afterbody demonstrator campaign;
- Simulator results to configure the for Low Speed Vibration Control of Business Jets ground test;
- CROR low speed test campaign with "Z49" package 1 test results;
- Completing of the CROR related impact & trajectory tests, preliminary results available;
- Completing of the Innovative Bizjet afterbody wind tunnel flutter test preliminary results available;
- Definition of the in-flight PIV diagnostic concept for CROR demo-engine flight test, integration concept for test aircraft available;
- PANEM model of CROR powered short and medium range transport aircraft including key system features from SGO-ITD updated with recent results accomplished in SFWA.

Activities for year 2016

Overview

The major shares of SFWA activities in 2016 will be dedicated to prepare, conduct, analyse large ground tests and prepare flight test demonstrations along the main SFWA technology streams, namely the BLADE natural laminar flow wing flight test demonstration, the Bizjet large scale rear end structural demonstrator, the low speed vibration control and smart flap ground test.

For the BLADE project the scope of activities in 2016 is planned to cover the completion of the mechanical rigging and integration of the two laminar wings with the diffusion zone aero-fairings, wing tip pods, plastron, ailerons and all due connection to the datum test aircraft systems. Parallel activities will deal with the installation and connection of the flight test instrumentation and all further associated modifications of the test entire aircraft. The next block of activities are ground tests with all equipment, the newly installed and modified aircraft systems and all elements of the aircraft that could have been affected of the changes. A variety of structural tests will be conducted to check the integrity of the wings and its mechanical behaviour. The flight test instrumentation, observation camera's and all related equipment will be tested and calibrated – as far as possible on ground. The working party will start at Tarbes in 2016 with a target for an A/C "power on" by end 2016. Following a flight clearance procedure including ground tests and Validation& Verification process, the aircraft shall be ready for flight testing in September 2017. The current plan is to conduct a flight test

campaign at a variety of condition relevant for the typical use of the laminar wing. Most of the integration and ground test activities are planned to be conducted at a dedicated Hangar in Tarbes, flight test activities will likely take place in the region of southern France or regions with meteorological conditions suitable for the test campaign. Please note that the plan includes a number of milestones and gate reviews which may lead to updates of the plan if required. The current baseline is to start and conduct the flight test campaign in September 2017. Critical paths have been identified and risks mitigated with CSJU and CfP partners during the critical Design and industrial reviews in April 2015.

The activities of assembly and testing of the NLF-wing ground based feature demonstrator (NLF-GBD) which are running in parallel to the preparation of the BLADE flight test shall be completed in 2015 with a final phase of analysis of the experimental data in early 2016.

The ground tests of the recently developed low speed vibration load control concept for business jets which are planned to start in May 2015 with the full size Dassault Falcon ground rig are scheduled to lead to a launch of a second campaign at the end of 2015. This follow-up campaign is planned to be pursued and completed and analysed in 2016. The detailed content and plan, including the decision to conduct a second full size ground rig or a flight test campaign is part of the technology roadmap and will depend on the outcome of the first test campaign. The analysis of the results will include the results from other research and development activities in load control functions for Business jets and large passenger short range aircraft which shall be completed by the end of 2015.

The tests with the so-called "smart flap", a multifunctional control surface with extended high lift and flight control capability for business jets in a structural ground demonstrator together with the aero testing of the concept shall come to completion early 2016. The analysis and exploitation of tests is scheduled to be pursued and completed in 2016.

Another large ground test campaign in SFWA is scheduled 2016 with the full scale structural mock up for the Bizjet Innovative Empennage. By placing this demonstrator behind a Dassault Falcon 7X to obtain realistic data about the thermal, acoustic and fatigue behaviour of the advanced V-tail concept, the maturity of the concept shall be validated to TRL 5 in the first semester of 2016. Parallel wind tunnel tests on the flutter behaviour of critical components of the innovative rear end concept as well as to characterize the aerodynamic characterization are planned to be conducted and completed in the same period.

Most of the other SFWA activities related to active flow control, active and passive buffet control, hybrid laminar flow control and loads control are scheduled to be completed before the end of 2015. The final analysis, assessment and interpretation of work are considered to stretch into the first quarter of 2016. Note that the SFWA activities related to the CROR are being transferred respectively continued in Clean Sky 2. However, the analysis of two low speed wind tunnel test campaign conducted in the frame of SFWA Call for proposal topics in 2015 are planned to be completed by October 2016. The development of the CROR ground test demonstrator engine which continues in Clean Sky SAGE 2 which will be connected to the integration work in Clean Sky 2 will be supported through SFWA until the end of the Clean Sky programme.

Major milestones planned for 2016:

• BLADE NLF wing flight test aircraft assembly completed with all NLF wing components, test hardware and equipment

- BLADE test aircraft "Power on", start of ground tests to qualify the equipment and the aircraft for flight test testing
- Perform flight clearance activities for BLADE flight test campaign
- Completion of Low Speed Business Jet "Smart Flap" ground test campaigns
- Completion of Bizjet low speed loads and vibration control ground rig tests
- Completion of ground test campaign with full scale Bizjet innovative rear empennage
- Completion of wind tunnel tests for bizjet innovative rear end on flutter and aerodynamic performance
- Completion of technical analysis and reporting of SFWA research and development activities on active flow control, hybrid laminar flow control, buffet control and loads control architecture and functions
- Transfer of activities related to CROR to Clean Sky completed

Major deliverables planned for 2016:

- BLADE test aircraft readily assembled for ground testing
- 1st Flight clearance readiness review
- Final report on NLF wing ground demonstrator
- Conclusive report on results of Bizjet innovative rear end large scale ground tests, wind tunnel tests and numerical simulation
- Conclusive report on results of Bizjet low speed vibration control
- Conclusive report on Smart Flap ground test campaign and synthesis on integration and performance on bizjets
- Summary report on low speed Wind Tunnel Test campaign on CROR noise and performance tests (done in 2015)
- Hardware, data and reports on CROR propulsion system integration and performance from wind tunnel tests, numerical simulation and analytical research (transfer for continuation in Clean Sky 2)
- Final Assessment with PANEM model of CROR powered short and medium range transport aircraft including key system features from SGO-ITD updated with latest results accomplished in SFWA

3.2. GRA – Green Regional Aircraft

Future green regional aircraft will have to meet demanding weight reduction, energy and aerodynamics efficiency, a high level of operative performance, in order to be compliant regards to pollutant emissions and noise generation levels. Objective of the Green Regional Aircraft ITD is to mature, validate and demonstrate the technologies best fitting the environmental goals set for the regional aircraft entering the market in the years 2015 - 2020. The project has 5 main domains of research, in which several new technologies are under investigation in order to entirely revisit the aircraft in all of its aspects. The GRA technological areas structure is as follows:

- GRA1 Low Weight Configuration (LWC)
- GRA2 Low Noise Configuration (LNC)
- GRA3 All Electric Aircraft (AEA)
- GRA4 Mission & Trajectory Management (MTM)
- GRA5 New Configuration (NC)

GRA will continue the work packages defined in the baseline program, with internal review of the technologies to be further enhanced. Main GRA ITD activities, in the period 2014 - 2016, will be largely involved in design, manufacturing and final testing of the demonstrators, according to the description given below. For every domain, a short summary of the activities carried out for the 'mainstream' technologies in 2013 is here presented, with the scope of introducing the activities planned for the next biennium 2104-2015.

Work plan for year 2015

Overview

Low Weight Configuration domain (GRA1) activities will totally focus on Testing the Ground Demonstrators (Fuselage Section, Wing Box Section and Cockpit Section). The major objectives in 2015 are represented by the static and fatigue tests to be executed on Ground Demonstrators together with some functionality testing (i.e electrical conductivity, modal analysis and acoustic). Structural and Systems modifications will continue to be applied on the ATR 72. A new composite stiffened panel will be installaed on crown area in place of the existing aluminium panel for flight tests. Pre-Flight Tests (preliminary strain check, acoustic evaluation and calibration of sensors for SHM) and Flight Tests will be executed, with unmodified and modified A/C, on ATR 72 (MSN 098). The overall assessment of the domain project results will be carried out including the final demonstrations results, focusing on the main achievements against initial targets. The Flight Readiness Review (FRR) will be achieved and the Flights will be executed in 2015. Low Noise Configuration domain (GRA2) activities will be basically dealing with the demonstration of advanced aerodynamics (laminar flow technology), load alleviation (tests

performed on 1:7 half-A/C aero-servo-elastic model in the frame of project GLAMOUR under CfP) and low airframe noise technologies tailored to 130-seat A/C (tests of low-speed aerodynamic and aero-acoustic performance on 1:7 complete A/C powered WT model in the frame of the projects: ESICAPIA and EASIER both under CfPs) and 90-seat green regional A/C (tests of low-speed aerodynamic and aero-acoustic performance on 1:7 complete A/C powered WT model) and acoustic tests performed on a full-scale mock-up of a Main Landing Gear low-noise configuration. Respective tests will be executed in the frame of the projects LOSITA, WITTINESS and ARTIC, all under CfPs, through a variety of large-scale aerodynamic and aero-acoustic Wind Tunnel Tests on innovative models.

In addition, mechanical tests on a full-scale prototype of the morphing flap sized to the halfoutboard flap of the 130-seat A/C will be carried out. Ground demo of LC&A system architecture through a representative test rig integrating real-time computer, active devices and control laws will be performed. Then, the overall assessment of the domain project results will be carried out by reviewing the different phases of the work programme, from the technologies development to the final demonstrations, focusing on the main achievements against initial targets.

Most of the activities performed in Mission and Trajectory Management domain will be dedicated to the final Flight Simulation Demonstration test according to the defined procedure. The overall assessment of the domain project results, collecting pilot feedback and environmental benefit due to the implementation of green FMS functions, will be carried out. Demonstration of the Green FMS (Flight Management System), using a realistic Regional Flight Simulator, will be executed.

New Configuration domain (GRA5) will focus on the low-speed aerodynamic wind tunnel test campaign to estimate the performance in high lift conditions of the 130-seat aircraft configuration by testing a 1:7 complete A/C powered WT model. The A/C Simulation Models (GRASMs) for the assessment of environmental targets achievement in terms of air pollutants emission ($CO_2 \& NO_X$) and external noise reduction, based on experimental results and enclosing the MTM Technologies, will be delivered to the Technology Evaluator.

Major milestones planned for 2015:

- Completion Ground Full Scale Test;
- WTT Demo Large Scale 90 Pax;
- E-ECS verification of integration on A/C on ground;
- Completion of Flight Test Demonstration;
- E-ECS for Regional A/C Completion Demonstration;
- Completion of Flight Simulator Demonstration;
- WTT Demo Large Scale 130 Pax;

Major deliverables planned for 2015:

- Fuselage Ground Test Demonstration results;
- Wing Box Ground Test Demonstration results;
- Cockpit Ground Test Demonstration results;

- Test Set-Up & FCS-EMA Delivery for Aircraft Flight Demo;
- Test Set-Up & LGS-EMA Delivery for Aircraft Flight Demo;
- E-ECS rack available;
- Systems FTI kit available;
- Flight test Engineering Station available;
- ATR (MSN098) modified A/C;
- Wind Tunnel demonstrators for 130-seat and 90-seat green regional A/C performances as above outlined and relevant tests results;
- Ground demonstrators of morphing flap and of LC&A system architecture and relevant tests results;
- Final MTM Report based on Simulation Test execution;
- GRASM (TP90 pax and GTF 130 pax A/C of Design Loop 3 and with MTM Technologies).

Main events:

- Static and Fatigue Full Scale Ground Demonstrators;
- WTT Demo Large Scale 90 & 130 Pax;
- Flight Test on ATR MSN 098;
- Demonstration of the Green FMS by a Regional Flight Simulator;
- GRA Annual Review Meeting (ARM).

During 2016, in the framework of GRA ITD, the technical activities included in the GAM 2014-2016 and listed below will be completed.

- ✤ GRA1 Low Weight Configuration (LWC) domain activities will be totally dedicated to the completion of the Testing of the Full Scale Ground Demo :
 - ✓ Fuselage Ground Demonstrator: Completion of the Pressurization Cycles and Residual Strength at Ultimate Load. Introduction of damages. Execution of 9.000 Pressurization Cycles (first phase of the second life) and respective inspections. Residual Strength at Limit Load execution. Damages Repair performing. Completion of the second life cycles. Residual Strength at Ultimate Load execution.
 - ✓ Inner Wing Box Ground Demonstrator: Completion of Fatigue Tests. Execution of Static Test up to Limit Load and respective inspections. Execution of Failure Test.
 - ✓ Cockpit Ground Demonstrator: Completion of Fatigue Phase (30.000-60.000 flights) on second demonstrator. Damage introduction on demonstrator. Execution of damage tolerance test. Execution of Static Test up to Ultimate Load and respective inspections.

For all Ground Demonstrators and for the In-Flight fuselage panel demonstrator (from the FTB ATR 72 tested in 2015), Tests Results analyses and correlation will be performed. Relevant Test Reports will be issued.

- GRA2 Low Noise Configuration (LNC): domain activities will concern the completion of a few Wind Tunnel Demonstrations and the overall assessment of the LNC domain project results.
 - ✓ Analysis of results of the experimental demonstration of the transonic NLF wing design tailored to the GTF-engined 130-seat GRA and of relevant load control performances in high-speed steady conditions through aerodynamic WT tests (Mach ≈ 0.7 - 0.8) on 1:3 half-wing elastic model, (to be performed in October/November 2015) in the frame of project ETRIOLLA (under CfP JTI-CS-2012-01-GRA-02-019);
 - ✓ Support to the analysis of results of the experimental demonstration of the GTF 130-seat GRA high-lift performances and Stability and Control (S&C)data set through aerodynamic low-speed WT tests (Mach ≈ 0.2) on 1:7 complete A/C powered model, (to be performed in November 2015) in the frame of project ESICAPIA (under CfP JTI-CS-2012-02-GRA-05-007) within the NC domain;
 - ✓ Support to the analysis of results of the experimental assessment of the GTF 130seat GRA airframe noise impact and of HLD (High Lift Devices) low-noise solutions through aeroacoustic low-speed WT tests (Mach ≈ 0.2) on the same model above, tp be performed in December 2015) in the frame of project EASIER (under CfP JTI-CS-2013-02-GRA-05-008) within the NC domain;
 - ✓ Analysis of results of the experimental demonstration of MLG low-noise configuration tailored to TP 90-seat GRA through aeroacoustic low-speed WT tests (Mach ≈ 0.2) on full-scale model of the MLG installed architecture (gear, bay, part of fuselage lower surface), (to be performed in October/November 2015) in the frame of project ARTIC (under CfP JTI-CS-2013-01-GRA-02-021);
 - ✓ Experimental demonstration of the TP 90-seat GRA high-lift performances and S&C data set through aerodynamic low-speed WT tests (Mach ≈ 0.2) on 1:6.5 complete A/C powered model, (to be performed in March 2016) in the frame of project LOSITA (under CfP JTI-CS-2013-01-GRA-02-020), and relevant test results analysis;
 - ✓ Experimental assessment of the TP 90-seat GRA airframe noise impact and of HLD low-noise solutions through aeroacoustic low-speed WT tests (Mach ≈ 0.2) on the same model above, (to be performed in April 2016) in the frame of project WITTINESS (under CfP JTI-CS-2013-02-GRA-02-025), and relevant test results analysis;
 - ✓ Second part of the overall assessment of the outcomes of the LNC domain, addressing the results of the relevant technologies demonstrations and the main project achievements against targets, for the maturation of advanced aerodynamics, LC&A (Load Control and Alleviation) and airframe noise reduction technologies toward future green regional air transport.
- ✤ GRA3 All Electrical Aircraft (AEA): main activities in the year 2016 will concern the completion of the overall assessment of the outcomes of the AEA domain.

- GRA4 Mission and Trajectory Management (MTM): no activities are planned in year 2016.
- ✤ GRA5 New Configuration (NC): main activities in the year 2016 will concern the analysis and final reporting of the outcomes of the NC domain.

Main deliverables in year 2016

- Completion of Aerodynamic & Aeroacoustic investigation of LN A/C Configuration 90 pax (WTT6 & WTT7): Test results;
- Final assessment of Aerodynamic & Aeroacoustic WTT Large-Scaled A/C 130 Pax Model (WTT4 & WTT5);
- Completion of A/C Ground Tests (Fuselage, Cockpit and Wing Demo's)
- Final assessment of the outcomes of the LNC domain;
- Final assessment of LWC A/C Ground Tests;
- Final assessment of the outcomes of the NC domain;
- Final assessment of the outcomes of the AEA domain

Main events in year 2016:

- Completion of LWC Ground Tests;
- Completion of LNC WTT Tests;
- GRA Annual Review Meeting (ARM) in second half of 2016;

No technical activities are planned in year 2017.

3.3. GRC – Green Rotorcraft

The Green Rotorcraft ITD gathers and structures all activities concerning the integration of technologies and the demonstration on rotorcraft platforms, supported by activities performed within the Eco-Design ITD, the Sustainable and Green Engines ITD, the Systems for Green Operations ITD and the Technology Evaluator. It combines seven domains aiming at reducing the environmental footprint by reducing emissions and halving perceived noise for the next helicopter generation.

The main activities for the seven domains of the GRC ITD are:

GRC1 - Innovative rotor blades activities will be related to the design, manufacturing and testing of new blade devices including both active and passive systems, and the methodology and tools necessary to carry out parametric study for global rotor benefits. A flight test campaign is planned for the active Gurney flap rotor in 2016. In case additional funding can be made available a flight test campaign of an optimised passive rotor will be performed in early / mid 2016.

GRC2 - *Reduced drag of airframe and dynamic systems activities* will be related to the design of optimised shape, the manufacturing and testing of helicopter sub-parts such as the air inlet, rotor hub fairings and fuselage aft body for several rotorcraft configurations including the tilt-rotor. Passive shape optimisation approach and vortex generators will be complemented with active control systems. Flight test campaigns starting in late 2014 and 2015 for testing integrated technologies.

GRC3 - *Integration of innovative electrical systems activities* will be focused on new architectures for more electrical helicopters including new technologies such as electric tail rotor, brushless starter generator, electro-mechanical actuators, electric taxiing, electric regenerative rotor brake and the management of energy recovery. Performance assessment of the different electrical architectures in a representative environment performed in 2014 and 2015 using the Copper Bird Test Rig.

GRC4 - *Installation of a High compression engine on a light helicopter* will consist in the development of a specific high compression engine power pack demonstrator to be installed on a modified EC-120 helicopter. Important milestones test are expected in 2014 with ground tests of the High compression engine powered helicopter. A flight test campaign will conclude the work starting in late 2014.

GRC5 - *Environment-friendly flight paths activities* will focus on the optimisation of the helicopter flight path relying both on new procedures in take-off and landing phase (IFR based) and new flight envelope definition to reduce noise (steep approach) and pollutant emissions. An intensive work with SESAR (Single European Sky Air Traffic Management Research), EASA (European Aviation Safety Agency) and ICAO (International Civil Aviation Organization) is planned to introduce new solutions operational by 2020. Flight tests are planned in 2015.

GRC6 - EcoDesign Rotorcraft Demonstrators activities will be related to manufacturing and testing helicopter sub-assemblies such as a double-curved fairing, a tail unit section, an intermediate gear box, a tail gear box, including the relevant input shaft which will feature REACh compliant corrosion protection. Implementation of new eco-friendly materials and

CS-GB-2015-09-24 Doc8 Amendment nr. 1 WP 2015-2017

PART A – Page 24 of 295

processes (thermoplastic composites and relevant forming and joining processes,, metallic alloys with "green" surface protection) based on results from the EcoDesign ITD and earlier projects.

GRC7 - Technology Evaluator for Rotorcraft activities are related to the packaging of results obtained for the different rotorcraft subsystems and the delivery of consistent behavioural models representing the future helicopter fleet for the Technology Evaluator to assess their environmental impact as compared to the fleet operated in 2000. Six behavioural models will be delivered from 2013 to 2015.

Year 2015

Overview

Forecast and remaining activities planned from 2015 onwards for the seven domains are: *Innovative rotor blades* activities will be related to the design, manufacturing and testing of new blade devices including both active and passive systems, and the methodology and tools necessary to carry out parametric study for global rotor benefits. The integration of the active gurney flap system in the rotor blade will be finished in 2015. The active twist concept will be further developed, which means in detail the manufacturing of the specimen and the bench testing in 2014/2015 and the final test report in 2015. The passive blade design will be finished by the CDR in 2015, followed by manufacturing and whirl tower testing starting in late 2015 / early 2016. This means demonstration on a whirl tower will be performed in 2015 for active Gurney flap and in 2016 with shape optimised blades. The whirl tower testing of the AGF rotor will be followed by a flight test campaign in 2016. Depending on the availability of additional funding a flight test campaign would conclude the work performed for the optimised passive blade.

Reduced drag of airframe and dynamic systems activities will be related to the design of optimised shape, the manufacturing and testing of helicopter sub-parts such as the air inlet, the rotor hub cap and fuselage aft body for several rotorcraft configurations including the tilt-rotor. Passive shape optimisation approach and vortex generators will be complemented with active control systems such as pulsed jets and continuous blowing. Wind tunnel campaigns will validate performance predictions all along the programme. Flight test campaigns will be completed in 2015 for testing integrated technologies.

Integration of innovative electrical systems activities will be focused on new architectures for more electrical helicopters including new technologies such as electric tail rotor, brushless starter generator, electro-mechanical actuators, electric taxiing, electric regenerative rotor brake and the management of energy recovery. Performance assessment of the different electrical architectures will keep being tested in a representative environment in 2015 using the Copper Bird Test Rig along with various equipment tests to be performed on specific test benches from 2014 onwards. The electric tail rotor technology will be tested on a AW inhouse test rig.

The demonstration of integration *of a high compression Engine* on a Light Helicopter will be completed with flight demonstrations in early 2015. The assessment of the test campaign results will conclude the work in GRC4.

Environment-friendly flight paths activities will be related to the optimisation of the helicopter flight path relying both on new procedures in take-off and landing phase (IFR based) and new flight envelope definition to reduce noise (steep approach) and pollutant emissions. Along with the implementation of new devices in the flight management systems, an intensive work with SESAR (Single European Sky Air Traffic Management Research), EASA (European Aviation Safety Agency) and ICAO (International Civil Aviation Organization) is planned to make those new solutions operational by 2020. Flight tests are planned in 2015 to assess the benefits of new procedures in an operational environment.

EcoDesign Rotorcraft Demonstrators activities will be related to manufacturing and testing helicopter sub-assemblies such as a tail unit section, an intermediate gear box, a main helicopter mast and a tail gear box. New eco-friendly materials and processes (thermoplastic composites, metallic alloys with "green" surface protection) based on results from the EcoDesign ITD and earlier projects will be implemented on these demonstrators and evaluated. Overall assessment of benefits for the whole life cycle will continue in 2015.

Technology Evaluator for Rotorcraft activities are related to the packaging of results obtained for the different rotorcraft subsystems and the delivery of consistent behavioural models representing the future helicopter fleet for the Technology Evaluator to assess their environmental impact as compared to the fleet operated in 2000. The delivery of the six behavioural models will be completed in2015 including updates of those already delivered. **Major milestones planned for 2015:**

- Flight test on the AW light helicopter featuring the new beanie accomplished.
- Flight test about on the AH light helicopter featuring the new rotor head accomplished
- Wind-tunnel test of the optimised GRC2 common platform
- ETB Test
- HEMAS system and its adaptation kit delivery to Copper Bird
- T/R eco-IFR procedures validated by PITL simulations in laboratory environment (with ATC).
- Realisation of in-flight demonstrations
- Completion of HCE flight test campaign
- Final flight test demonstration of Low-Noise VFR Approach Guidance on EC145
- Flight test with EC135-ACT/FHS
- Delivery of Final PhoeniX platform to the TE

Major deliverables planned for 2015:

- Summary on the flight test results for the AW light helicopter featuring the new beanie.
- Synthesis report on WT measurements on a AW Heavy helicopter fuselage
- Summary on the flight test results for the AH light helicopter featuring the new rotor head and fuselage fairings.
- Summary on the flight test results for the AH light H/C with the new air intake.
- Synthesis of the benefits and related penalties for the technology demonstrations of GRC2 (issue 2)

- Test report on wind tunnel experimental campaign of oscillating AGF airfoil in dynamic stall conditions
- Tooling ready for manufacturing
- Analysis 3D model rotor wind tunnel test
- Assessment of GRC1 Technology Benefits (all GRC1 partners) 2015
- Whirl Tower Test Report
- Synthesis report on the design and project study of tiltrotor fuselage in support of weight and performance.
- Synthesis report on the design of the air-Intake and exhaust of a tilt-rotor
- Synthesis Report of the Design Studies for an Optimised Green Tiltrotor
- Final report
- GRC3.4.6 final report
- HEMAS Final Report
- Final test plan for HEMASM21
- Final demonstration report
- HCE flight test report
- TRAVEL D5.3: Final report
- Synthesis report of flight demonstration at Toulouse-Blagnac
- Synthesis report of flight demonstration at Seo de Urgel
- Eco-Flight Planner Final Demonstration report. (AWS)
- Flight Test Report on VFR Approach Guidance for EC145 (ECD)
- Phoenix Black Box V6.1 for TE TEH U1
- Phoenix Black Box V7.1 for TE TEL U2
- Light Twin Engine Helicopter Models EUROPA, TM Engine and HELENA V7.1
- Heavy Twin Engine Helicopter Models EUROPA, TM Engine and HELENA V6.1

Main events:

• M23 - Final TE Assessment results using final updated PhoeniX simulation.

Year 2016

Overview

2016 is the final year for GRC. All technical work is required to be completed by mid-2016 leaving the second half of the year for documentation, dissemination, financial run down of the project and the Final Review.

No activities shall be carried over into 2017.

GRC1:

The focus is on the conclusion of the AGF flight test campaign and the associated final documentation.

Furthermore the whirl tower test with the optimised passive blade will be performed and documented.

In case additional funding is made available to the consortium a flight test campaign will be performed and hence lift the final TRL achieved for this activity to TRL6.

GRC2:

GRC2 activities will focus on the reduction of the helicopter and tilt-rotor overall drag by non-degrading its lift and handling quality, and by decreasing engine installation losses. Drag reduction of the tilt-rotor fuselage and lift over drag increase of its wing and empennages will be investigated and tested in wind tunnel and/or flight. Moreover, efficiency improvement (i.e. decrease pressure losses and distortions), noise emission reduction of engine intake, efficiency improvement (i.e. pressure recovery), increase of secondary mass flow and of engine exhaust will be addressed numerically in wind tunnel and/or in flight.

GRC3:

The electric tail rotor drive project will be concluded with ground test in an relevant environment and subsequently documented.

As many prototypes as possible of the various innovative electrical systems (electrical brake, power converters, HEMAS, energy storage) will be integrated and tested in the Copper bird (activities to be confirmed within the EcoDesign ITD for 2016).

GRC4:

All activities will have been concluded in 2015, no further activities are planned for 2016.

GRC5

The activities in the frame of the IFR and VFR ECO flight procedures and real time guidance area will be continued and concluded.

GRC6:

The tail cone parts manufactured in the frame of GRC6 will be tested and the data for the life cycle assessment will be gathered including the relevant recycling activities.

GRC7:

The main work within GRC7 has already been concluded. TE will be assisted in 2016 to prepare the final reporting.

Major milestones planned for 2016:

- Final Review
- Conclusion of the AGF test campaign
- Performance of whirl tower test with the optimised passive blade set
- Conclusion of the Copper Bird tests
- Completion of the ECO flight procedures
- Final testing of structural TP tail cone parts

No technical activities are planned in year 2017.

3.4. SAGE – Sustainable and Green Engines

2014 will be a key year for SAGE ITD. Most of the remaining design activities will be completed transforming the last concepts into frozen definitions. New engine tests will be launched and the ones started in 2013 will be finalized. These efforts will raise the Technology Readiness Level (TRL) of sub-systems towards the overall whole engine system reaching TRL level 6. During this period another ramp-up in the spend will happen due to the costly detailed design activities, the manufacturing and the ground and flight tests of the demonstrators. This is reflected in the budgets for this period which demonstrates the high levels of budgets planned in 2014. In 2013, the Turboshaft engine demonstrator has been delivered and during 2014 - 2016, 4 more engine demonstrators will be delivered representing new technologies such as Open Rotor, Large 3 Shaft Turbofan, Geared Turbofan and Lean Burn.

Work plan for year 2015

Overview

2015 will be another key year for delivering engine demonstrators for the success of SAGE ITD. Additionally, SAGE 3 and SAGE 5 will be finalising their analysis of demonstrators performed during 2014. For SAGE 2, 4 and 6 there will be their first engine runs. These efforts will raise the Technology Readiness Level of sub-systems towards the overall whole engine system reaching TRL level 6. During this period the spend level will remain high during this intense period of demonstrator testing. This is reflected in the budgets for this period which demonstrates the high levels of budgets planned in 2015. In 2014, the large 3-shaft engine demonstrator, SAGE 3, will have been delivered with 3 more engine demonstrators being delivered in 2015 representing TRL increases in Open Rotor, Geared Turbofan and Lean Burn.

SAGE 1 will continue to focus on 4 themes: Open Rotor (OR) Design Fast CFD; Component Integrity; Forced Response and Noise. These activities will cover developing the code to provide a fast capability to analyse and understand the steady and unsteady aerodynamics of installed open rotors, also leading to an enhanced understanding of the resultant aerodynamics, the project will develop the capability for impact engineering with composite materials for open rotor designs feature variable blade pitch angles in conjunction with an overhung rotor and the continuation of Aero and Noise Methodology Development.

SAGE 2 - The Geared Open Rotor Demonstrator project objectives are to demonstrate technologies that contribute to assess open rotor architecture feasibility and environmental benefits, to adapt an existing gas generator and a rig for technology validation and integration demonstration, to develop enabling manufacturing technologies and materials where these are necessary to deliver the engine technologies for demonstration, to deliver and install a demonstrator at the ground test facility in Q4 2015 and, on the basis of prediction and test *CS-GB-2015-09-24 Doc8 Amendment nr. 1 WP 2015-2017* PART A – Page 29 of 295

data obtained from the engine, to assess the improvements in gaseous and noise emissions that may result from a production open rotor propulsion system. After the Critical Design Review in 2014, 2015 will be the year of the receipt of the parts, the assembly and instrumentation and the delivery of the SAGE2 demonstrator to the ground test facility.

SAGE 3 - The Large 3 Shaft Engine project will have been delivered in 2014 demonstrating technologies applicable to large 3-shaft turbofan engines in the 60-95,000 lb thrust class, as concerns low pressure system. The project aim will have delivered the TRL6 for these sub-systems through appropriate testing delivering engine conditions representative of potential future engine applications. Demonstration by rig testing will continue for the Low Pressure Turbine development.

SAGE 4 - The purpose of the advanced Geared Turbofan (GTF) Engine Demonstrator as an important part of SAGE platform is to further improve engine technologies in support of the everlasting reduction of fuel burn / CO_2 by addressing efficiency and weight and to continue efforts to further decrease already low noise emission levels as well as to enhance reliability and cost. After completing engine assembly and test preparation main focus in 2015 will be on full-scale engine demonstration of the Geared Turbofan in order to validate the selected technologies. After testing, the demonstrator engine will be taken off the test stand, disassembled and inspections will take place on module and component levels, followed by test analysis and reporting including the results of assessments of inserted technologies.

SAGE 5 - The Turboshaft engine Demonstrator shall provide with the necessary technologies for the development of a new engine family equipping helicopter classes with a take-off weight from 3 tons (single-engine) to 6 tons (twin-engine), delivering TRL6 for the subsystems studied and design in SAGE 5 through appropriate testing, delivering engine conditions representative of potential future engine applications. The technologies to be demonstrated will deliver improved specific fuel consumptions, noise and emissions in-line with the goals of the Clean Sky programme. The main activity in 2015 for SAGE 5 will be the finalisation of the analysis of demonstrator test performed during 2014.

SAGE 6 - The Lean Burn Project, started in 2011, consists of two major work streams. The first will define sub-system designs and associated verification strategies for concepts identified as most suitable for introduction into future gas turbine products. The second will focus on design and make activity to create a set of functionally representative experimental subsystems that can be integrated into a demonstration platform. After a rig testing phase planned mainly during 2013-2014, an engine test campaign is foreseen in 2015-2016, which includes not only ground tests, but also flight tests supported by CSJU.

Major milestones planned for 2015:

SAGE1

- Open Rotor Component Integrity (Composite damage model available);
- Open Rotor Forced Response (Technical Report);
- Open Rotor Component Integrity;

• Open Rotor Forced Response;

SAGE2

- Start of the assembly of the demonstrator;
- Installation of the GTD on the ground test facility;

SAGE3

- Composite Fan System Pass to Test of the ALPS CFS2 composite fan system (including composite fan case) demonstrator.
- Low Pressure Turbine Demonstrator Pass to Test. Pass to Test of ALPS LPT1 build for ground demonstration of low pressure turbine technologies

SAGE4

- GTF Demonstrator on test stand. *Final test preparation at test cell to allow full-scale GTF engine demonstration;*
- GTF Demonstrators DR6. Verifying demonstrator test results with objectives;

SAGE5

• Finalisation of results analysis of demonstrators performed during 2014;

SAGE6

• First Engine Run.

Major deliverables planned for 2015:

SAGE1

- Open Rotor Design Fast CFD Solver (Update Report);
- Open Rotor Component Integrity (Update Report);
- Open Rotor Forced Response (Update Report);
- Noise (Update Report);

SAGE2

- Mounts test report;
- Demonstrator ready for test;

SAGE3

- Final Parts to Stores for Composite Fancase demonstration. Delivery of final parts for build of the ALPS CFS2 engine
- Final Parts to Stores for Low Pressure Turbine demonstration. Delivery of final parts for build of the ALPS LPT1 engine

SAGE4

• GTF demonstrator ground test report. *Delivery of post-test reports;*

SAGE5

• Finalisation of results analysis of demonstrators performed during 2014;

SAGE6

• Engine ready to test.

Year 2016 Overview

2016 will be the completion year for all activities of the SAGE programme. The last engine demonstrators will be delivered and tested either on the ground or in flight leading to TRL increases for the Open Rotor, Geared Turbofan and Lean Burn.

SAGE 1 has rediced its focus to 2 themes: Open Rotor (OR) Design by Fast CFD (Computational Fluid Dynamics) and simulation of Forced Response. These activities will cover the finalisation of the report for generation and evaluation of new open rotor designs and the development of new guidelines for installed open rotors. The final report will provide enhanced understanding / new design rules for Forced response.

SAGE 2 – After the reception of the parts, the assembly and the instrumentation of the SAGE2 demonstrator in 2015, the year 2016 will be the year for the Ground Test Demonstration of the Geared Open Rotor Demonstrator. The objectives are to assess open rotor architecture feasibility through validating the developed technologies and materials and the integration of such breakthrough architecture. After the Ground Test, on the basis of prediction and test data obtained from the engine, the assessment will be conducted of the improvements of gaseous and noise emissions that may result from an open rotor propulsion system and thus confirm the environmental benefits.

SAGE 3 – The Large 3-shaft Turbofan engine project will complete all SAGE3 test activities towards the end of 2015 and activities in 2016 will be limited to supporting Call for Proposal Partners in the final stages of their projects and completing project close out reviews and reports.

SAGE 4 Geared Turbofan - After a successful test campaign of the Geared Turbofan (GTF) Engine Demonstrator SAGE4 as an essential element of SAGE platform in which numerous state of the art engine technologies have maturated to TRL5/6, the activities in 2016 are focussed to complete the specific technology developments, especially rig testing of High Speed Low Pressure Turbine technologies not dependent on engine environment and the Integral Drive System validation on the GeT FuTuRe test rig. This also includes finalisation of remaining related CfP topics.

SAGE 5 - Finalisation of results analysis of demonstrators performed during 2015 if not completed end 2015.

SAGE 6 – The Lean Burn engine demonstrator ALECSys (Advanced Low Emissions Combustion System) will continue ground testing beginning 2016 in one of the Rolls-Royce Civil Large test beds. Especially water ingestion and some of the more complex operability experiments are planned in a second test block during Q1. Based on the results from these tests potential software modifications will be provisioned and validated through an extended pass-off test on ground before the 2nd ALECSys engine will be mounted onto the wing of the Rolls-Royce flying test bed B747 by mid-2016. Flight testing will take place in Tucson USA for validation of the system across the full flight envelope. Further ground testing will be accomplished in parallel at the outdoor noise test bed in Stennis by Q3 2016. Icing tests at Manitoba/Canada during the seasonal icing slot are planned in Q4 to complete the route to TRL6.

Major milestones planned for 2016:

SAGE1

• Open Rotor Forced Response (CFD and Technical Report);

SAGE2

• Start of the Ground Test

SAGE3

• Final Review

SAGE4

- Final validation of Impulse Mistuning
- Finalization of IDS validation on the GeT FuTuRe Rig and post-test analyses

SAGE5

/

SAGE6

- Flight Test Readiness Review
- Flight testing on the B747 Flying Test bed
- Outdoor noise test
- Icing tests
- Capability Readiness Review to claim TRL6

Major deliverables planned for 2016:

SAGE1

- Open Rotor Design Fast CFD Solver (Final Report);
- Open Rotor Forced Response (Final Report);

SAGE2

• Ground Test report

SAGE3

• Final engine demonstration test reports

SAGE4

- Completion of Impulse mistuning rig testing and analytical assessment for final validation (report)
- IDS test report

SAGE5

/

SAGE6

- Test report of the 2nd block of functional testing on ground with the 1st ALECSYS engine
- Delivery of an advanced fuel control system
- Flight Test Readiness Review report
- 2nd ALECSYS engine ready to test
- Outdoor noise test report
- Capability Readiness Review report

No technical activities are planned in year 2017.

3.5. SGO – Systems for Green Operations

The "Systems for Green Operations" ITD is focused on the development and demonstration of innovative technologies for *Management of Aircraft Energy*, dealing with electrical systems for fixed and rotary wing aircraft, and *Management of Trajectory and Mission*, addressing the optimisation of all flight phases from an environmental point of view.

Year 2015

Overview

In early 2015 the large scale integration test of electrical systems will be completed on Airbus test bench. In addition to the completion of electrical system testing, in 2015 a thermal test rig will host thermal management hardware i.e. the VCS hardware and the thermal load management function.

Other major milestones will be reached in 2015:

- An innovative Ice detection system will reach TRL5 in 2015 and the flight test hardware will be delivered for flight test aircraft integration. The test campaign itself will take place in 2016.
- The same test campaign as for ice detection will include the wing ice protection systems which will reach the TRL5 gate early 2015, hardware for the flight tests being delivered end 2015.
- The maturity demonstration of the electrical environmental control system will be completed beginning of 2015. The e-ECS flight tests (reduced pack size of 50kW) will be performed in 2016.
- The electrical ECS demonstrator for the Regional Aircraft application will be developed throughout 2014 reaching TRL4 end of 2014. The flight test for this system is planned mid of 2015.
- Mid 2015, SGO will deliver the HEMAS hardware for the helicopter architecture, to be tested in cooperation with the GRC ITD on the COPPER Bird in the second half of 2015.
- In the field of FMS Optimised trajectories, the cruise function providing optimised steps in cruise, will achieve TRL5, with tests in simulated environment. In parallel, function targeting the take-off and final approach phase will be assessed with the involvement of an airline. Finally, the 3 functions will be integrated in an FMS prototype to confirm industrial feasibility with final tests preparation in 2015 and finalization of the TRL6 activities in 2016.
- The Flight Management and guidance function will be finalised in 2015, with flight tests on board a Cessna Citation aircraft.
- The final tests of integrated new weather radar algorithms and trajectory optimisation functions on GRA regional aircraft simulator will be completed in 2015, providing technical results to achieve TRL5.
- Technologies for electrical taxi via an on-board wheel actuator system will tested in a full scale dynamometer bench early 2015

Main results – validated during TRL gates - and expected gains will be passed to vehicle ITDs for further tests and/or integration in Concept Aircraft models, to be transferred to the Technology Evaluator for consolidation and full assessment of environmental gains obtained by Clean Sky research.

In the field of mission optimisation functions, further coordination with SESAR will be pursued, in order to ensure consistency of the Clean Sky functions with the future evolutions of the Air Traffic Management system.

Major milestones planned for 2015:

- TRL5 E-ECS for Regional A/C
- TRL4 ECS mid-size pack (large aircraft)
- TRL5 50KW Power electronics for E- ECS (large aircraft)
- TRL4 Helicopter electro-mechanical actuation system HEMAS
- TRL5 WIPS System Electromechanical Deicing System
- TRL5 Vapour Cycle System
- TRL5 Primary in Flight Ice Detection System
- TRL5 On-board Optimisation (Q-AI)
- TRL5 Multi step Cruise function

Major deliverables planned for 2015:

- PFIDS Delivery for flight tests
- Vapour cycle system for thermal bench tests
- Scoop intake, process air channel and RAM channel incl. protection systems to large aircraft
- Mid-Size pack, pack controller, power electronics and associated cooling system to large aircraft
- ECS Release of Equipment for Flight Test Demonstrator in GRA
- Report on HEMAS final tests results
- Methods and Tools : Test and Verification final report
- Flight Test results for Time and Energy Management function (MPG-TEMO: Final report cycle 2)
- Final Test results of A-WxR and Q-AI ground test in Regional simulator
- Multi step cruise function FMS implementation report
- Smart Operation on ground System Ground test report

Activities in 2016

In the frame of MAE the main focus will be the maturation and validation and of technologies and sub-architectures up to TRL 6. This encompasses the need to show that the technologies developed work in the relevant environmental conditions (altitude, temperature, vibration and pressure). The SGO has the ambition to demonstrate:

- Proven large-scale ground-based architectural integration of electrical generation, distribution and loads, together with their management
- Proven large-scale ground-based architectural integration of thermal management technologies. Where maturity is shown, these will be integrated with the electrical equipment systems
- Flight proven electrical equipment systems, including environmental conditioning, and ice detection
- Flight proven technologies, architectures and concepts for distribution and recycling of electrical energy through power electronics
- Flight proven technologies and sub-systems for thermal exchange and management, including liquid loops and large heat exchangers

In particular, the flight test campaign of an innovative Ice detection system will take place in 2016. The current plan is to test the technology on a A320 MSN1. However, the ambition is to have the technology ready for flight test in case another test AC is made available, possibly already in 2015.

The maturity demonstration of the electrical environmental control system will be completed through the e-ECS flight tests on the Airbus A320 MSN1 (reduced pack size of 50kW) in the first semester of 2016. In this respect, it is worth noticing that the decision to develop a reduced pack size (50KW EECS pack instead of 70KW) allowed solving integration issues and secured adherence to the demonstration schedule. While the flight test will allow evaluating the system behaviour in representative A/C environment (taking into account external conditions, different flight phases and altitudes, scoop operation and the agreed envelope limitation), the performance aspects on the full 70KW pack will be covered in the frame of tests in altitude chamber at Liebherr facility. The development time sequence is to deliver the pack in Q1 2016 and start the flight test campaign in Q2 2016.

In 2015 relevant milestones are to be reached on the Robust Channel (including the PMG) and the Power Electronic Modules (PEM). These activities will pave the way to the finalization of (EPDC) ground test campaign G3 on PROVEN

In the field of FMS Optimised trajectories, the departure and cruise functions (Multi Crieria Departure and Multi Step Cruise) will achieve TRL6, with final tests of the FMS on a representative bench. In parallel, the function targeting the final approach phase will be assessed for TRL5, taking into account results from associated SESAR projects.

In the field of Smart Operations on Ground, technologies for electrical taxi via an on-board wheel actuator system will reach their final stage of maturity.

In the field of mission optimization functions, final coordination with SESAR will be pursued, in order to ensure consistency of the Clean Sky functions with the future evolutions of the Air Traffic Management system.

As transversal activity, a closer collaboration will be sought with the SESAR JU with a view to identify possible synergies and exchange of best practices: a number of technical Working Groups will be scheduled over the year which should lead to a more coordinated action on

research filed of common interest such as e.g. trajectory optimization, environmental impact, interface between aircraft and ground operations.

Major milestones planned for 2016:

- TRL6 Primary in Flight Ice Detection System
- TRL5 Integrated Power Electronic Module for EPDC
- TRL5 On-board Optimisation (Q-AI)
- TRL6 Multi step Cruise function
- TRL6 for Multi Criteria Departure function

Major deliverables planned for 2016:

- E-ECS pack, pack controller, power electronics and associated cooling system to large aircraft
- E-ECS Final assessment report
- Report on HEMAS tests results
- Thermal management function as rapid prototype hardware for integration into test rig Pre-TRL4
- Ground test report for G3
- Virtual test results for G3
- Mission Large Demonstration report
- Validated Flight Test results for F.0/F1
- Final test results for FMS functions on Multi step cruise and multi-criteria Departure
- Smart Operation on ground System Ground final report

No technical activities are planned in year 2017.

3.6. ECO – Eco Design

Eco-Design ITD is organized in the two major areas of EDA (Eco-Design for Airframe) and EDS [Eco-Design for Systems (small aircraft)].

The **EDA** part of the Eco-Design ITD is meant to tackle the environmental issues by focusing on the following challenges:

1. To identify and maturate environmentally sound ("green") materials and processes for a/c production.

2. To identify and maturate environmentally sound ("green") materials and processes for a/c maintenance and use processes.

3. To improve the field of end-of-life a/c operations after several decades of operation, including reuse, recyclability and disposal ("elimination") issues.

4. To provide means for an eco-design process in order to minimize the overall environmental impact of a/c production, use/maintenance and disposal.

Year 2015

Overview

In 2015, the work to be performed in the frame of **EDA** will continue on the following Work Packages:

- WP A.3 Application Studies,
- WP A.6 Lifecycle Ground Demonstration.

In WP A.3, WP A.3.1.1 (Evaluation Tools), A.3.1.3 (Final Eco-Statement) will be active and the final synthesis will be produced.

- In WP A.3.1.1 the activity will focus on the finalisation of the database for the new technologies by using results from the ground demonstrations.
- In WP A.3.1.3, the work in 2015 will be devoted to the finalisation of eco-statement of new technologies.

Ground demonstration activities will be carried out and finalised for the equipment (A.6.2) as well as for the equipped airframe demonstrators (A.6.1).

The EDA part will be finalised by the end of 2015 to produce conclusion on new technologies (feasibility, interest and final TRL). Data will be provided to the TE for aircraft/mission level final assessment.

The work to be performed in 2015 in the frame of EDS part of the Eco-Design ITD will consist in pursuing and finalising the characterization of the business jet sub-systems architectures (WP S.2).

The work within WP S.2 will continue throughout 2015 essentially at the level of the bizjet architecture trade-off (S.2.6) supported by modelling activities (S.2.5) and ground tests

results. In fact, in 2015, the ground electrical tests (WP S.3) and thermal tests (WP S.4) activities will be also finalised including results analysis and validation.

Major milestones planned for 2015:

- Final results of demonstrations to TRL 6 Equipped airframe
- Final results of demonstrations to TRL 6 Equipment
- General synthesis of WP S.2
- General synthesis of WP S.3
- General synthesis of WP S.4

Major deliverables planned for 2015:

- Dissemination & Communication Plan (update)
- Eco-Statement Final Report
- Equipped Airframe demonstration: Synthesis Report
- Airframe demonstrators: final results
- Equipment demonstrators Synthesis Report
- Application studies Final Synthesis Report
- Thermal bench conclusions and recommendations
- Final Review
- General synthesis of WP S.4
- General synthesis of WP S.2
- General synthesis of WP S.3

The closing phase and final review of Eco Design ITD will take place in the first quarter of 2016.

No activity is planned for 2017.

3.7. TE – Technology Evaluator

The TE will perform in 2015 a global environmental Clean Sky Assessment, based on its set of dedicated tools, in order to monitor the environmental progress brought by ITDs' technology outputs, and in order to ensure a consistent technical assessment approach with respect to the environmental objectives. This 2015 Assessment will consider all segments of commercial aviation, ranging from large and regional aircraft to helicopters and business jets. This environmental impact assessment will be done, as in the previous TE assessments, at three complementary levels:

- Mission level, considering one single aircraft flying a set of typical missions. For fixed-wing aircraft, missions are defined in terms of a set of representative ranges. In case of helicopters, typical missions will be specifically defined;
- Airport (operations) level, for instance around an airport, considering all departing and arriving flights on a single (representative) day
- Global air transport system level, considering the global aircraft and rotorcraft fleet.

The TE completed its third assessments end 2014. During the period 2015-2016, the TE will continue its Clean Sky technology evaluation task based on environmental metrics, in order to reach the contractual CS final assessment in 2016.

These global environmental assessments reflect the global status of the Clean Sky programme with respect to its environmental objectives. From the 2014 assessment, contrary to the previous ones which were performed on a yearly basis, they are now aligned with ITDs models updates planning.

These updates of the ITD a/c models result from the integration in these models of new and higher TRL level technologies. Also, from one assessment to another, more complex scenario will be considered (more airports, taking into account SESAR, updating forecasts). They will also aim at improving the TE processes and tools in order to create a user friendly toolset.

Yet, beside these global assessments, the TE will go on performing every year partial assessments and trade-off studies upon request of such or such ITDs.

All these global or partial assessments aim to help secure the final TE Assessment which is planned for the end of 2016, after the completion of the various ITDs' work programmes and demonstrations.

Global assessments planning

The TE completed its first, second and third assessments in 2012, 2013 and 2014 respectively. A further assessment is underway for mid-2015. During the period 2015-2016, the TE will continue its Clean Sky technology evaluation task based on environmental metrics, in order to reach the contractual CS final assessment in 2016.

All these global or partial assessments aim to help secure the final TE Assessment which is planned for the end of 2016.

Detailed Scope of Work of Technology Evaluator

This work plan is based on results reached by the first, second and third global assessments, and is organized on the following basis:

- In 2015, another global TE assessment will be achieved, in June 2015
- Beginning 2016, partial assessment results will be produced, then the final assessment will be produced at the end of the year..

This incremental way of working reduces the risk of both content and delay for the final 2016 assessment. It also allows the TE to benefit from the achievements of the partial assessments of the year before to improve the results of the year after.

Each year, the main outputs are:

- The issue of the global assessment report, in case such an assessment has been planned for the year (in June 2015 and final in 2016);

- The issue of the results of partial assessments of the year.

These outputs are strongly dependent on the inputs expected from the ITDs. These inputs are the updated ITDs a/c models and LCA data to be used in the TE global or partial assessments of the year. To avoid any delay in the issue of the assessment report by the TE, they must be received early enough before the issue by the TE of the global or partial assessment results (6 or 3 month, respectively).

In addition to these TE global or partial assessments, trade-off studies can be performed for the ITDs, on the basis of a compromise between their needs, and the available TE budget dedicated to this activity, knowing that the assessment task is a priority.

It is anticipated that these trade-off requests should increase with the time, when on the one hand, the TE system will be more complete, and on the other hand when the ITDs demonstrators will have reached a higher TRL level.

To support both assessments and trade-off studies, the TE system will be upgraded every year, following the same incremental procedure, on the basis of user's feedback, in order to get it both more powerful and easy to use.

Year 2015 Overview

Objective

To perform the 2015 global assessment which will include improved ITDs a/c models, updated airport, ATS scenario, and LCA scenario; trade-off studies and an updated TE system.

This objective is detailed by WP in the following:

WP1: Planning

• 2015 planning updates of the global and partial TE assessments as well as trade-off studies until 2016, taking into account the major ITDs demonstration and TRL achievements

WP2: Models

- 2015 PANEM update (bizjet/mainliners): integration of new or updated functionalities as required
- 2015 GRASM update: integration of new or updated functionalities as required
- 2015 Phoenix update or release of: SEL/TEM/DEL/TEH models.

WP3: TE system

• Update TE computer system: TE-IS and 3 platforms simulation framework

WP4: TE assessments

• TE global assessment in June 2015, including PANEM, GRASM and PHOENIX models updates

- Mission level: Mission assessments defined begin 2015 including development/updates of ITD models
- Airport level: Airport assessments according to specification defined end of 2014 including updates of and new airports and updated ITD models
- ATS level: ATS assessments according to specification defined end of 2014 including updates of forecasts / traffic scenarios and updated ITD models
- LCA: Perform LCA analysis for production phase for CleanSky reference and concept aircraft/rotorcraft

Major milestone planned for 2015

• End June 2015 : TE assessment report

Major deliverables planned for 2015

- Mid Feb 2015: 2014 Annual report
- End June 2015 : TE assessment report

Year 2016 Overview

Objective:

To perform the 2016 assessments which will include: improved ITDs a/c models, updated airport, ATS scenario, and LCA scenario; trade-off studies and an updated TE system. This objective is detailed by WP in the following:

WP1: Planning

2016 planning updates of the global and partial TE assessments as well as trade-off studies, taking into account the major ITDs demonstration and TRL achievements.

WP2: Models

2016 Phoenix update or release of: TLR -SELU2-TELU2-TEH (with MEMs), DEL

WP3: TE system

Integration of final assessment results at 3 levels into the TEIS

WP4: TE assessments

TE partial then final global assessment according to the availabilities of the PANEM, GRASM and PHOENIX models updates.

- Mission level: Mission assessments defined begin 2016 including development/updates of ITD models.
- Airport level: Airport assessments according to specification defined end 2015 including updates of and new airports and updated ITD models.
- ATS level: ATS assessments according to specification defined end 2015 including updates of forecasts / traffic scenarios and updated ITD models
- LCA: Perform demonstration of LCA environmental improvement by comparing LCA for CleanSky reference and conceptual aircraft/rotorcraft.

Major milestones planned for 2016:

- 2016 assessment Synthesis report V1 March 2016
- 2016 assessment Synthesis report V2 July 2016

• 2016 assessment Synthesis report final October 2016

Major deliverables planned for 2016:

- Mid-March 2016: 2015 annual report
- 2016 assessment Synthesis report final October 2016

4. PARTNERS ACTIVITIES IN 2015-2017

As described in several chapters above, most ITDs have active projects performed by Partners selected via the Calls for Proposals, last ones being launched in 2013. The active GAPs (Grant agreement for Partners) at end of 2014 are just less than 300. Of this number, at least 90 are in completion of technical activities by early 2015. Therefore, about 200 are finishing in 2015-2016.

The GAPs still running in 2016 and specifically linked to completion of demonstration activities are split in the different ITDs as follows:

- EcoDesign: only partners participation where applicable to the final review taking place in Q1-16
- GRA: 6 GAPs active, as linked to the wind tunnel testing planned in Q4-15 or Q1-16, as described in the GRA chapter.
- GRC: only 3 GAPs active in 2016, for supporting and closing activities in the reporting phase.
- SAGE: 23 GAPs still active in 2016, across all SAGE projects (except SAGE 5) for the completion of technology maturation studies and demonstration, in some case not directly linked to the large scale demonstrators, but within the work plan of the SAGE leaders and associates.
- SFWA: at least 20 GAPs will remain active in 2016, some of them associated with the finalization of the demonstrators planned in this ITD and critical for the completion and integration of the related technologies or components to be tested. Specific attention will be given to these projects.
- SGO: more than 20 GAPs will be running in 2016; this is mainly due to the late start of activities (launch of topics in last calls). Also for SGO GAPs, a specific monitoring is planned already in 2015, to make sure they will be performed and completed as necessary within the timeframe of 2016. (Targeting Q3-16 for closure).

It is not considered at this stage to have any GAP continuation in 2017. Very extraordinary cases, if linked to the ITD demonstrators, will be analysed in due time.

5. OBJECTIVES AND INDICATORS

As the Clean Sky programme approaches its final phase, the objectives covering the remaining period are shown below.

Objectives for 2015 to 2017

The overall objectives for this period are:

- > To run all the demonstrators (ground or flight demonstrators)
- > To achieve the environmental targets.

The two tables below give respectively the list of the demonstrators and the environmental forecasts:

DEMONSTRATORS

	High Speed Smart Wing Flight Demonstrator					
SFWA	Airbus A340-300 flight test					
	Advanced load control for Smart Wing					
	Ground test bed for large transport aircraft					
	Flight test for vibration control for bizjet					
	Smart Wing High Lift Trailing Edge Device					
	• Full scale demonstrator, ground test only					
	Innovative afterbody					
	• Full scale demonstrator, ground test only					
	Innovative Empennage Demonstrator					
	• Full scale demonstrator, ground test only					
	Static & Fatigue Test					
	Full Scale Ground Demonstration					
	Large scale Wind Tunnel Test Demonstration					
	Acoustic & Aerodynamic WT Test - Turbo Prop 90 pax					
	NLF wing aerodynamic & aeroelastic design WT Tests - 130					
GRA	Geared Turbo Fan configuration					
	Ground Laboratory Test (COPPER BIRD and other)					
	Flight Simulator on ground					
	Green FMS Final Demonstration on GRA Flight Simulator					
	Integrated In-Flight DEMO					
	• ATR Integrated In-Flight Test - ATR 72 FTB					
	Innovative Rotor blades, passive and active (AGF), on Ground and in Flight					
	Drag reduction on Ground / in Flight					
	Medium helicopter electrical system demonstrator					
	Lightweight helicopter electromechanical actuation					
GRC	Electric Tail Rotor Prototype					
	Diesel powered flight worthy helicopter Demonstrator					
	Flightpath operational Demonstrations					
	Thermoplastic composite faring demonstrator					

	Thermoplastic composite tailcone demonstrator						
	Surface treatments for tail gearbox and rotor mast						
	Surface treatments and welding technology for intermediate gearbox						
	Thermoplastic composite drive shaft for intermediate gearbox						
	VIRTUAL IRON BIRD						
	COPPER BIRD						
	• Ground Test (Nacelle Actuation System, Power Generation and Conversion,						
	Generators, Power Rectifiers, Electrical ECS Demonstrator, HEMAS)						
	PROVEN (Ground test rig at Airbus Toulouse)						
	• Flight Test (Environemental Control System Large Aircraft - Ice Protection and						
	Ice Detection Systems)						
SGO	• Ground Tests (Power Generation and Conversion S/Gs, PEM - Eletrical Power						
	Distribution System/Power Center)						
	Flight Tests (Thermal Management Skin Haet Exchanger)						
	• Ground Tests (Thermal Management Vapour Cycle System inlcuding						
	Compressor)						
	AIR LAB, MOSAR & GRACE simulations						
	Electric systems integration						
	Ground Tests (Power Generation and Conversion EDS ITD)						
	Geared Open Rotor						
	CROR Ground Test Demonstrator						
	Advanced Low Pressure System (ALPS) Demonstrator						
	Geared Turbofan Demonstrator						
	Ground Test - Engine demonstrator based on a GTF donor engine						
	Large 3-shaft Turbofan						
	• Ground tests Demonstrator (to study aero-performance, flutter, blade integrity and						
SAGE	bird impact capability for the composite fan system and low pressure turbine).						
	• Flight test Demonstrator (in-flight operability of the composite fan blades).						
	• Outdoor ground testing (to determine composite fan system flutter behaviour						
	under cross-wind conditions and noise performance.						
	• Icing tests (to determine ice shedding behaviour of blades and impact damage						
	tolerances of new liners).						
	Lean Burn Demonstrator						
	Ground Test - Lean Burn Combustion System demonstrator engine						
	Electrical Ground Test (Copper Bird®)						
	• High power, High Voltage Large electrical network for validation of the All						
	Electrical Concept for small aircraft. It includes power generation, power						
	distribution and consumers (actuators, ECS simulation, etc)						
	Thermal Ground Test						
ECO	• Simulation of thermal exchanges of 3 sections of an aircraft in a representative						
	environment. Main objective is the validation of the thermal modeling process of						
	an overall aircraft.						
	Clustered technologies airframe and equipment demonstrators						
	• 12 demonstrators related to Airframe (e.g. Fuselage panel, Cabin furniture)						
	• 6 Equipment demonstrators (e.g. Cables, connectors, part of air cooling unit)						

Environmental forecasts

The following figures, summarized here for a limited number of air transport segments, are based on the initial estimates and have been refined during 2011-2012. For a clarification of the Concept Aircraft please refer to Appendix 2 of the Clean Sky Development Plan. The ranges of potential improvements result from the groupings of technologies which are expected to reach the maturity of a successful demonstration within the Programme timeframe. All environmental benefits are related to a Year 2000 reference.

Aircraft	CO ₂ [%]	NO _X [%]	Noise area difference ratio at take-off (%)
Low Speed Bizjet	-30 to -40	-30 to -40	-60 to -70
Regional turboprop	-25 to -30	-25 to -30	-40 to -50
Short/ Medium Range / CROR	-25 to -35	-25 to -35	-30 to -40
Light twin engine rotorcraft	-15 to -30	-55 to -70	-40 to -50

Objectives for 2015/2017

Clean Sky annual objectives are linked to the completion of the planned operational tasks, the progress towards the technologies readiness, the environmental benefits assessment, the control of expenditures, the satisfactory scheduling and outcome of calls for proposals and the further improvement of the JU's quality management and internal control system.

The following objectives are set for 2015/2017. They are divided below as administrative objectives and operational objectives.

Operational Objectives:

- Smart Fixed Wing Aircraft Natural Laminar Flow "BLADE" wing demonstrator Critical Design Review performed
- Low Sweep Bizjet Vibration Control Ground Test, Critical Design Review performed
- > Green Regional Aircraft Fuselage Barrel and Wing Box demonstrators finalized
- > ATR72 Flying Test Bed, Flight Test Readiness Review performed
- Rotorcraft Active blades tested on ground (wind tunnel and whirl tower preparation)
- Rotorcraft Diesel engine tested on ground
- > Open Rotor Ground Demonstrator Critical Design Review held
- > Large 3-shaft engine Composite Fan Blade Ground test campaign performed
- > Engine Build 2 Turboshaft Performance tests performed
- Power generation and electrical distribution systems tested on ground
- Green Flight Management System tested in simulator
- > Thermal Test Bench tests for Eco Design performed
- > Fully-fledged Technology Evaluator assessment available at mid-year.

Administrative Objectives:

- ➤ A reliable financial management and reporting to the JU's individual stakeholders is ensured, in order to maintain the confidence of the financing parties, i.e. the European Union and the industrial members and partners of CS;
- ➤ 90% of GAM cost claims received are formally dealt with (validated, put on hold or refused) before end of May each year;
- ➢ 40% of GAPs are formally closed by June 2015;
- The ex-post audits on FP7 projects are performed according to the plan and show a materiality of errors lower than 2 % for the total programme period. The ex-post audit strategy for H2020 projects is developed and responsibilities are allocated to the CAS and the JU.

The JU has implemented various tools to monitor the execution of the programme in terms of productivity, achievements, planning and risks of the operations.

Clean Sky Programme (FP7) Indicators

The following list of indicators was set up in 2011 and has been applicable since the beginning of 2012. These indicators allow the monitoring of the operational activities. The most important of these indicators are summarized below, in relation to the JU process concerned. They are assessed on an annual basis. These objectives will also apply for 2015.

Indicator ID	Indicator short name	Description of the indicator	Target for 2015/2016 % or nr.
Ind 1.9.2 A	Risk mitigation JU	Number of very important or critical risks on JU level without mitigation action (including also action defined but not implemented and unsuccessful actions)	0
Ind 1.9.2 B	Risk mitigation ITDs	Number of very important or critical risks on ITD level without mitigation action (including also actions defined but not implemented and unsuccessful actions)	0
Ind 2.5.6 A	Finalising of GAPs	Percentage of contracts signed in less than 8 months after the call closure	50%
Ind. 2.6 A	Deliverables of GAPs	Percentage of final reports due from partners on the schedule	80%
Ind. 2.7.1 A	AIP execution by members - resources	Percentage of resources consumption versus plan (members only)	90%
Ind 2.7.1 B	AIP execution by members - deliverables	Percentage of deliverables available versus plan (members only)	90%
Ind 2.9 C	Budget execution - payments operational	Percentage of payments made within the deadlines	85%
Ind 2.11 A	Dissemination of results	Number of publications from ITDs registered at JU level	3*ITD / 21
Ind 5.3 A	Ex-post audits - coverage	Percentage of operational expenses (incurred for FP7 projects) covered by ex-post audits	20%
Ind 5.3 D	Ex-post audits - error rates	Residual error rates resulting from audits at the beneficiaries per year and accumulated for the programme (FP7).	2%

CS-GB-2015-09-24 Doc8 Amendment nr. 1 WP 2015-2017

Concerning the monitoring of the activity of the Members within the ITDs, which is the major part of the operations, the following tools are maintained:

- Internal rules to set the Grant Agreements Annex 1B, including technical risks associated to the Work Packages (CS Management Manual)
- Quarterly Reports of the ITDs, which inform on the resources consumption, the achievements and the resulting forecasts for level of project implementation
- Steering Committees at ITD level with involvement of the CS project officers
- Annual Reviews of the ITDs' performance organised by the JU with the involvement of independent experts.

This monitoring information is summarized and reported regularly to the Governing Board.

6. RISK ASSESSMENT

The following table presents the Risk assessment for the year 2015.

Risk Description	CS-process	Action Plan Summary
A late availability of ITD aircraft models for the Technology Evaluator (lack of prioritization or lack of technical inputs) could prevent the environmental benefits assessment to be efficiently performed.	Manage the Programme	Tightly monitor the work progress on this item through the Project Officers and the GAMs. Have preliminary models implemented where needed.
Conflicts of priorities may happen within industrial companies, or change of strategy, resulting in a lack of resources available for Clean Sky and delays in the completion of the activities.	Manage the Programme	Have an early warning capability through quarterly reports and alert at Governing Board level. Propose re-orientations when needed and possible.
The "share of the pie" logic could result in a lack of focus on the major, critical activities.	Manage the Programme	Challenge the ITDs in order that they focus on optimising the global output.
Technical setbacks in one or several ITDs may result in a significant under-spending of annual budget.	Manage the Programme	Re-balance the budget across ITDs and with Partners if necessary at mid-year, according to the 2 nd quarterly reports.
There is a risk that lack of pro- activity in dissemination of result may result in vague information to the end- user/interested party and therefore compromise the JU reputation	Communicate	Harmonize the dissemination plans of ITDs Monitor the dissemination actions

Risk Description	CS-process	Action Plan Summary
The lack of experience in EuropeanResearchProgrammesfrom manyPartners (SMEs) could result in a difficult and late closure process of their projects.	Run the Executive Team	Reinforce the information, mainly through relevant Information Days and Web conferences; reinforce the role and the awareness of Topic Managers
The potential introduction of Clean Sky 2 in parallel to Clean Sky could result in a scattering of beneficiaries' resources and a delay in Clean Sky demonstrator's finalisation.	Run the Executive Team	Condition the CS2 funding by SPD/TAs and by beneficiary to the actual execution of CS budgets and technical progress
The potential introduction of Clean Sky 2 in parallel to Clean Sky could result in an unbearable overload for the JU team, if not preceded by a staff increase as requested.	Run the Executive Team	Proceed as quickly as possible to the recruitment of the right level of staff.

The definition of the risk assessment for the year 2015 will be made at the end of 2014 when the situation will have evolved.

7. JUSTIFICATION OF THE FINANCIAL RESOURCES

Introduction

The Framework Programme 7 under which Clean Sky is funded ended in 2013. The AB 2015-2017 therefore does not show any Commitment appropriations (CA) for 2015-2017 coming from the EU budget. It only shows the payment appropriations (PA). The sources of revenue are the carried over appropriations from previous years, the interest gained on the bank account of Clean Sky and the revenue from members for the JU running costs.

Running costs

The running costs have been estimated based on previous years' implementation. The CA will be matched by industry each year until the end of the CS programme. The AB sets out the annual needs for running costs while keeping within the ceiling of 3% of the overall cash and in kind contributions of Members of CS.

Budget Clean Sky Expenditure	CA 2015	PA 2015	CA 2016	PA 2016	CA 2017	PA 2017
Title 1	1.900.000	2.011.008	1.042.704	1.042.704	491.400	491.400
Title 2	1.067.616	1.548.578	602.674	602.674	262.212	262.212
Title 3	75.550.380	135.485.596	27.018.281	48.640.389	0	24.398.021
Title 5	0	0	1.693.635	2.633.197	1.416.829	2.583.629
Total Budget	78.517.996	139.045.182	30.357.294	52.918.964	2.170.441	27.735.262

The main features of the 2015-2017 expenditure in the budget are set out below.

Overall allocation of running costs between CS and CS2

The Joint Undertaking's common costs such as electricity, services, postal costs, stationary etc. will be divided across the 2 programmes.

Title 1 (Staff and associated costs):

The JU has experienced the foreseen growth of its workload and consequently the need for qualified support has grown significantly. This need is particularly important to cope with the number of reports due and arriving at the JU from its GAPs and GAMs.

Title 2 (Buildings, IT, Equipment, Communication, Management of Calls and Miscellaneous expenditure for running activities):

Premises

The JU will continue to be housed in the White Atrium as with the other JUs and a marginal increase in cost could be expected due to indexation on the rental contract and associated charges for the building maintenance among others.

Grant Management Tool – next steps

In 2012 the JU started using the Grant management tool for the beneficiary information of members of the JU, i.e. the 'programme' grant information. A new contract for maintenance and further developments has been awarded at the end of 2013 for a period of 4 years (2013-2016) for a maximum of 500,000 \in .

Communication

The Communication budget foresees the costs for the JU to participate to the air shows: Paris Air Show in 2015 and Farnborough in July 2016. Other communication costs are related to organising stakeholders' and demonstration events. The costs for these events have been included in the final AB among other communication activities foreseen.

Title 3 (Operational Expenditure):

The JU has received the detailed scope of work from all ITDs and TE for the remaining lifetime of the programme.

Grant agreements for Members (GAMs)

The model Grant Agreements for Members has been revised to cater for both annual and multi-annual grant agreements. The figures per ITD are based on the estimates received 'bottom-up' from the beneficiaries of the ITDs and TE. For information, ITDs estimated allocations are:

OPERATIO NAL EXPENDIT URE	CA 2015	PA 2015	CA 2016	PA 2016	CA 2017	PA 2017
SFWA	14.600.000	20.530.621	5.381.000	5.883.816	0	2.101.363
GRA	1.035.096	9.952.534	0	5.626.215	0	500.000
GRC	12.044.092	9.813.731	2.020.708	4.142.917		1.010.354
SAGE	26.000.000	34.235.715	12.351.323	13.989.599	0	6.175.662
SGO	11.131.953	15.244.290	5.244.053	5.904.163		2.564.577
ECO	0	4.875.204	0	1.120.430	0	
TE	2.121.166	2.382.321	2.021.197	1.646.948		1.010.599
CfP	8.618.073	38.451.180	0	10.326.302	0	11.035.468
TITLE 3 - TOTAL	78.517.996	139.045.182	27.018.281	48.640.389	0	24.398.021

PART B – CLEAN SKY 2 PROGRAMME

8. OVERVIEW OF THE CLEAN SKY 2 PROGRAMME

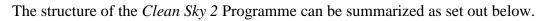
8.1. Clean Sky 2 – Introduction to the Programme Structure and Set-up

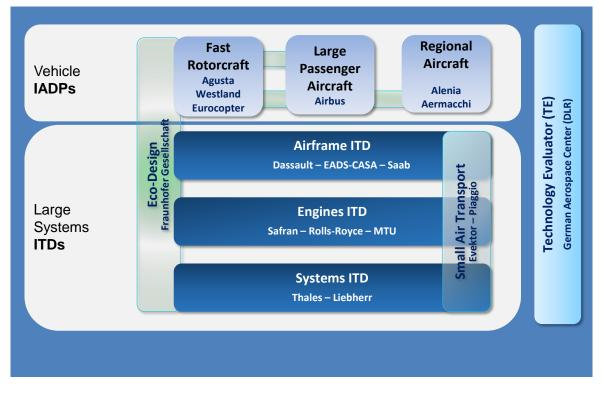
The Clean Sky 2 Programme consists of four different elements:

- Three Innovative Aircraft Demonstrator Platforms (IADPs), for Large Passenger Aircraft, Regional Aircraft and Fast Rotorcraft, operating demonstrators at vehicle level;
- Three Integrated Technology Demonstrators (ITDs), looking at Airframe, Engines and Systems, using demonstrators at system level;
- Two Transverse Activities (Eco-Design, Small Air Transport), integrating the knowledge of different ITDs and IADPs for specific applications.
- The Technology Evaluator (TE), assessing the environmental and societal impact of the technologies developed in the IADPs and ITDs;

An overview of the distribution of the requested funding is given for the different IADPs, ITDs, TE and the Transverse Activities. The funding distribution is based on the \notin 1.755 bn of EU funding as set out in the Clean Sky 2 regulation. Activities of the programme will go up to, and not beyond, TRL 6. They are considered to fall into the 'Innovation actions' category according to H2020 rules. Accordingly, they shall be funded at 70% of the eligible costs.

The overall estimated budget is $\notin 4$ bn. In addition to the EU contribution (from the Horizon 2020 programme budget), the private members will contribute $\notin 2.2$ bn. This includes some additional activities which are not formally part of the *Clean Sky 2* Programme as described here, but which are contributing to the objectives – enablers for the demonstrators or parallel research work necessary to develop an operational product in due time.





CS-GB-2015-09-24 Doc8 Amendment nr. 1 WP 2015-2017

The 16 *Leaders* are Members of Clean Sky 2 that will commit to deliver the full Clean Sky 2 Programme throughout its duration.

The *Core Partners* will make substantial long-term commitments towards the Programme and bring key competences and technical contributions aligned to the high-level objectives. They will contribute to the global management of the demonstrators and contribute financially with significant in-kind contributions. Core Partners will be selected on the basis of Topics for Core Partners which will be launched through the Calls for Core Partners. Applicants wishing to become Core Partners in the Clean Sky 2 Programme shall submit proposals against one or more Topics. The proposals will be evaluated and the highest ranked proposals will be selected for funding by the JU (see chapter 11).

The selected Core Partners will negotiate with the JU their accession to the Grant Agreement for Members (by signing an accession form) which will be already signed, where appropriate, between the JU and the Leaders of the relevant IADP/ITD/TA. The negotiation and accession stage will include the integration of the proposal, the work packages and technical activities of the Core Partner into the Annex I (Description of work and estimated budget) of the relevant IADP/ITD/TA Grant Agreement for Members. The Annex I will be subject to updates and revisions based on the multi-annual grant agreements framework in line with the multi-annual commitments and the programme management decision-making rules and governance framework under the CS2 Regulation.

The technical activities of the Core Partners will have to be aligned with the Programme objectives and strategic direction laid down in the Development Plan of the Clean Sky 2 Programme which will derive from the "Clean Sky 2 Joint Technical Programme" and will be referred to in the Grant Agreement for Members.

Based on the above and in the light of the specific role of the Core Partner in the implementation of the Programme and JU governance structure, other activities in addition to the technical proposal of the topic may be performed by the Core Partners and be funded by the JU. In the course of the implementation and updates of the multi-annual Programme when the implementation of other areas of the Programme require the specific key capabilities of the Core Partners and its level of technical involvement in the implementation of the ITD/IADP/TA objectives.

The JU will define on one hand, when the capabilities required and other areas of activities to be performed in an IADP/ITD/TA may be covered/absorbed by the existing level of capabilities at IADP/ITD/TA Members level, subject to a technical assessment of the JU and based on the Members multi-annual grant management process, and on the other hand when the capabilities required necessitate a call to be launched by the JU.

The *partners* will carry out objective driven research activities aiming at developing new knowledge, new technologies and solutions that will bring a contribution to one of the actions as defined in the Programme and developed in one of the IADP/ITDs/TAs.

The Partners' activities will be defined through topics proposed by the private Members of the JU to complement their research activities where appropriate. The list of topics will be defined in the Work Plan with information such as the related IADP/ITD/ TA, the title of the topic, its duration and an estimate of the topic budget value without setting a maximum threshold. The nature and value of the Topics for Partners will be smaller in terms of magnitude and duration from the Topics for Core Partners.

The private Members of the JU will propose the scope, the objectives, the duration and the estimated budget associated to the Partners' activities that will be launched through Calls for Proposals (CfP) organised by the JU. The Partners' activities will consist of tasks limited in time and scope and they will be performed under the technical monitoring of the private Member acting in the call for proposal process as topic manager (the person representing the private Member in charge of the topic).

The Calls for Proposals will be subject to independent evaluation and will follow the H2020 rules on calls for proposals. Upon selection, the Partners will sign a Grant Agreement for Partners with the JU and its contribution will be made to either the final demonstrator or the set of activities which are performed by one or several CS2 Members in the frame of the Grant Agreement for Members. Partners will not become members of the JU and will not be expected to contribute to the running costs of the JU. Similarly, they will not participate in the steering committees of the IADP/ITDs.

8.2. The multi-annual approach for the CS2 programme

The CS2 regulation and the JU's financial regulation specifically outline the possibility to split multi-annual commitments covering large scale actions into annual instalments. This specific measure is introduced to reduce the uncertainty which may exist if the annual budget does not allow the JU to financially commit the entire funds covering the full action in the first year of the action. In Clean Sky 2, the activities are spread over several years and this flexibility will be used on a regular basis in order to accommodate the needs of the programme while taking into account the annual budget constraints.

2014-2015 implementation of multi-annual approach

The leaders' activities are described in the following chapters which will later be complimented by the core partners who will join the programme in 2015. The commitment appropriations of the year 2014 will be sufficient to entirely cover the grant agreements with the leaders for 2014 and 2015. Depending on the outcome of the first call for core partners, the first core partners will join the grant agreements during 2015. A further financial commitment will be placed to add the funding of these activities to the original legal and financial commitment of leaders until the end of 2015.

9. CLEAN SKY 2 PROGRAMME IMPLEMENTATION 2015 - 2017

The following chapter presents the Clean Sky 2 Programme scope of work and the main activities to be performed in the period $2015-2017^3$.

9.1. IADP LARGE PASSENGER AIRCRAFT

The Large Passenger Aircraft IADP approach builds on the positive experience in Smart Fixed Wing Aircraft (SFWA) in *Clean Sky*. The BLADE laminar wing flight test demonstrator, the CROR demo engine flying test-bed and two different low speed and load control flight tests under preparation will provide unique contributions towards maturing technologies for application in the next generations of aircraft. For *Clean Sky* 2, the Large Passenger Aircraft goal is a high-TRL demonstration of the best candidates to accomplish the combined key ACARE goals with respect to the environment, fulfilling future market needs and improving the competitiveness of future products. The encompassed environmental goals are to achieve substantial double digit fuel burn efficiency at aircraft level, an end to end product life cycle that requires a greatly reduced amount of energy and resources and a significant reduction of the community noise. Reaching a significant reduction of community noise at the best level of economic efficiency is one of the biggest challenges, as the optimisation towards both targets typically leads to divergent solutions. Facing this challenge shall be part of the technology development and demonstration in LPA platform 1.

The setup of the main programme objectives is to further push the value of technologies tackled in *Clean Sky*. The focus is on large-scale demonstration of technologies integrated at aircraft level in 3 distinct 'Platforms':

- Platform 1: "Advanced Engine and Aircraft Configurations" will provide the development environment for the integration of the most fuel efficient propulsion concepts into the airframe targeting next generation short and medium range aircraft, the CROR engine and the Ultra-High Bypass Ratio (UHBR) turbofan;
- Platform 2: "Innovative Physical Integration Cabin System Structure" is aiming to develop, mature, and demonstrate an entirely new, advanced fuselage structural concept developed in full alignment towards a next generation of cabin-cargo architecture, including all relevant principle aircraft systems;
- Platform 3: "Next Generation Aircraft Systems, Cockpit and Avionics" ultimate objective is to build a highly representative ground demonstrator to validate a Disruptive Cockpit concept to be ready for a possible launch of a future European LPA aircraft. Although a Disruptive Cockpit is the main target of Platform 3, some of the technologies that will be worked out may find an earlier application. These technologies spin-offs would be candidate for an incremental development of the existing family of commercial airplanes. Advanced systems maintenance activities are also part of Platform 3.

³ The list of deliverables and milestones presented in this chapter is a provisional and may be updated at the stage of the preparation and signature of the Grant Agreement for the Members.

Major milestones planned for 2015:

Platform 1

- Engagement of Core-Partners, first wave update of associate sections of the work plan
- Identification of Call for proposal Partners, first call
- Identification of Core-Partners, second wave
- Endorsement of updated Project Development Plan for CROR FTD, including economic viability gates
- Compilation of the Project Development Plan for the rear-end demonstrator
- Confirmation of the target design and manufacturing process for the HLFC nose applied on vertical tailplane based on results of AFLoNext, HIGHER-LE and incorporated requirements from CS2 (long-term testing, operational readiness).
- Definition of certification rules and procedures for flight test with full scale HLFC fin.
- Freeze of wind tunnel model configuration for WP153
- Value-for-money analysis for the definition of the best "Validation and Verification" strategy for UHBR engine integration on long-range-aircraft type FTD

Platform 2

- Engagement of Core-Partners from the first wave and update of the work plan
- Engagement of Call for proposal Partners, first call
- Identification of Core-Partners, second wave

Platform 3

- Initiation of the generic technologies and avionic functions development
- Start of service oriented architecture definition and prognostic activities
- Engagement of Call for proposal Partners, first call
- Identification of Core partners and Call for proposal Partners, second wave

Major deliverables planned for 2015:

Platform 1

- Project Development Plan for the rear-end demonstrator
- Project Development Plan for CROR FTD
- Dossier prepared about the initial technical definition of rear-end demonstrator.
- Dossier prepared about the technical content of CROR FTD
- Testing approach for scaled flight testing available and preparation of test platform software and flight control laws
- Dossier prepared about the target design and manufacturing process for the operational HLFC fin
- Set up of development plan and definition of technical interfaces for WP1.5 "Applied Technologies for enhanced aircraft performance"
- Dossier about the preliminary architectural work for engine integration (UHBR engine on FTD, long range aircraft type)

- Detailed project development plan including all demonstrators and work shares for wave 1 and 2 Core Partners
- Next generation fuselage requirements and functionalities compilation dossier
 CS-GB-2015-09-24 Doc8 Amendment nr. 1 WP 2015-2017 PART B Page 63 of 295

- Recommendations on requirements, challenges and prioritization
- Next generation integrated fuselage candidate concepts /architectures (1st issue)

Platform 3

- Provide high level specifications on the functions and technologies to be developed within Platform 3
- Maintenance operations dossier

Note: The list of deliverables and milestones presented here is a provisional list and may be updated at the moment of the signature of the Grant Agreement for the Members.

Implementation

The activities in the Large Passenger Aircraft IADP will be performed following the general principles of the Clean Sky 2 membership and participation.

Airbus, as the IADP Leader, will perform the main activities related to the technology development and demonstration in the IADP. Significant part of the work will be performed by Core Partners, supporting the IADP leader in its activities. Finally, another part of the activities will be performed by Partners through Calls for Proposals for dedicated tasks.

Airbus, as the IADP Leader, will sign the one Grant Agreement for Members (GAM) in order to perform the work. This GAM will cover all the work of the Members in this IADP. The Core Partners are selected through open Calls for Core Partners and the retained applicants will accede to the existing Grant Agreement for Members. Partners will be beneficiaries selected at a later stage on the basis of open Calls for Proposals and will be signing the Grant Agreement for Partners. They will be linked to the IADP activities through the Coordination Agreement.

Years 2016 and 2017

Platform 1

In general, in 2016 and 2017 all activities in Platform 1 will be seamless continued which were already active in the previous period (2014 and 2015) and for which the need for continuation was validated according to the long-term development plan and associated technology reviews. With exception of activities in work package WP1.2 Rear end demonstrator and WP1.6 demonstration of radical aircraft configuration all other main parts of the Platform 1 programme have been started in 2014 and 2015. The implementation and launch of core partner activities related to 2nd wave are scheduled to take place in 2016 of core which were planned to start not before in 2016 will be launched in this reporting period. The key activities in years 2016 and 2017 are the following:

Activities 2016

• Start to design aircraft components for the Flight Test Demonstrator such as pylon and installation equipment based on the chosen CROR FTD concept (WP1.1)

CS-GB-2015-09-24 Doc8 Amendment nr. 1 WP 2015-2017

- Preliminary design of flight-worthy CROR demo engine (WP1.1)
- Development of Project Plan for the rear-end demonstrator (WP1.2)
- Define test procedures, prepare test aircraft, software and ground station (WP1.3)
- Assessment of final HLFC structure concept for fin application in terms of weight, costs and drag, certification requirements (WP1.4)
- Definition of the baseline configuration including engine specifications & positioning (WP1.5)
- Identification & selection of UHBR related technologies being part of the UltraFan FTD (WP1.5)
- Monitoring and analysis of numerical predictions of aerodynamics at engine wing pylon with/without active flow control (WP1.5)
- Preparation of wind tunnel entry to support TRL3 gate including setup of test matrix (WP1.5)
- Continuation of system integration and structural design and analysis actuator hardware design and development (WP1.5)
- Define alternative aircraft architectures / components (WP1.6)
- Select advanced technology bricks, develop & build hybrid-power bench (WP1.6)

Activities 2017

- Preliminary design of Flight Test Demonstrator components (WP1.1)
- Detailed design of flight-worthy CROR demo engine (WP1.1)
- Start of rear-end component and assembly design (WP1.2)
- Continuation of 2016 activities regarding flight testing, update of test aircraft for sensitivity study (WP1.3)
- Development and manufacturing of a HLFC full scale fin industrial concept (WP1.4)
- Aircraft level integration & Evaluation of the UHBR related technologies (WP1.5)
- Maturation & small scale demonstration of the selected technologies for UltraFan FTD (WP1.5)
- Profound analysis of wind tunnel test and know-how transfer to L2 project AFloNext (WP1.5)
- Continuation of flow control hardware design in the perspective of planned future flight-tests (WP1.5)
- Set-up of first real-scale flow control system mock-up (WP1.5)
- Development and test of components of hybrid-power chain (WP1.6)

The demonstrator activities in Platform 1 have various links to the ITDs. The links are planned to persist throughout most of the project lifetime, with a synchronization of R&T along the readiness level of the relevant technologies in the ITD respectively the IADP.

Platform 2

During the years 2016 and 2017 the work in Platform 2 will mainly focus on the detailed design and architecture definition of the 3 demonstrators.

For the Next Generation Fuselage, Cabin and Systems Integrated Demonstrator (Multifunctional demonstrator), it is planned to achieve the architecture definition at the end of 2016. This activity will be mainly supported by the Core-partner engaged for the multifunctional concept phase (research institute), who will deliver an architecture definition dossier in Q4 2016. Following this, it is planned to continue in 2017 with the detailed design of the demonstrator and the specifications of the demonstrator test bed.

For the Cabin & Cargo demonstrator, a requirements dossier should be available at the end of 2015. Hence during 2016 it is expected to continue to evaluate and select the technologies to be part of the demonstrator, and to have a well-defined concept by the end of 2016. The Cabin & Cargo demonstrator can then enter the preliminary design phase which should be achieved at the end of 2017. It is also expected from the Cabin&Cargo Core-Partner to deliver a selection list of enabler technologies (including assessment), a definition of Experimental process and trials, and a test infrastructure definition during the 2016-2017 timeframe.

In 2016-2017, the activities regarding the Lower Centre Fuselage demonstrator will mainly focus on the architecture down selection, the estimation of the benefits for the overall aircraft design, the definition of specifications and interfaces, and the business case refinement (for instance regarding cost, weight and risks & opportunities). A first milestone is the end of the concept phase EoY 2016, materialized by a Go/No Go decision (architecture benefits). In 2017 the definition of the manufacturing process will also be part of the objectives, as well as the specific design of the components and the definition of the component assembly process. At the end of 2017 it is also planned to have a full scale test concept definition.

Platform 3

In 2016 and 2017, the IADP LPA platform 3 activities will focus upon launching the Phase 1 of the development of the Innovative functions and technologies towards a TRL4 by early 2018, and to prepare the corresponding enhanced cockpit tests and flight tests to be performed from 2018 onwards.

These activities will be performed with three main objectives:

- First, to feed the enhanced cockpit demonstrators and in flight demonstrations planned from 2018 onwards with Enhanced Flight Operations functions and enabling innovative technologies (WP 3.1 and WP 3.2);
- Second, to prepare the Enhanced cockpit demonstrator configuration (WP3.4) and innovative function and technologies flight tests (WP 3.3);
- Third, to gain in maturity for the technologies to be part of the Disruptive Cockpit demonstrator, and start specifying the platform to be used for this ultimate purpose (WP3.5).

These activities will be performed in collaboration with several key systems suppliers as well as with other aircraft manufacturers ("airframer-industries", here business jet and regional aircraft).

In parallel, the activities started in 2014 for the Maintenance Work Package will ramp up with the introduction of selected Partners from wave 1 call.

Main Activities in 2016:

During this first phase, the role of the airframer – industries will be to provide high level specifications for cockpit functions and avionic technologies for the sake of defining the targeted cockpit demonstrators perimeter and functionalities. The development of these functions and technologies to be performed by the Systems suppliers Core Partners will therefore represent the major workload in this early phase.

This Phase will thus see the introduction of two Core Partners, playing a major role in the technologies development.

Main activities in 2017:

After the needs capture and definition activities, 2017 will see the continuation of the specification and design of the functions, components and models and associated compliance assessment.

The compliance to the requirements as defined by the airframer-industries will be evaluated and the selection of the functions and components to be integrated in the cockpit demonstrators will be performed.

LPA major milestones planned for 2016:

Platform 1

- Identification of Core-Partners, third wave
- Concept Review for CROR FTD (coherent with the route to economic viability review in ITD Airframe for the integrated technologies).
- Freeze of principle flight test procedures for scaled flight test demonstration
- Scaled Flight Test A/C ready, first flight of basic vehicle
- Preliminary Design Review (PDR) of the structural concept for HLFC VTP.
- PDR of the UltraFan concept
- Technical Review of a wind tunnel model and modifications for applied technologies for enhanced aircraft performance and wind tunnel test (intended 2016)

Platform 2

- Identification of Core-Partners, third wave
- Identification and engagement of Call for proposals
- End of the concept phase EoY 2016, materialized by a Go/No Go decision (architecture benefits)

- Engagement of Core-Partners and partner from the second wave and update of the work plan, initiation and project kick-off of activities
- Identification of Call for proposal Partners Wave 3

- Concept Review of advanced cockpit concepts for regional jets, concept definition, selection of the best concept solution for each technology
- Launch Design Review of Business Jet Cockpit Demonstrator (with core partner)
- Large passenger aircraft Cockpit demonstrator Avionics Platform Requirements (with partners)
- Common methodology and approach for the integration of IMA2G+ platform resources to create and IMA VIRTUAL PLATFORM to demonstrate the new Cockpit functions available
- Requirements update of the large passenger aircraft advanced cockpit concept
- Requirements compliance dossier established (Core Partner)
- E2E (end to end) business and operational scenario for maintenance (WP1.5)
- E2E architecture Development Review (WP1.5)
- IHMM TRL4 Review passed

LPA major deliverables planned for 2016

Platform 1

- Dossier of the Concept Review for CROR FTD.
- Wind tunnel test matrix for active flow control technologies for enhanced performance
- Multi-disciplinary work and qualification plan, synthesis plan of test perimeters for scaled flight test demonstrator
- Verification and Validation (V&V) plan and test requirements
- Overall assessment report of selected structure concept in terms of weight, costs and drag benefit for industrial HLFC concept.
- Concept analysis of alternative propulsion aircraft configuration
- Preliminary concept for distributed propulsion

Platform 2

- Next generation Multifunctional Fuselage architecture definition dossier
- Concept definition document for new Cabin & Cargo architecture
- Detailed design of the Lower Centre Fuselage demonstrator

- High level requirements document (final version) on the functions and technologies developed within WP 3.1 & WP 3.2 for regional aircraft (CASA)
- Analysis of applicable regulations framework (CASA + CP)
- Validation Test Plan (CASA + CP)
- Requirements document for functions for "always easier flight" with focus on bizjets
- Requirements document for multimodal HMI
- Specifications of bizjet cockpit utility management system
- Requirements Document for large passenger aircraft Cockpit Platform and cockpit demonstration needs

- IMA Virtual platform Common Methodology and architecture Dossier
- Updated enhanced cockpit components requirements
- Enhanced cockpit test plan
- E2E Evaluation Plan
- Use case definition and specification for collaborative environment, data analytics maintenance planning and mobile tool platform and applications
- E2E Maintenance Platform specification based on airline business and operational needs (report and model)
- IHMM specification and Demonstrator for Iteration Step 1 and Step 1 Evaluation
- Final Architecture definition for SHM and Prognostic solutions (report and model)

LPA major milestones planned for 2017

Platform 1

- Preliminary Design Review for CROR Flight Test Demonstrator components (aligned with the route to economic viability review in ITD Airframe for the integrated technologies).
- Preliminary Design Review for CROR engine mounts and interfaces to aircraft
- Project Development Plan for rear end demonstrator finalized
- Critical Design Review of structural concept for HLFC VTP held
- Qualification plan for flight test with HLFC fin available
- Critical Design Review of UltraFan concept
- Recommendations of AFloNext on active flow control technologies to LPA finished
- Tests with real-scale flow control mock-up accomplished.
- Alternate Propulsion Concept Power-Test Bench available.

Platform 2

- Engagement of Core-Partners from the third wave and update of the work plan
- Identification and engagement of Call for proposals

- Implementation and ramp up of Call for proposal Partners activities
- Preliminary Design Reviews for regional aircraft advanced cockpit concept
- Design phase completed, Critical Design Review for Regional Aircraft Cockpit
- Definition of requirements for system validation in the regional aircraft Cockpit Simulator
- Preliminary Design Review of Business Jet Cockpit Demonstrator
- Demonstration of advanced cockpit concept compliance to large passenger aircraft requirements
- Decision gate for enhanced cockpit functions demonstration architecture and contents
- Specification of "IMAPDEMO" test bench adaptation, launch of adaptation of the IMAPDEMO test bench
- Avionics platform emulator definition, integration and validation

- IHMM TRL5 review
- E2E architecture TRL4 review

LPA major deliverables planned for 2017

Platform 1

- Dossier about the Preliminary Design Review for CROR Flight Test Demonstrator components.
- Dossier about the Preliminary Design Review for CROR engine mounts and interfaces to aircraft.
- Project development Plan for rear end demonstrator
- Major components for HLFC fin for flight test (hardware)
- NACRE IEP capabilities in terms of scaled demonstrator flying-test bed defined.
- Delivery of first set of actuators for mock-up installation (WP1.5)
- Definition of bleed air interfaces in cooperation of airframer and engine manufacturer (WP1.5)

Platform 2

- Specifications for Multifunctional Demonstrator's test bed
- Preliminary Design phase report for the Cabin & Cargo demonstrator
- Lower Centre Fuselage: delivery of first jigs & tools

Platform 3

- Cockpit systems and equipment prototype technical specification- System architecture definition for regional aircraft
- Technical documentation supporting Preliminary Design Review and Critical Design Review for regional aircraft cockpit concepts
- Simulator requirements document for advanced regional aircraft cockpit
- Evaluation report of prototype navigation functions for bizjets cockpits
- Evaluation report of prototype HMI systems for bizjets cockpits
- Remote Data Power Concentrator Demonstrator specification for bizjet cockpits
- Software Defined Radio Architecture Dossier + High level Specifications
- IP Router, Avionics components High level Specification
- Avionics component requirements dossier for a large passenger aircraft advanced cockpit enabling technologies
- Large Passenger Aircraft Cockpit Platform Demonstration model
- IMAPDEMO CS2 Test Bench Definition Dossier
- IMA Virtual Platform Component Design Guidelines, mock up and interfaces specifications
- Enhanced cockpit test bench adaptation specification
- Enhanced cockpit demonstrator components
- Enhanced cockpit demonstrator test plan

CS-GB-2015-09-24 Doc8 Amendment nr. 1 WP 2015-2017

- For maintenance: mobile tool prototype for Augmented Reality, contextualized documentation
- IHMM specification and Demonstrator for Iteration Step 2 and Step 2 Evaluation
- E2E Evaluation means (framework & simulation integration) development (iteration1)

Implementation

The activities in the Large Passenger Aircraft IADP will be performed following the general principles of the Clean Sky 2 membership and participation.

Airbus, as the IADP Leader, will perform the main activities related to the technology development and demonstration in the IADP. Significant part of the work will be performed by Core Partners, supporting the IADP leader in its activities. Finally, another part of the activities will be performed by Partners through Calls for Proposals for dedicated tasks.

In 2016, the core partners emerging from the second wave of CleanSky 2 Open Calls are planned to join the project through accession to the GAM which is expected to be updated at the end of the negotiation phase of the individual contributions to the project. When issuing this version of the Work Plan 2016-2017, the exact titles of the expected engagement of wave 2 core partners are not defined. The same applies for the titles respectively the content of topics for Call for Partner calls to be published at the end of 2015, in 2016 and 2017.

Nr Leaders **Description of activities 2015-2017** Airbus SAS 1 Airbus SAS has a main share of responsibility to coordinate the LPA project. This includes the coordination of the strategic planning, technical coordination, planning and execution, including the technical lead of main work packages. 8 **Dassault Aviation SA** The main activities are related to the physical integration of advanced turbofan engines to innovative aircraft configuration, using synergies of research and development to prepare the integration of a CROR engine to a large passenger aircraft in LPA Platform 1 for advanced engine integration to future business jets. Further focus of activities is laid on research and development of a laminar flow HTP and the definition and development of a future End-to-end maintenance operation concept in LPA Platform 3. As from 2015, Dassault Aviation SA is also contributing to the specifications of cockpit and avionics technologies in LPA Platform 3. 9 Airbus Defense In the first contractual period, CASA is contributing to & Space - SA definition of radical aircraft configurations aiming to integrate (CASA) future propulsion concepts which may require severe modifications in the airframe geometry aero dynamical and structural layout. The contribution in the first contractual term is very moderate. As from 2015, CASA is also contributing to the specifications of cockpit and avionics technologies in LPA Platform 3. 10 Fraunhofer FHG activities are related to contribute to develop enginemounting architectures to optimize the loads transfer and introduction to the aircraft main frame and fuselage skin structure. A second area of contribution is in the research and development of advanced automated manufacturing and assembly processes associated to a new integrated fuselage cabin-cargo architecture Rolls-Royce plc Activities are related to integrate advanced and radical engine 11 concepts to a future aircraft configurations which require significant changes in the aircraft architecture 12 Thales Avionics Focus of the activities is in LPA Platform 3 to take strong contributing share in the definition and development of a future End-to-end maintenance operation concept, the business and operational analysis.

List of Leaders and participating affiliates

Nr	Participating Affiliates	Description of activities
2	Airbus Operations SAS	Airbus Operations SAS will take a key contributing role research and technology activities in all three platforms respectively all main technical areas of the program, advanced engine and aircraft configuration, innovative physical integration cabin-system-structure, next generation aircraft systems and maintenance.
3	Airbus Operations GmbH	Airbus Operations GmbH will take a key contributing role research and technology activities in all three platforms respectively all main technical areas of the program, advanced engine and aircraft configuration, innovative physical integration cabin-system-structure and maintenance.
	imbH	Airbus DS GmbH will provide support to the LPA program management by providing a comprehensive, dedicated tool for the full life cycle of the program. This includes the development, upgrading and services and support for all parties contributing to LPA.
4	Airbus Operations Ltd	Activities will be associated to the definition and preparation of the test pyramid and to provide key contributions to the specification of component and heavily integrated demonstrators in LPA platform 2 innovative physical integration cabin-system-structure.
5	Airbus Operations SL	Airbus Operations SL will take a coordinating role and key contributions in Platform 1 in work packages advanced engine integration driven fuselage and hybrid laminar flow control large scale demonstration. Activities are also associated in platform 2 to develop technologies for elementary parts, sub components and modules.
6	Airbus Group SAS	Activities in LPA are associated to the demonstration of radical aircraft configuration with focus on hybrid power bench development and testing.
7	Airbus Defense & Space - Germany	Activities in LPA are associated to the demonstration of radical aircraft configuration with focus on hybrid power bench development and testing. Airbus Defense and Space Germany will take a coordinating role.
13	SNECMA (Safran- Group)	Snecma has a main share of responsibility in the LPA Platform 1 to coordinate the FTD CROR Demo Engine project and the Non-Propulsive Energy project .This includes the coordination of the strategic planning, technical coordination, planning and execution, including the technical lead of main work packages.

Nr	Participating Affiliates	Description of activities
14	Microturbo (Safran-	Activities related to advanced concepts of Non Propulsive
	Group)	Energy generation in LPA Platform 1. In the first contractual
		period, Microturbo will contribute to proposals, down selection
		and engine-aircraft-systems optimizations.
15	Aircelle (Safran-	Aircelle activities are related to develop advanced concepts of
	Group)	nacelle and plug for the FTD CROR Demo Engine project
		fitting with the pylon configuration of the FTD Aircraft.
16	SAFRAN S.A.	SAFRAN S.A. activities are related to develop advanced
	(Safran Group)	concepts of composite blades for the FTD CROR Demo Engine
		project fitting with the pylon configuration of the FTD Aircraft
		(Note: SAFRAN SA is not signatory of the first LPA GAM)

9.2. IADP REGIONAL AIRCRAFT

The R-IADP objective is to bring the technologies for Regional Aircraft to a further level of integration and maturity, and mastering the accompanying complexity compared to the progress made in Clean Sky GRA. Retaining GRA outcomes as well as results of other FP7 projects, advanced technologies for regional aircraft will be further developed, integrated and validated at aircraft level, so as to drastically de-risk their integration on the following future products:

- 90 Pax class Regional Aircraft with underwing mounted turboprop engines (near/midterm);
- Long term (enter in service beyond 2035): Breakthrough Regional Aircraft Configurations, e.g. a/c with rear fuselage mounted turboprop engines.

Full scale demonstrations, with acceptable risk and complexity but still providing the requested integration, are essential to allow the insertion of validated technologies on future regional aircraft. The R-IADP Demonstration Programme comprises:

- A Flight Demonstration Programme, by using two Flying Test Beds: existing regional aircraft properly modified to enable a meaningful demonstration of selected technologies;
- A Ground Demonstration Programme, including: i) a full scale innovative fuselage and passenger cabin; ii) a Flight Simulator demonstrating new cockpit interaction concepts as well as advanced avionics functions; iii) virtual and Physical "Iron Birds"

During 2015, both R-IADP and GRA will be managed through an unique Integrated Risk Management Plan since the former follows on from and partly builds up on the results obtained by the latter, as per Council Regulation on the Clean Sky 2 Joint Undertaking dictate, allowing and contributing to the finalisation of research activities initiated under Regulation (EC) No 71/2008.

So as to ensure GRA mitigation actions plan becoming R-IADP recovery actions plan, without a smooth transition from CS to CS2 obligations.

Year 2015

Overview

During 2015, the detailed definition of the technical activities, WBS (Work Packages Breakdown Structure) covering the complete R-IADP project, will be consolidated with the contribution of selected Core Partners. The technical activities will continue in the: WP0 – Management; WP1 – High Efficiency Regional A/C (sub-WPs 1.1, 1.2, 1.3); WP2 – Technologies Development (sub-WPs 2.1, 2.2, 2.3, 2.4) and WP3 – Demonstrations (sub-WPs 3.1, 3.2, 3.3, 3.4, 3.5). Within these Work Packages:

 Alenia will: continue the studies on the innovative turboprop aircraft configuration; scale to reference configuration wing technologies from current CS and SARISTU, assess the performance of concepts to gain information for first step of technology down selection; assess NLF wing aerodynamic design and in flight certification requirements

CS-GB-2015-09-24 Doc8 Amendment nr. 1 WP 2015-2017

investigation; define the wing structure conceptual design; consolidate the regional aircraft requirements for Systems; start the development of peculiar Regional avionic function: start the Flight Simulator update; consolidate system technologies roadmap and sharing of activities; define Systems technologies design requirement and architectures; preliminarily down select the functionalities/subsystems to be verified in FTB#1; preliminarily scale the FCS architecture and actuation concepts defined in 2014 on the target FTB#1; preliminarily define the Iron Bird considering the target FTB#1; start activities on Affordability/Preliminary Cost Analysis; define the external noise evaluation strategy and criteria for developed technologies assessment in terms of noise impact.

 Airbus Aerospace and Defence (EADS-CASA) will: i) perform the necessary trade-offs to define the concept for the new wing, based on MDO approach; ii) define WTT activities and wing model; iii) start the definition of A/C controls including MLA/GLA; iii) Complement the detailed technical specifications for the systems and structural elements identified in ITD with potential extension into IADP.

Furthermore, the following technical transversal activities will continue in 2015:

- Contribution to the strategic topics descriptions for the Core-Partners selection (2nd wave) and CfPs (1st batch)
- Negotiations with Core-Partner Winners (2nd Wave) and Partners (1st batch)
- Definition of Waves technological roadmaps
- Activities on Systems Engineering Technical Management in terms of SE Processes, Methods and Tools definition and set-up.

Major milestones planned for 2015:

- M1 Selection of Core Partners (2nd wave)
- M2 Mid-Year Review Technology Assessments and Development progress
- M3 2015 Annual Review

Major deliverables planned for 2015:

WP0-Management

- Contribution to the strategic topic descriptions for Core Partners Selection (2nd Wave) (Alenia):
 - FTB#1 Demonstration Aircraft (Alenia)
 - D&M of items for innovative fuselage/cabin demonstrator (Alenia)
 - Technological contributions to conceptual design of innovative regional aircraft configurations featuring advanced integration of powerplant (Alenia)
- R-IADP System Engineering and IT tools and methods 2nd issue (Alenia):
 - System Engineering Management Plan (SEMP) with Quality and Configuration/Convention Rules for Definition and Detailed Design Phases. (Alenia)

- IT Tools and Methods Implementation Plan (Set up of Operative Model) for Definition and Detailed Design Phases (Alenia)
- Consolidated Roadmaps for each Technological Wave (Alenia)

WP1 – High Efficiency Regional A/C

- Top Level Aircraft Requirements update (Alenia)
- High Efficiency Aircraft First design loop (Alenia)

WP2 – Technologies

- Assessment preliminary results for Morphing Structures concepts for first step of technology down selection (Alenia)
- Qualification System Plan for Morphing Structures concepts (Alenia)
- Assessment of results for HLD concepts for first step of technology down selection (Alenia)
- Assessment of preliminary results for Loads Control and Alleviation concepts for first step of technology down selection (Alenia)
- Qualification System Plan for LC&A concepts (Alenia)
- Assessment of results for NLF design criteria (Alenia)
- Assessment of results for drag reduction concepts for first step of technology down selection (Alenia)
- Wing structure conceptual design (Alenia)
- Pilot fabrication facilities preliminary requirements for wing components manufacturing (Alenia)
- Requirements specifications of methodologies for Rational Engineering A/C Life Cycle (Alenia)
- Regional A/C customization requirements update for Display, FMS and avionic functions (Alenia)
- Systems Technologies Verification and Validation Plans (Alenia)
- Systems Technologies preliminary Integration Requirements (Alenia)
- Preliminary FCS architecture and actuation concepts on the target FTB#1 (Alenia)

WP3 – Demonstrations

- Progress report on CS2 Regional Flight Simulator update (Alenia)
- Iron Bird preliminary definition considering the target FTB#1 (Alenia)
- MLA/GLA preliminary architecture (Airbus Aerospace and Defence (EADS-CASA)
- Wing conceptual design and Wing WTT models. (Airbus Aerospace and Defence (EADS-CASA)

Note: The list of deliverables and milestones presented here is a provisional list and may be updated at the moment of the signature of the Grant Agreement for the Members.

Implementation

CS-GB-2015-09-24 Doc8 Amendment nr. 1 WP 2015-2017

The activities in the Regional Aircraft IADP will be performed following the general principles of the Clean Sky 2 membership and participation.

Alenia Aermacchi, as the IADP Leader, will perform the main activities related to the technology development and demonstration in the IADP. Significant part of the work will be performed by Core Partners, supporting the IADP leader in its activities. Finally, another part of the activities will be performed by Partners through Calls for Proposals for dedicated tasks.

Alenia Aermacchi, as the IADP Leader, will sign the one Grant Agreement for Members (GAM) in order to perform the work. This GAM will cover all the work of the Members in this IADP. The Core Partners are selected through open Calls for Core Partners and the retained applicants will accede to the existing Grant Agreement for Members. Partners will be selected at a later stage through Calls for Proposals and will be signing the Grant Agreement for Partners. They will be linked to the IADP activities through the Coordination Agreement.

During 2016 - 2017, technical activities will continue so as to achieve important TRL progress for technologies development as well as a detailed definition of each demonstrator. In particular, the overall main objectives for this timeframe are as follows:

- during 2016 : to complete the transition from Clean Sky GRA; to complete the selection of all the R-IADP Core Partners; to complete the collaboration agreement with other SPDs; to define the detailed interfaces/interactions with TE as well as with ECO TA;
- to down-select the technologies to be integrated into the demonstrators;
- to perform feasibility activities for demonstrators;
- to achieve the Demonstrators' PDRs;
- to provide the TE with first ASM [aircraft simulation model];
- to provide ECO TA with data for LCA evaluations.

Description of activities in 2016 and 2017

Overview

During 2016 - 2017, the transition from Clean Sky GRA will be finalized and the Core Partners selection will be completed. So, the R-IADP will be fully operative and activities will progress within all the technical Work packages / Sub-Work packages:

- WP1 High Efficiency Regional A/C (sub-WPs 1.1, 1.2, 1.3)
- WP2 Technologies Development (sub-WPs 2.1, 2.2, 2.3, 2.4)
- WP3 Demonstrations (sub-WPs 3.1, 3.2, 3.3, 3.4, 3.5)
- WP4 Technologies Development & Demonstration Results (sub-WPs 4.1, 4.2)

WP0 – Management

Coordination, administration and management of technical activities assuring proper interactions and interfaces with the JU and other IAs. In particular, the following main activities will be performed:

- organization of CMCs, SCs and Annual Reviews;
- preparation and issue of inputs for work plans and for contractual documentation;
- preparation and issue of periodic reporting documentation;
- coordination activities related to Core Partners and Partners selection;
- risk management;
- updating of Systems Engineering Management Plan and related documentation;
- updating of IT Tools and Methods Implementation Plan (Set up of Operative Model);
- deployment/Training on SE Activities, Methods and Tools

WP1 – High Efficiency Regional A/C

Preparation of first design loop for both the Conventional (near/mid term) and Innovative (long term) Regional Aircraft Configurations.

- Assessment of the Powerplant requirements and preparation of a first engine sizing for both configurations.
- Preliminary Aerodynamic dataset (high speed efficiency and low speed features). Definition of cost reduction targets.
- Start of safety assessment for the Innovative A/C configuration.
- Development of Aircraft Simulation Model tool, including also life cycle cost determination module and other socio-economics parameters to be agreed with TE.
- Generation of a second loop of top level aircraft requirements and updating of engine requirements for both configurations.

WP2 – Technologies Development WP2.1 "Adaptive electrical Wing"

- Definition of structural requirements for the design of innovative Wing structures as well as for SHM and consolidation of pilot fabrication facilities requirements for low cost-automated wing components manufacturing.
- Selection of suitable technologies for stiffened panels, ribs, spars, miscellaneous parts.

- Identification of SHM/NDI system architecture, design of coupons, elements and subcomponents, Technology simulation of LRI process.
- Structural design and manufacturing of full scale concepts prototypes and execution of ground test for morphing devices structural and mechanical designed solutions verification.
- Aero-mechanical assessment at A/C level of High Lift Devices (HLD)/Load Control & Alleviation (LC&A).
- Architectural design of relevant control and actuation systems.
- Completion of computational optimization for either A/C Conventional and Innovative configuration for the Wing Natural Laminar Flow and Drag Reduction (DR) concept.
- Finalization of wing external shape.
- First down selection of morphing/HLD/LC&A/NLF/DR concepts.
- High lift Device (HLD)/Load Control & Alleviation (LC&A)/Wing Natural Laminar Flow (NLF)/ Drag Reduction (DR) optimization process validation by mean of proper large scale Wind Tunnel Test campaign to be organized and performed in order to verify the full feasibility and TRL level of the devices.

Second down selection of morphing/HLD/LC&A/NLF/DR concepts.

WP 2.2 – "Advanced Avionics"

Consolidation of Regional aircraft customization requirements for Display, FMS and avionic functions.

Consolidation of functional and software requirements for Regional a/c
 Performance/Health Monitoring function, with the assumption that requirements will
 drive regional specific development that will start in Systems ITD.

WP2.3 – "Energy Optimized Regional A/C

- Completion of the definition of integration requirements and architectures with preparation of technical specifications for the selected advanced technologies in the areas of
 - Wing Ice Protection System (WIPS),
 - Electrical Landing Gear System (E-LGS),
 - Thermal management (ThM),
 - Advanced Electrical Power Generation and Distribution (A-EPGDS),
 - Electrical Environmental Control System (E-ECS),
 - Innovative Propeller,
 - Enhanced Fuel/Inerting System.

WP2.4 "Innovative FCS"

- Definition of Architecture for Basic Design Configuration (implementing of LA/LC capability by movable Winglets and Wingtips) and Ailerons.
- Installation studies and definition of the Interface Control Requirements.
- Definition of Architecture for Innovative FCS advanced configuration (implementing of LA/LC capability, other than by movable Winglets and Wingtips) with definition of Interface Control Requirements.

- Preparation of System/Subsystem Requirement Specification for Basic Configuration and Ailerons.

WP3 – Demonstrations

WP 3.1

- Definition of FTB#1 Aircraft Level requirements for the development and design of the airframe/system modifications.
- Feasibility activities related to modifications to be implemented for the flight demonstration.
- FTB#1 Modifications detailed definition, assessment of requirements for the flight test instrumentation (FTI) and test. Preparation of in-flight demonstration pre-PDR.

WP 3.2

- Definition of the Fuselage/Pax Cabin Ground Demonstrator with consolidation of structural requirements considering Airframe ITD relevant outcomes.
- Start with the design of the Fuselage/Cabin Ground Demonstrator and of the respective manufacturing and assembling tools considering technologies and methodologies developed in the Airframe ITD.
- Preparation of Fuselage/Cabin demonstrator Preliminary Design Review.

WP 3.3

- Definition af Flight Simulator configuration and preparation of Critical Design Review WP 3.4

Activities for the definition of Iron Bird will proceed with updating of its preliminary specification, architecture and definition of initial configuration in collaboration with selected Core Partner.

- Preparation of Iron Bird Preliminary Design Review.
- Start of Iron Bird skeleton assembly.

WP 3.5

Activities of Airbus DS SAU will be related to the support to the specific Wing Overall Design, that will be manufactured in different Airframe ITD work Packages. The activity in the Regional A/C IADP will support the technologies to be tested in FTB#2 and are related to the continuation of this OAD activity in the phases of preliminary and detailed design. Detailed aerodynamic information will be obtained through WTT campaigns, based on the WTT model to be produced. Design loads (static and dynamics) will be produced for five specific devices actuated by EMA's and/or with morphing characteristics: aileron, spoiler, adaptive winglet, multifunctional flap and morphing leading edge.

The architecture of the FTB#2 Loads Control system as well as flap actuation will be specified in detail considering a large number of aircraft surfaces controlled by actuators (OAD/OSD MLA and control loads).

WP4 – Technologies Development & Demonstration Results

- Detailed identification and planning of the interfaces with the technological WPs of R-IADP and with the TE, including inputs for the evaluation of environmental impacts and socio-economic benefits.
- Detailed identification and planning of the interfaces with the technological WPs of R-IADP and with the ECO TA for LCA evaluations.
- Delivery of first inputs (ASM) for TE evaluations as well as inputs for Eco Design transversal activities and LCA evaluations.

Major milestones planned for 2016:

- M1 Completion of Selection of Core Partners
- M2 Annual Review Meeting
- M3 Aircraft Configuration (Conventional) Design Loop#1
- M4 Aircraft Configuration (Innovative) Design Loop#1
- M5 Wing Technologies for FTB#1 First Down-Selection
- M6 FTB#1 A/C Level Requirements for Modification Review (RR)
- M7 Aircraft Flight Simulator Preliminary Design Review (PDR)
- M8 Cabin/Fuselage Requirement Review (RR)
- M9 FTB#2 Preliminary Flight controls aerodynamic data
- M10 FTB#2 Preliminary Wing Loads
- M11 FTB2# WTT model manufactured
- M12 FTB#2 Low Reynolds Wind tunnel test
- M13 FTB#2 Final wing aerodynamics configuration

Major deliverables planned for 2016:

WP0 - Management

- Work Plan 2017 2018
- Grant Agreement 2016 2017
- Activity Report 2015
- R-IADP System Engineering and IT tools and methods 2nd Issue (Alenia)

WP1 – High Efficiency Regional A/C

- Engine dataset loop1 (conventional a/c configuration)
- Engine dataset loop1 (innovative a/c configuration)
- Aircraft Simulation Model Tool (Life Cycle Cost Module)
- Preliminary aerodynamic dataset

WP2 - Technologies

- Wing Structure Manufacturing Test Trials realized and Technologies for Wing stiffened panels, ribs, spars, miscellaneous parts firstly selected.
- Wing Structure Test plan according the building block approach.

- New adaptive wing devices aerodynamic, aeromechanical and structural design assessment.
- Wing Technologies First Down Selection results
- Consolidation of regional avionics requirements
- Systems Technologies Integration Requirements
- Innovative FCS Basic Architecture and Aileron Definition

WP3 – Demonstrations

- FTB#1 Aircraft Level requirements for modifications.
- Structural requirements for the Fuselage Ground Demonstrator.
- Iron Bird preliminary architecture
- First delivery of Iron Bird Description and Compliance Matrix
- FTB#2 WTT model
- FTB#2 Preliminary loads reports

WP4 - Technologies Development & Demonstration Results

• Technologies progress first data inputs to TE

Major milestones planned for 2017:

- M1 Annual Review Meeting
- M2 WP1Aerodynamic Requirements Review for both configurations
- M3 WP2 Final down-selection of technologies for demonstrators
- M4 FTB1#1 In-Flight Demonstrator Pre-PDR
- M5 Fuselage/Cabin Ground Demonstrator PDR (Alenia)
- M6 Flight Simulator CDR
- M7 Iron Bird PDR
- M8 FTB#2 Detailed Wing loads
- M9 FTB#2 High Reynolds Wind tunnel test
- M10 FTB#2 Final aerodynamic datasets transposed to flight scale

Major deliverables planned for 2017:

WP0 - Management

- Work Plan 2018 2019
- Grant Agreement 2017 2018
- Activity Report 2016

WP1 – High Efficiency Regional A/C

- Engine dataset loop2 (Conventional configuration)
- Engine dataset loop2 (Innovative configuration)

WP2 – Technologies

CS-GB-2015-09-24 Doc8 Amendment nr. 1 WP 2015-2017

- New adaptive wing structure: Drawings and CAD Models of coupons, elements and subcomponents including sensors locations
- New adaptive wing devices aerodynamic and aeromechanical assessment validation-Wind Tunnel models, Wind Tunnel test results
- New adaptive wing devices structural-mechanical assessment validation Full scale structural mechanical demos test results
- New adaptive wing devices actuation system design assessment
- Systems Technologies Specifications
- FCS System/Subsystem Requirement Specification for Basic Configuration and Ailerons.

WP 3 – Demonstration

- FTB#1 Modifications assessment
- Fuselage/Cabin Demonstrator Design description
- Iron Bird specification
- Iron Bird description and Compliance Matrix
- Low Reynolds WTT results

WP4 – Technologies Development & Demonstration Results

• Aircraft Simulation Model to TE Data for LCA evaluations to ECO TA

Nr	Leaders	Description of activities
1	Alenia Aermacchi SpA	See detailed description in core text
2	Airbus Aerospace and Defence (EADS- CASA)	See detailed description in core text

List of Leaders and participating affiliates⁴

⁴ The two leaders of Regional IADP have no affiliated companies.

9.3. IADP FAST ROTORCRAFT

The Fast Rotorcraft IADP of *Clean Sky 2* consists of two separate demonstrators, the *NextGenCTR tiltrotor* (leader: Agusta Westland) and the *LifeRCraft compound helicopter* (leader: Airbus Helicopters). These two fast rotorcraft concepts aim to deliver superior vehicle productivity and performance, and through this economic advantage to users.

NextGenCTR will be dedicated to design, build and fly an innovative next generation civil tiltrotor technology demonstrator, the configuration of which will go beyond current architectures of this type of aircraft. This tiltrotor concept will involve tilting proprotors mounted in fixed nacelles at the tips of relatively short wings. These wings will have a fixed inboard portion and a tilting outboard portion next to the nacelle. The tilting portion will move in coordination with the proprotors, to minimize rotor downwash impingement in hover and increase efficiency. Demonstration activities will aim at validating its architecture, technologies/systems and operational concepts. They will show significant improvement with respect to current Tiltrotors. NextGenCTR will continue to develop what has been initiated in Green Rotorcraft ITD in Clean Sky. New specific activities will also be launched in *Clean Sky 2* in particular concerning drag reduction of the proprotor, airframe fuselage and wing. The new proprotor will require substantial research to reduce noise emissions. In *Clean Sky 2* transversal subjects will cover new research areas, validating them at full scale and in real operational conditions.

The LifeRCraft project aims at demonstrating the compound rotorcraft configuration, implementing and combining cutting-edge technologies from the current *Clean Sky* programme, and opening up new mobility roles that neither conventional helicopters nor fixed wing aircraft can currently cover. The compound concept will involve the use of forward propulsion through turbo-shaft driven propellers on short wings, complementing the main rotor providing vertical lift and hover capability. A large scale flightworthy demonstrator, embodying the new European compound rotorcraft architecture, will be designed, integrated and flight tested. This demonstrator will allow reaching the TRL 6 at full-aircraft level in 2020. The individual technologies of the *Clean Sky* Programme (Green Rotorcraft, Systems for Green Operations and Eco-Design ITDs) aiming at reducing gas emission, noise impact and promoting a greener life cycle will be further matured and integrated in this LifeRCraft demonstration.

Year 2015

WP0 – Management and transversal activities

WP 0.0: Consortium Management. Planning and reporting activities will be implemented in 2015 as required for the regular monitoring of IADP activities, in liaison with the JU Officers.

WP 0.1: Technology Evaluator methodology for fast rotorcraft. In 2015, the tools used in GRC1-GRC7 will be adapted and further developed in order to enable the assessment of conceptual rotorcraft models corresponding to the new configurations to be demonstrated.

WP 0.2: Eco-Design concept implementation to fast rotorcraft. In 2015, the leaders will coordinate their activity plans concerning the greening of rotorcraft production processes ensuring complementarity of case studies. The general Life Cycle Assessment approach will be coordinated with the participants of the Eco-Design TA.

WP0 Main Milestones planned for 2015:

- Dry run of augmented rotorcraft software platform (PHOENIX2)
- LCA methodology agreed with newly involved Core Partners and Partners

WP0 Main Deliverables planned for 2015:

- First TE assessment results for FRC
- First issue of bills of materials for fast rotorcraft configurations.

WP1.0 - Management

This task remains related to CS2 implementation, administration and management of technical activities and participation and preparation work to Clean Sky 2 committees (i.e. Management Committee, Steering Committee).

WP1.1 / Task 1.1.1 – Concept & Integrated Systems Design

In 2015 the conceptual and preliminary design, analysis and studies still open will be completed, and the relevant deliverables will be issued.

A Preliminary Design Review (late-2015) to freeze the design and the general architecture will lead to Task 1.1.1b - Integrated System Design. In the meanwhile, the dedicated design of selected aircraft systems shall start.

WP1.2 / T1.2.1 – Proprotor design

Dedicated proprotor design will start beginning of 2015 and cover proprotor components (blades, hub, fixed/rotating controls, etc.) as well as proprotor assembly and installation, based on the preliminary design performed in WP1.1.

WP1.3 / T1.3.2 – Drive System detailed design

The preliminary design activity performed in T1.3.1 completed in 2014 will feed T1.3.2, where further dedicated design of components will be performed.

WP1.4 / T1.4.1.1, 1.4.2.1, 1.4.3.1, 1.4.4.1 - Fuselage and Tilting Wing design

Dedicated modelling, analysis and design of all fuselage sections shall start beginning of 2015, in liaison with the outcomes of WP1.1 / T1.1.1a. Activities will be co-ordinated with respect to the Call for Core Partners in the Airframe ITD relevant to the 3 fuselage sections (T1.4.1, T1.4.2, T1.4.3) for integration of Core Partner activities as soon as possible in 2015.

T1.4.4 (wing dedicated design) will also start in 2015 and the launch of the Call for Core Partners planned in CPW2 in early 2015 for integration of Core Partner activities as soon as possible.

CPW2 – Core Partner Topic FRC-TR (WP1.4 / T1.4.4) – Design, manufacturing and testing of wing system components

WP1.5 / T1.5.1.1, 1.5.2.1, 1.5.3.1 – Nacelle, Fuel System and Engine Control System design

Dedicated design activity for the systems related to engine installation shall be launched in early 2015, including definition and design of engine installation, as well as of the engine control and fuel systems. The Core Partners for engine nacelle to be integrated into activities in 2015 whilst the fuel system partners possibly in 2016.

CPW2 – Core Partner Topic FRC-TR (WP1.5 / T1.5.1) – Design, manufacturing and testing of engine nacelle

PW2 – Partner Topic FRC-TR (WP1.5 / T1.5.2) – Design, manufacturing and testing of components of fuel system

WP1.6 / T1.6.1, 1.6.2, 1.6.3– Electric Power Generation and Distribution System (EPGDS), Flight control System (FCS) and Pressurization and Environmental Control System (ECS) design

These tasks will commence in beginning of 2015 and cover the design and development testing of Electrical power generation and distribution system (EPGDS), Flight control system (FCS) and Pressurization and environmental control system (ECS). Core Partners and Partners to be integrated as soon as possible in 2015.

CPW2 – Core Partner Topic FRC-TR (WP1.6 / T1.6.2) – Design, manufacturing and testing of components for flight control system

 $PW1-Partner \ Topic \ FRC-TR \ (WP1.6 / T1.6.1) - Design, manufacturing and testing of components of EPGDS$

PW2 – Partner Topic FRC-TR (WP1.6 / T1.6.3) – Design, manufacturing and testing of components of air management system

WP1.7 / T1.7.2 – Technology Evaluator Interface

The Work Package 1.7 – Technology Evaluator Interface shall complete the definition of metrics and Key Performance Parameters (KPP's) which will be used to assess the achievement of Clean Sky 2 environmental goals (i.e. CO2 and noise emissions), and the selection of related tools and software. Furthermore, for the non-environmental goals outlined in Task 1.7.1.4 metrics and KPIs will be defined.

Task 1.7.2 shall start in 2015 with the following tasks:

- T1.7.2.1:definition of civil tiltrotor missions and operations;
- T1.7.2.2: synthesis of the civil tiltrotor baseline model;
- T1.7.2.3: synthesis of the Next Generation Civil TiltRotor model; this task will continue for the whole duration of *Clean Sky 2*

WP2 – LifeRCraft - Compound Rotorcraft Demonstrator

WP 2.0: Project Administration. In 2015, the Core Partners will implement a similar management organization in their own companies and start implementing it in coordination with the Leader.

WP 2.1: Project Management & Integration Activities. In 2015, the preliminary design will be completed with participation of the selected Core Partners and the PDR passed. Topic descriptions for CFP will be prepared and negotiation will be completed for contributions in the aerodynamic design including noise optimization studies (WP2.1.7) and vibration control (WP2.1.8). The development of compound rotorcraft conceptual model for TE will be initiated.

- <u>W1 Partner Topic FRC2.1-1</u> (WP2.1.7) Aerodynamic optimization for LifeRCraft
- <u>W2 Partner Topic FRC2.1-2</u> (WP2.1.8) Cabin active resonators for vibration control for LifeRCraft

WP2.2 through 2.12 – General description

In 2015, all WP2 through 12 will be active and ramp-up substantially in order for the preliminary design studies of critical subsystems to be completed and the Preliminary Design Review to be passed end of 2015. Topic descriptions for the 2^{nd} Call for Partners will be prepared either by the LifeRCraft leader or by the Core Partners in order to support further the design and realization process of other components and systems. Further topics will be prepared for WPs proposed in the 2^{nd} Call for Partners planned to open mid-2015.

The paragraphs below only mention the distinctive activities of each WP, without repeating the generic aspects already explained above.

WP 2.2: Airframe Structure. The WP2.2.6 (stress analysis, optimization) and 2.2.7 (fast prototyping) to be proposed for Partners in 2015. This WP will also coordinate activities performed in the Airframe ITD, WPs B1.1 and B4.1 in charge to design and deliver respectively the wing and tail section for the LifeRCraft demonstrator.

- <u>CPW1 Strategic Topic FRC2.2-1</u> (WP2.2.5) LifeRCraft airframe The optimized main airframe supports the wing, the main gearboxes, and the engines. It includes the cabin, the cockpit and integrates the main system of the aircraft. The activities cover the structural design according to Airbus Helicopters specification and architecture, the stress analysis, the manufacturing of the demonstrator airframe.
- <u>W1 Partner Topic FRC2.2-2</u> (WP2.2.6) Fuselage stress analysis and optimization
- <u>W1 Partner Topic FRC2.2-3</u> (WP2.2.7) Fuselage fast prototyping techniques

WP 2.3: Landing System. In 2015, the landing gear study will start with the selected Partner.

• <u>W1 Partner Topic FRC2.3-1</u> - (WP2.3.6) Landing gear for LifeRCraft airframe

WP 2.4: Lifting Rotor. In 2015, the design option(s) will be selected at the PDR based on further studies.

WP 2.5: Propellers. Descriptions of WPs 2.5.8 (aeroacoustic design & tailoring) and 2.5.9 (mechanical design, realization) will proposed for Partners in 2015. In 2015, the propeller design process will start with the Partners.

- <u>W1 Partner Topic FRC2.5-1</u> (WP2.5.8) Propeller aero-acoustic optimization (noise, performance)
- <u>W1 Partner Topic FRC2.5-2</u> (WP2.5.9) Propeller mechanical design and manufacturing

WP 2.6: Mechanical Drive System. WP2.6.10 (Propeller coupling shafts) for a Partner in 2015. In 2015, the LifeRCraft leader will proceed with design studies for the Main Gear Box.

- <u>CPW1 Strategic Topic FRC2.6-1</u> (WP2.6.9) LifeRCraft drive system Two propeller gearboxes (LH & RH) and specific MGB modules have to be developed for the compound MGB (MGB derived from an existing MGB). The activities cover the design according to Airbus Helicopters specification and architecture, the stress analysis, the manufacturing of the gearboxes for ground tests and flight tests, and the analysis of the tests results.
- <u>W2 Partner Topic FRC2.6-2</u> (WP2.6.10) Propeller coupling shafts

WP 2.7: Power Plant. The engine specifications and installation requirements established based on the preliminary estimation of LifeRCraft performance (altitude envelope, power rating, fuel consumption, power turbine speed range) will evolve with the refinement of

preliminary design, the description of WPs 2.7.2.2 (turboshaft engine) by mid-2015 and proposed in the 2^{nd} Call for Partners.

• <u>W2 Partner Topic FRC2.7-1</u> - (WP2.7.2.2) Turboshaft engine adaptation and installation

WP 2.8: Electrical System. The electrical system based on technologies selected in the GRC ITD, it will allow proposing an electrical architecture consistent with the LifeRCraft specific configuration and producing several topic descriptions corresponding to WP2.8.7 (generation, storage, conversion), intended to engage Partners after selection in the 1st or 2nd Call for Partners.

- <u>W1 Partner Topic FRC2.8-1</u> (WP2.8.7) Electrical generation
- <u>W1 Partner Topic FRC2.8-2</u> (WP2.8.8) Electrical storage
- <u>W1 Partner Topic FRC2.8-3</u> (WP2.8.6) Electrical converters

WP 2.9: Actuators. The activity will start only in 2015, after sufficient progress in the design of the flight control system. Several topics corresponding to specific actuator requirements (e.g. WP 2.9.4.2, 2.9.5.2) are expected to be ready for the 2nd Call for Partners due to open mid-2015.

• <u>W2 Partner Topic FRC2.9-1</u> - ((WP2.9.8) Flight control actuators

WP 2.10: Avionics & Sensors. The activity aims at pre-selecting the avionic suite and equipment from existing hardware as best suited for the LifeRCraft demonstration. The selection may subsequently evolve as desired functionalities or performance could change according to the progress in WP2.12. No call topics expected to be launched in 2015.

WP 2.11: Cabin & Mission Equipment. The activity will start only in 2015, after sufficient progress in the design of airframe and cabin. Several topics corresponding to specific cabin/mission systems (e.g. WP 2.11.2.2 for noise control; or 2.11.4.2 for cabin access) are expected to be ready for the 2nd Call for Partners.

- <u>W2 Partner Topic FRC2.11-1</u> (WP2.11.2.2) Interior noise control
- <u>W2 Partner Topic FRC2.11-2</u> (WP2.11.4.2) Equipment for cabin access

WP 2.12: Flight Control, Guidance, Navigation. The different Flight Control System options will be compared, in terms of work load reduction, safety, complexity and cost. In parallel, studies for compound rotorcraft specific flight operations for environmental protection will start based on results obtained in CS-GRC5 for conventional helicopters.

Major milestones planned for 2015:

• LifeRCraft Preliminary Design Review passed

Major deliverables planned for 2015:

- Topics defined for the first Call for Partners
- LifeRCraft wind tunnel model (WP2.1.4)

Implementation

The activities in the Fast Rotorcraft IADP will be performed following the general principles of the Clean Sky 2 membership and participation.

Airbus Helicopters and Augusta Westland, as the IADP Leaders, will perform the main activities related to the technology development and demonstration in the IADP. Significant part of the work will be performed by Core Partners, supporting the IADP leader in its activities. Finally, another part of the activities will be performed by Partners through Calls for Proposals for dedicated tasks.

Airbus Helicopters and Augusta Westland, as the IADP Leaders, will sign the one Grant Agreement for Members (GAM) in order to perform the work. This GAM will cover all the work of the Members in this IADP. The Core Partners are selected through open Calls for Core Partners and the retained applicants will accede to the existing Grant Agreement for Members. Partners will be selected at a later stage through Calls for Proposals and will be signing the Grant Agreement for Partners. They will be linked to the IADP activities through the Coordination Agreement.

Description of activities 2016-2017

WP 0 – Consortium Management

The Coordinator will perform the interfacing role between FRC Members (Leaders and Core Partners) and the JU Officers in order to secure timely planning and reporting in compliance with GAM provisions and with the CS Management Manual.

According to the Consortium Agreement, the FRC Coordination role may be shifted from Airbus Helicopters (AH) to AgustaWestland (AW) in 2016.

WP 1 – NextGenCTR - Next Generation Civil Tiltrotor Demonstrator

• <u>Year 2016</u>

In 2016 AW shall complete the requirements definition for the major sub-systems as described by the work package breakdown in WP 1 including cooperation with an engine OEM to cover integration aspects. This activity will lead to the system requirement reviews of the individual sub-systems to take place in 2016. An aircraft level SRR shall follow shortly afterwards to freeze the requirements environment prior to starting the preliminary design activity. The aircraft level SRR in Q3 of 2016 shall include the outcome of the pressurized fuselage SRR performed within the Airframe ITD to ensure a consistent requirement set across the design of the demonstrator. During this period system and aircraft modelling tools shall be developed by AW and possible partners previously selected through Call for

CS-GB-2015-09-24 Doc8 Amendment nr. 1 WP 2015-2017

Proposals launched in 2015. Following the aircraft level SRR, AW and Partners shall perform technology trade-studies of the aforementioned major systems in preparation of the preliminary design review (PDR) in 2017. Other activities to be initiated include, manufacturing planning, tooling definition, test and simulation environment infrastructure planning. A strong interface with the Airframe ITD will be maintained to coordinate the activities that impact on the fuselage and vice-versa.

• Year 2017

The culmination of the activities initiated in 2016 will lead to a preliminary design review (PDR) first at system level and finally at complete aircraft level to be performed by Q1 of 2017. Following a successful PDR the detail design phase shall begin for both major system and component level activities. This effort will be performed in close collaboration with the partners selected during Calls for Proposals (CfP) launched in 2015 and 2016, as well as the 3rd Core Partner Wave (CPW3) launched in 2016. The detail design activities shall continue into the 2018 period. The design and construction of the testing and simulation environment infrastructure shall be developed in 2017. Other activities shall include generation of models in support of the TE efforts in CS2.

WP 1 Major milestones:

- System Requirement Review (SRR) for key sub-systems: Q2 2016
- System Requirement Review (SRR) for NextGenCTR demonstrator: Q3 2016
- Preliminary Design Review (PDR) for NextGenCTR demonstrator: Q1 2017

WP 1 Major deliverables:

- System Requirement Review (SRR) report for Demonstrator: Q4 2016
- Preliminary Design Review (PDR) report: Q2 2017

WP 2 – LifeRCraft - Compound Rotorcraft Demonstrator

• <u>Year 2016</u>

AH and the involved Core Partners and Partners will complete the detailed design of all demonstrator subsystems.

A final wind tunnel test campaign will be performed in order to identify the complete aerodynamic characteristics of the vehicle and create a reliable data package for the flight simulation.

The demonstrator fuselage will be designed by the selected Core-Partner in close connection with Airbus Helicopters and the detailed stress analysis will be performed in order to secure flightworthiness with the regular safety margins. Similar design activities performed in the Airframe ITD for the demonstrator wing and tail unit will be closely coordinated. Dedicated tasks covering the airframe doors and frontal transparencies fulfilled by partners selected within ITD airframe will be monitored, coordinated and harmonised between IADP FRC and ITD Airframe. The Critical Design Review (CDR) for the airframe is planned by end 2016 before the general demonstrator CDR.

Further to the design of the main landing gear by the partner to be selected, a functional mock-up will be assembled and some critical sample parts will be realized and tested in laboratory, if needed.

The modifications required to adapt the main rotor to the LifeRCraft demonstrator, including air-tight rotating fairings, will be designed and sample development tests performed, if needed. Lateral rotors⁵ will be designed and ground test articles will be manufactured with the hub featuring an innovative pitch control system and blade sets corresponding to the demonstrator requirements.

The detailed design will be performed by Airbus Helicopters and the selected Core-partner for the Main Gear Box (MGB) modifications and for the new Lateral Gear Boxes (LGBs). A mechanical rig will be adapted in preparation of back-to-back MGB tests. After contract signature with them, the engine manufacturer will design the necessary engine adaptations. The detail design of the air intake system, the fuel system and the equipped engine compartment will be performed.

The new/adapted components of the Electrical Generation and Distribution System will be developed by the involved partners. The electrical system installation and harnesses architecture will be defined, selecting the wiring and connection technologies suited for the demonstrator system needs. The preparation of a topic description to do the detailed design and the manufacturing of the electrical harnesses will be done.

The new/adapted actuators will be developed by the involved partners. The hydraulic system will be designed.

The modular avionic system will be configured for the demonstration. The detailed design of the demonstrator cockpit and MMI will be performed. The sensing system and VEMS software will be adapted to the LifeRCraft specificities.

The cabin interior layout will be defined and the equipment, including Air Control System components and noise insulation/control, special mission equipment will be specified and procured.

The specific Flight Control System including AFCS will be designed and tested in a flight simulator. Neighbour-friendly flight procedures taking advantages of the specific control capabilities of the LifeRCraft configuration will be developed in liaison with partners.

The last Call Topics for partners needed to build the LifeRCraft demo will be published before end 2016.

• Year 2017

The general demonstrator Critical Design Review (CDR) is planned in February. The flightworthy fuselage segments and the wing and tail unit (Airframe ITD) will be manufactured and delivered by end 2017 to the prototype shop for assembly.

⁵ Lateral rotors are ensuring two functions: 1/ anti-torque and yaw control ; 2/ propellers

The landing gear system will be manufactured and a ground test article will undergo a drop test.

The modified lifting rotor system will be manufactured, including a ground test article needed for the Rotor System Rig. Lateral rotors will also be produced, including a set to be installed on the Rotor System Rig.

Components for the MGB will be manufactured and assembled and the back-to-back test campaign will be performed. LGBs will also be manufactured and undergo specific development tests.

The engine modifications will be realized on prototype engines which will be tested on ground, as far as necessary. The air intakes, fuel system and engine compartment components will be manufactured.

All electrical components will be delivered after component unit tests. A dedicated integration rig for the electrical generation will be assembled and integration tests will be performed. The CDR of the electrical harnesses definition will the done with the partner to be selected and the manufacturing of harnesses launched.

The actuators will be delivered and the hydraulic system components procured.

All cabin systems and equipment will be delivered for installation on the demonstrator fuselage.

The Flight Control System will be integrated and tested on a specific bench. The navigation equipment will be configured to display guidance information to the pilot for performing neighbor-friendly flight procedures and/or to perform them in an automatic mode.

WP 2 Major milestones:

- Airframe-specific Critical Design Review passed successfully: Dec 2016
- LifeRCraft Critical Design Review passed successfully: Feb 2017

WP 2 Major deliverables:

- Fuselage components and airframe-mounted equipment delivered: Dec 2017.
- The list is still incomplete because current planning and progress in core-partners acquisition does not allow for details regarding deliverables in 2016-2017 (FRC is not a continuation of GRC/CS); it will be completed for the final version.

WP 3 – Eco-Design Implementation for Fast RotorCraft

The materials and industrial processes selected for NextGenCTR and LifeRCraft demonstrators will be evaluated according to ecolonomic criteria in comparison with other materials and processes already documented in the Clean Sky 1 programme. This activity will require specific collaboration between Leaders, Core Partners, Partners and suppliers. The work plan will be coordinated with similar activities performed in other IADPs and ITDs through the Eco Design TA interface.

WP 3 Major milestones:

• TBD in 2015, in liaison with Eco-Design TA

WP 3 Major deliverables:

• TBD in 2015, in liaison with Eco-Design TA

WP 4 – Technology Evaluator Methodology for Fast RotorCraft

It is expected that, after the definition phase taking place in 2015, the joint activities between AW and AH will transition to an execution phase in accordance with CS2 TE requirements for Fast RotorCraft. The activities in 2016 and 2017 will cover the tools development and verification, and initial modelling.

WP 4 Major milestones:

• TBD in 2015, in liaison with the Technology Evaluator

WP 4 Major deliverables:

• TBD in 2015, in liaison with the Technology Evaluator

Nr	Leaders	Description of activities
1	Airbus Helicopters	Consolidation of operational requirements and general
	S.A.S.	technical specification. Preliminary architecture and sizing studies of the compound rotorcraft demonstrator. Preliminary investigation of flight physics, preliminary design of dynamic components, on-board energy systems, avionics and flight control system. Preparation of call topics in the corresponding work areas and first collaborative activities with selected Core
		Partners & Partners.
2	AgustaWestland S.p.A.	Development of complementary conceptual design and architectures for a next generation of civil tilt-rotor in coordination with AW Ltd. Further definition of technical, operational and environmental requirements as well as general vehicle technical specifications with a view to engage core partners and partners.
3	AgustaWestland Ltd.	Development of complementary conceptual design and architectures for a next generation of civil tilt-rotor in coordination with AW SpA. Further definition of technical, operational and environmental requirements as well as general vehicle technical specifications with a view to engage core partners and partners.

List of Leaders and participating affiliates

Nr	Participating Affiliates	Description of activities
1a	Airbus Helicopters	Contribution to general technical specification and preliminary
	Deutschland GmbH	architecture and sizing studies of the compound rotorcraft
		demonstrator, in collaboration with AH-SAS. Preliminary
		design of airframe (architecture, design and sizing),
		contribution to studies of aerodynamics, on-board energy
		systems, fuel system, cabin layout, avionics and flight control
		system. Preparation of call topics in the corresponding work
		areas and first collaborative activities with selected Core
		Partners & Partners.
1b	Airbus Helicopters	Contribution to FRC Consortium Management (WP0) and to
	Polska (AH-P)	the design of Drive System (WP2.6)
2a	PZL-Swidnik S.A.	Supporting activities foreseen to AW SpA and AW Ltd on
		airframe and structures topics, following general architecture
		requirements.

9.4. ITD AIRFRAME

In the Smart Fixed Wing project in *Clean Sky*, a more efficient wing with natural laminar flow, optimised control surfaces and control systems will be demonstrated. Also, novel engine integration strategies will have been derived and tested, and innovative fuselage structures investigated. Progress towards the 2020 targets will be significant, but efforts remain necessary - in particular for the most complex and challenging requirement on new vehicle integration – to reach these objectives and start towards the 2050 SRIA goals. The Airframe ITD will target significant gains in the following areas:

- Introducing innovative/disruptive configurations enabling a step-change in terms of efficiency
- Developing more efficient wings: Further important gains can be obtained combining:
 - Weight-optimized use of composites on very high aspect ratio wings,
 - Cost effective production of laminar wings and use of hybrid laminar flow technology,
 - Full scale demonstration of the aero efficiency of low cost wings and of high-lift wing concepts
- Developing fuselages with optimized usage of volume and minimized weight, cost and environmental impact. Step changes in efficiency and environmental impact are expected from:
 - Optimized shapes of fuselage and cockpit,
 - Optimized use of metallic and composite materials,
 - New integration of components and systems, as well as advanced integrated structures
- Developing an enhanced technology base in a transverse approach towards airframe efficiency to feed the demonstrators on synergetic domains such as:
 - Efficient wing technologies,
 - Hybrid laminar flow technologies,
 - New production and recycling techniques,
 - Progress on certification processes and associated modelling capacities which will be key to facilitate the market access of future step changes.

All those streams have shown feasibility to be developed into a more complex and demanded structural components to be used into Clean Sky 2 platforms.

Until mid-2015, Technical requirements for key contributions from Core Partners will be scoped and described, then discussed with the selected core partners in order to infer the technical description of planned developments from Core Partners.

Based on a successful selection of the first batch of core partners, those activities will be continued in 2015 with inserting analysis from engaged Core Partners, with the target to achieve the preliminary definition of first scheduled demonstrators. Trade-offs analysis will consolidate the definition of selected concepts, behavior analysis will support the study of

advanced integration of system in structure and MDO approach will support the demonstration specification phase to be initiated in 2015.

Due to the large scope of technologies undertaken by the Airframe ITD, addressing the full range of aeronautical portfolio (Large passenger Aircraft, Regional Aircraft, Rotorcraft, Business Jet and Small transport Aircraft) and the diversity of technology paths and application objectives, the technological developments and demonstrations are structured around 2 major Activity Lines, allowing to better focus the integrated demonstrations on a consistent core set of user requirements, and, when appropriate, better serve the respective IADPs:

- Activity Line 1: Demonstration of airframe technologies focused toward High Performance & Energy Efficiency; Related Technology Streams are noted "A" hereafter.
- Activity Line 2: Demonstration of airframe technologies focused toward High Versatility and Cost Efficiency. Related Technology Streams are noted "B" hereafter.

Technology Stream A-1: Innovative Aircraft Architecture

The activities will first focus on the selection of routes for the advanced optimization of engine integration on rear fuselage and on advanced power-plant solutions (UHBR and CROR) to achieve a significant gain in aircraft performance (aerodynamics, acoustics, weight). All enabling simulation and testing technologies to achieve this goal will be developed or if already existing adopted to the given needs. From pure technology perspective all necessary investigations will be performed which support a complete characterization of the advanced power-plant solutions, such as wind tunnel tests, acoustic test or dedicated component tests. Preliminary definition of requirements for advanced efficient certification process will be elaborated.

Technology Stream A-2: Advanced Laminarity

The activities will first focus on the selection of a representative configuration for demonstration of laminar nacelle and initial investigation of manufacturing technologies / potential partners in order to identify the most suitable for reliable production of high quality/low tolerance external surface. Initial specification of a representative demonstration will be developed in 2015, in parallel to the investigation on operational aspects (e.g. ventilation and accessibility) linked to repositioning of operational hatches in the non-laminar zone. For the Natural Laminar Flow (NLF) smart integrated wing, definition and preparation of work for ground tests with respect to structure and systems verification and validation will be performed. Based on a preparation phase in 2014 performed in German funding project scheme, the plan is to perform in this work package in 2015 a flight test with a NLF Horizontal Tail Plan mounted on A320 to validate the chosen structural concept.

Technology Stream A-3: High Speed Aircraft

The initiation works will first focus on fuselage structures with new materials. First material characterization and analysis on structure's design will start in 2015. Initial work on new

concepts for Design for Manufacturing will be started focusing on door structures and integration. Preliminary concepts of optimization of complex shape structure of rear fuselage will be identified in 2015. With respect to wing, initial investigation will address high aspect ratio wing for large civil aircraft with structure efficient, stringer dominated design. Innovative architectures for tail plane stabilizers and ailerons for large passenger aircrafts will also start to be assessed. In 2015, wing planform, structure concepts and system/moveable integration for a high aspect ratio wing will be matured. Based on the most promising tails architectures elaborated in 2014 the initial shape design will take in place in 2015. In terms of ECO Design two main activities will be carried out:

- Elaboration of a list of new technologies not considered on Clean Sky / Eco-Design ITD and promising in terms of environmental benefits. Selection of the most promising for a development after 2015.
- Studies on the viability of re-using recycled Carbon Fibres in aeronautical or aerospace products will be started.

Technology Stream A-4: Novel Control

The activities will first focus on strategies selection for load alleviation and concept identification for integrated movable surfaces. Analysis of control techniques and system architecture for load alleviation will start in 2015. Initial design work of an integrated slat will start in 2015. In 2014 activities will concentrate on the definition of wing concepts featuring an active winglet for load and span control. Based on this preliminary concept phase, the work in 2015 will focus on initial wing/winglet aero shape design and the definition of folding kinematics and movables concepts.

Technology Stream A-5: Novel Travel Experience

The activities will first focus on the identification of the key enablers and technology drivers that will support the flexible, ergonomic and attractive cabin. Passenger behavioral analysis and specification of innovative equipment will start in 2015. Human factors related with cabin, systems and structure integration will be studied.

Technology Stream B-1: Next generation optimized wing

The activities will first focus on the consolidation of the activity plan and the integrated approach with the R-IADP for the new outer wing concept including wing, winglet, aileron and spoiler. In addition, the capabilities required for a call for core partners to support Out of Autoclave (OoA) composite manufacturing and multifunctional design applicable to the mentioned components will be described (based on previous experience in CS and national projects), in conjunction with the starting of the OoA SAT activities as describe in the SAT dedicated chapter of the present Work Plan. These activities will concurrently address the integrated approach with the FRC-IADP for the specific concept of a wing providing additional lift as suited for the compound rotorcraft demonstrator. A Core Partner able to design and manufacture and deliver this full scale flightworthy wing for the compound rotorcraft will be called and engaged.

CS-GB-2015-09-24 Doc8 Amendment nr. 1 WP 2015-2017

Based on the state-of-the-art of applied flow control technologies, developed so far in European and National research projects, the activities in 2015 will concentrate clearly on the robust design of the most promising flow control technologies, capable of being integrated and tailored to the objectives set in the IADP-LPA, Platform 1.

Technology Stream B-2: Optimized high lift configurations

The activities will first focus on the consolidation of the activity plan and the integrated approach with the R-IADP for a new morphing flap and multifunctional nacelle cowlings. SAT High Lift Wing activities will start (refer to the SAT dedicated chapter of the present Work Plan). In addition, the capabilities required for a core partners to support the definition and manufacturing of this flap will be described. One call for core partner will be launched covering the needs of B-1 and B-2.

In 2015, for B-1 and B-2, the structural preliminary design of the mentioned components will be launched, in parallel with the work at the RA IADP, that will perform the necessary trade-offs to define flap/winglet/etc, concepts. Based on MDO approach, the wing/ flap structural preliminary design will start during 2015.

Technology Stream B-3: Advanced integrated structures

The activities will first focus on the technical description of activities as well as capabilities required for Core partners in more electrical wing. Secondly, they will cover in wing system installation, electrical distribution, actuation systems, structure embedded SATCOM, and anti-ice systems.

Capitalizing on the CS activities in the cockpit, in 2015 will be performed the analysis of the electrical behavior of the composite cockpit and development of the electrical structural network and the definition of the detailed technical specifications for the systems included in the cockpit as well as the more electrical wing (actuation, morphing devices, electrical distribution, cockpit system installation and SHM) and nacelles. Cockpit noise attenuation means will be investigated.

SAT activities related to advanced integration of System and affordable manufacturing will start (refer to the SAT dedicated chapter of the present Work Plan).

Activities concerning the Integration of Systems in Nacelle (WP B-3.3), in 2015 will consist of the technical specifications for the systems (e.g. Anti-Ice, Acoustic liner) to be included in the Nacelle together with the definition (preliminary) of the testing campaigns (Full Scale Demonstrators) and Test Plans.

Technology Stream B-4: Advanced fuselage

B-4.1. In 2014, the general specification of the rotor-less tail for the compound rotorcraft demonstrator will be derived as part of the coordinated activity with the FRC-IADP. The Core Partner joining the Consortium to support OoA composite manufacturing and

multifunctional design (see WP B1.1) will also be engaged for and tasked with the design and manufacturing of this flightworthy tail unit.

In 2015, the preliminary design and optimization studies of the tail unit structure will be completed. The PDR to be passed at the end of the year will validate the selected structural architecture and design. Two CFP Topics may be opened in 2015 in order for expert labs to further support the detailed design and optimization process and manufacturing activities in the subsequent steps of this WP.

B-4.2. Along with the activities associated to the definition of NextGenCTR's general architecture and technical requirements at major system level in Fast Rotorcraft IADP, trade-off studies and elaboration of configuration and requirements for pressurized fuselage will be done at a first stage. This work will be used to develop and issue technical specification to provide clear requirements to start design activities in the following period (2015). Down selection of key technologies will be part of this activity, together with the definition of major testing and validation activities planned for the following years. It is expected that one Call for Core Partners for the development of a large structural elements will be issued in 2015, complemented by CfP to address specific needs on design activities.

B-4.3. The technical description of overall activities as well as capabilities required for Core partners to be firstly involved within the More Affordable composite fuselage will be provided. The following activities will be performed: i) architectural trade-offs for fuselage preliminary definition considering the relevant technologies; ii) preliminary requirements for manufacturing tools in order to develop and set up the processes to be used for fuselage components; iii) preliminary requirements specification of methodologies for design, manufacturing, assembling, maintenance, repair for SHM technologies integration.

In 2015, the activities will focus on: i) fuselage conceptual design; ii) preliminary requirements for pilot fabrication facilities; iii) identification of methodologies for design, manufacturing, assembling, maintenance, repair of SHM integrated technologies on fuselage barrel.

B-4.4. The activities will first focus on the identification of the comfort key factors and technology drivers that will support in 2015 the innovative and integrated design approach for Multidisciplinary human centred Cabin as well as the Core Partners capabilities to be firstly involved.

Major milestones planned for 2015:

- Engagement of Core Partners
- Start of first demonstrator concept design (wing concept, laminar nacelle concept, NFL smart integrated wing & HTP, aileron concept, design for manufacturing concept, complex rear fuselage structure, high aspect ratio flexible wing, integrated system concept, integrated nacelle, composite fuselage concept, human centered cabin concepts) on the basis of Clean Sky OAD results

- Start of technology developments for airframe, components, composite structures and automated assembling in line with the SAT RA and Rotorcraft focused demonstration roadmap
- Initialization of technology developments
- AIRFRAME Annual Review
- Completion of preliminary design phase for structural components of the compound rotorcraft demonstrator, in coordination with the FRC-IADP

Major Deliverables planned for 2015:

- Requirement specifications for Core Partner technical activities for the anticipated call batches in 2015. Foreseen topics are listed on table at end of this AIRFRAME section
- Concept guidelines for each of initial demonstrators
- High level description of initial technology developments
- Initial manufacturing requirements for key pilot items for more affordable composite fuselage
- Technical specifications for the systems to be included in the integrated Nacelle and definition (preliminary) of the testing campaigns (Full Scale Demonstrators) and Test Plans
- Topic descriptions for CFP n°1 and 2
- Manufacturability analysis and trials of highly integrated structural concepts for control surfaces tail plane stabilizers and wingbox upper covers, (based on the previous technology development performed in national research projects)
- Preliminary paper analysis of the effects of a highly integrated cabin on flight operators, passengers and users.
- Technical description and specification of pressurized fuselage for fast rotorcraft demonstrator
- Eco-Design: list of technologies/process selected for development after 2015

Implementation

The activities in the Airframe ITD will be performed following the general principles of the Clean Sky 2 membership and participation.

Dassault Aviation, Airbus Aerospace and Defence (EADS-CASA) and Saab, as the ITD Leaders, will perform the main activities related to the technology development and demonstration in the ITD. Significant part of the work will be performed by Core Partners, supporting the ITD leader in its activities. Finally, another part of the activities will be performed by Partners through Calls for Proposals for dedicated tasks.

Dassault Aviation, Airbus Aerospace and Defence (EADS-CASA) and Saab, as the ITD Leaders, will sign the one Grant Agreement for Members (GAM) in order to perform the work. This GAM will cover all the work of the Members in this ITD. The Core Partners are selected through open Calls for Core Partners and the retained applicants will accede to the

existing Grant Agreement for Members. Partners will be selected at a later stage through Calls for Proposals and will be signing the Grant Agreement for Partners. They will be linked to the ITD activities through the Coordination Agreement.

Description of activities 2016-2017

Management and interface A-0

On **WP A-0.2** (BJ OAD and configuration management), following the reference aircraft design on 2015, a first aircraft project with use of innovative technologies will be designed as an overall aircraft evaluator and as an input for some of the other WP. (DAv)

On **WP A-0.4** (Eco-Design TA Link), this Management WP aims at coordinating and ensuring data provision for Eco Design Assessment within the ITD Airframe and to the TA Eco-design, following technology scoping, mapping and definition from the ITD into ED-TA technology streams. This WP defines also the link between Airframe and ECO TA Coordination Committee. (FhG)

Technology Stream A-1: Innovative Aircraft Architecture

The activities link to **WP A-1.1** will mainly address the conceptual aspect of an optimised engine integration on rear fuselage for a BJ application. During 2016, tasks will be to establish a first list of concept candidates. For these tasks, the pros and cons will be estimated also the risks link to each concept. Based on this list, the first milestone will be a short list of concept candidates for the following. For 2017, studies will mainly focus on the structural aspect. Feasibility of the structural integration will be studied. (DAv)

On **WP A-1.2** (UHBR and CROR configuration) the evolution of UHBR integration technologies will take place targeting to achieve TRL3 and pre-TRL4 in the reporting period. The evolution of technologies takes place which will enable to achieve the economic viability for the integrated CROR engine. The maturity level for the respecting technologies and the according rear-end will be assessed at a pre-TRL3 (2016) and a TRL3 (2017) at technology level as well as on aircraft level (technologies integrated into rear-end). (AIB)

On **WP A-1.3** (Novel High Speed Configuration), studies in 2016 will establish of a list of aircraft architectures to study through high level trade-off. The main goal of 2016 is to define which kind of studies, tests and demos are needed to increase the TRL of the innovative aircraft architecture. 2017 tasks will be about designing a first BJ aircraft configuration at an OAD level. (DAv)

On **WP A-1.4** (Novel certification processes) after the initial studies on the concepts of operation performed in 2015 for the five sub work packagesWP1 to WP5, the 2016-2017 work will move to active prototyping of the retained concepts. (DAv, Airbus)

In addition, after collection of requirements and set-up of models, the activities will also focus on advanced simulation techniques for supporting certification issues considering concrete scenarios defined with the project partners. (FhG)

Technology Stream A-2: Advanced Laminarity

In the frame of **WP A-2.1** (Laminar nacelle), the design and validation of a structural concept of laminar nacelle for BJ will be carried out with the partner selected through CfP W1. In complement a flight test demonstration will be conducted on 2017 for aerodynamic validation. (DAv)

In the frame of **WP A-2.2** (NLF smart integrated wing) and **WP A-2.3**, the activity will be detailed with the CP selected through the CPW1 (CP). The activity will then be launched on 2016. (AIB)

On **WP A-2.2** in addition, the on-going NLF concept will develop with a more comprehensive design. Development and verification trials will be conducted to validate the long term airworthiness. Small scale manufacturing trials will be conducted using existing BLADE tools. (SAAB)

Major activities in this WP are related to plan, prepare and perform a ground test, thermal test and a wing bending test. Also the tooling plan & the supply chain support plan will be prepared. For refurbishment of the aircraft the preparation of the post laminar wing plan will take place. (AIB)

On **WP A-2.3** the activities will further develop technologies aiming at improving aerodynamic efficiency of lifting surfaces. (AIB, FhG)

In addition, after the successful flight test in 2015, validating the structural concept of the NLF HTP, including the filler concept and its application (between leading edge and box), the next step is to study in the reporting period surface quality effects on laminarity (roughness, filler shape, 3D disturbances) by flight testing. Another activity will focus on the component design and test set-up for a Krueger leading edge device under icing conditions. (AIB)

Technology Stream A-3: High Speed Aircraft

In the frame of **WP A-3.1** (Multidisciplinary wing), preliminary design of the BJ Wing root box demonstrator will be continued on 2016 with a PDR mid-2016. The detailed design will start with a CDR mid-2017. (DAv)

In addition, demonstration of benefits, drawbacks and showstoppers of a LPA wing with high aspect ratio and flexibility will start. This includes integrated overall design & analysis, structural design and manufacturing concepts to evidence the feasibility of a highly efficient adaptive wing with a realistic industrial business case. This is a follow-up to CS1 activities in order to push the TRL level from 3 to 6. The activities for the second topic, the functional driven movables layout for future aircraft concepts, will be coherent to the design concepts of the high-aspect ratio wing. (AIB)

In addition, design concept for an innovative large Aileron structure, evolved from the multispar A320 Aileron concept will be done. Out of plane strength for a large aileron structure will be demonstrated through analysis and supporting stress/coupon tests (SAAB)

In the frame of **WP A-3.2** (Tailored front fuselage), BJ innovative front fuselage architecture and technology candidates will be defined and evaluated. (DAv)

In the frame of **WP A-3.3** (Innovative shape & structure), preliminary design of the BJ fuselage wing box demonstrator will be continued on 2016 with a PDR mid-2016. The detailed design will start with a CDR mid-2017. In parallel the manufacturing of some parts will start on 2016 and will continue over 2017. (DAv)

The work on the design concept for an innovative aircraft door structure and its integration will continue (SAAB).

In the frame of **WP A-3.4** (Eco-Design for airframe), after finalisation of *Clean Sky* / EDA planned in 2015, a new cycle of technology development for environmental purposes will be launched. New technology candidates will be highlighted, evaluated and the trade-off will be concluded by the selection of the most promising candidates. In parallel improvement of the *Clean Sky* / EDA LCA tools and database will be continued. The activity will be conducted with the CP selected through the CPW02. (DAv)

In the context of Eco-Design for Airframe – "Re-use of Thermoplastics", main activities will be oriented on developing new processes, methods, manufacturing & recycling technologies that enable "Green" manufacturing, maintenance and disposal. (AIB)

In addition, data for Eco balance and assessment will be gathered from possibly all technologies of Airframe A+B and delivered to Eco TA. (FhG)

Technology Stream A-4: Novel Control

In the frame of **WP A-4.1** (Smart Mobile Control Surfaces) activity of the ST CPW01-AIR-01-02 (Optimised Ice Protection Systems Integration in Innovative Control Surfaces) will be carried out on the validation at TRL6 of an inner wing leading edge running wet mixed energy thermal ice protection system through WTT on a representative demonstrator. Work on a business jet S-duct ice protection system will be initiated. (DAv, AIB)

For business aircraft, vibration control has been studied in *Clean Sky* / SFWA and efficiency will be partially demonstrated within this project. Further demonstration will be performed in order to fully validate the vibration control technology efficiency during flight tests on scale 1 aircraft in the frame of **WP A-4.2** (Active Load Control). Enhanced gust load alleviation and flutter control functions will be studied in order to obtain significant gains on the A/C structural weight as initiation of development of control laws. (DAv)

Regarding load control, the work will also focus on the implementation of data acquisition and processing, considering reduction of required bandwidth/storage but still reliable enough reliable for determination of fatigue behaviour of CFRP. (FhG) In addition, advanced design for gust load alleviation by means of active winglet will be studied for LPA application. (AIB)

Technology Stream A-5: Novel Travel Experience

In **WP A-5.1** (Ergonomic Flexible Cabin) personalised thermal comfort and occupational well-being will be analysed. New ergonomic concepts for maximum flexible cabins require the adequate consideration of physiological and perceptional aspects of the human being in aircraft cabins. Therefore models for the evaluation of comfort and well-being with respect to the thermal cabin environment will be developed and evaluated. (FhG)

In addition, in the frame of WP 5.1.1 (Human Centred Cabin), the activity will focus on: (AIB)

- Crew fatigue Investigations, which summarizes crew stressors, their effects on fatigue and stress, as well as resulting errors and health problems
- Generation of a culture specific cabin catalogue that goes beyond the current design for western 5%-95% percentile passengers
- Pre-integration of 37" PRM lavatory and multifunctional seat bench
- In the frame of WP 5.1.2 (Cabin Infotainment and Operations (former "Immersive Cabin Services")), activity will focus on (AIB):
- Cabin System Integration of a unique set of technology applications for integrating a new class of passenger owned devices in a relevant, real-like environment (demonstrator).
- Perform V&V tests to demonstrate that the connection between the user, the interface device, the interface layer, the aircraft server platform and the connectivity solutions are working in a relevant environment and may be adapted for commercial purposes.

For **WP A-5.2** (Office Centred Cabin) technology concepts defined along 2015 activity will be studied. Examples of areas are: high modularity equipment for multi-functionality, organization of the sound in the cabin for comfort purpose.

The development of a cabin evaluation bench for innovative systems evaluation will be started. (DAv)

In the frame of *Clean Sky* / Eco-Design a thermal modelling platform has been developed allowing evaluation of temperature over the a/c. An extension of the modelling tool to the passenger cabin including a human thermal model will be started. (FhG)

Further, considering the cabin as "multifunctional comfort cocoon" for the passengers, the system for wireless energy and data transmission will be further developed. (FhG)

Management and interface B-0

Within the Different sub-packages general Management activities and coordination in this ITD and for the transversal activity e.g. to support focused work on partner projects will be performed.

Technology Stream B-1: Next generation optimized wing

For the **WP B-1.1** (Wing for increm. lift & transmission shaft integration) supporting activities in the fields of design and stress, manufacturing- and material technologies to the CP activities are taking place. The important Critical Design Review has to be performed end of 2016 to allow start of the manufacturing phase in 2017. Activities in the frame of certification have to be monitored and supported (e.g. setting up of test-pyramid) and the start of the manufacturing phase has to be accompanied. (AH-D)

For the **WP B-1.2** (More affordable composite structures) during 2016 the material and process selection will be completed including some manufacturing trials. In parallel, a preliminary sizing of the wing box will be developed. For usage thermoplastics in secondary structures, activities in 2016 will be focused on testing and verification. For 2017, activities are related to a design and manufacturing of precise thermoplastic parts and development of effective joining and mounting methods (SAT).

For the **WP B-1.3** (More efficient Wing technologies) the selected concept for morphing winglets will be developed to achieve a final design during 2017 and start the manufacturing. The highly integrated actuation system to control surface tabs with EMAs will start its development, with the target to start testing and integration phase at the end of 2017. This will be closely linked with the activities started by the two CPs (CASA).

The smart repair patch will be further developed, considering an integrated and synergetic SHM approach. The component will be designed and manufactured (FhG).

For the **WP B-1.4** (Flow & shape control) development of the Loads Alleviation and morphing leading edge will spread all along the 2016/17 period, with the aim to start testing and integration phase at the end of 2017 (CASA).

Regarding morphing several models will be further developed, investigated and downselected. The final result will be frozen with all necessary drawings ready for manufacturing. Fluidic actuators for AFC will be further developed and a first prototype will be manufactured and tested. Morphing activities will be supported by partners through CfP. (FhG)

Technology Stream B-2: Optimized high lift configurations

For the **WP B-2.1** (High wing / large Tprop nacelle configuration) during this period the development of the engine mounting and cowling will be performed considering interface requirements from the selected Nacelle. In addition, integration of ice protection based on heat transport devices (Loop Heat pipes) into the engine air intake will be concluded (CASA).

For the **WP B-2.2** (High lift wing) the selected concept for wing box will continue its development with the aim to achieve a final design during 2017 and start the manufacturing of

its components. The highly integrated actuation system to control Flaps with EMAs will start its development, with the target to start testing and integration phase at the end of 2017. This will be closely linked with the continuation of activities started by the Core Partners (CASA).

For SAT, activities in 2016/2017 will be mainly provided by Core partner. During 2016 the material and process selection will be completed. The activity will also include some manufacturing trials to support the selection. In parallel in 2016/2017 a preliminary sizing of the wing box will be developed. For usage thermoplastics in secondary structures of small aircraft, activities in 2016 will focus on testing and verification of thermo-mechanical properties of selected thermoplastic materials. The activities planned for 2017 are related to a design and manufacturing of precise thermoplastic parts and development of effective joining and mounting methods.

Technology Stream B-3: Advanced integrated structures

For the **WP B-3.1** (Advanced integration of system in nacelle) consolidation of the Nacelle Integrated systems requirements for the design, manufacturing, assembling, maintenance and repair has been done. Design of Test articles for composite materials and acoustic treatment technologies with start of demonstrator manufacturing will be carried out. (ALA)

For the **WP B-3.2** (All electrical wing) the highly integrated actuation system based on EMAs to control aileron and spoiler will continue the development phase, with the target to start testing and integration phase at the end of 2017. The integrated electrical distribution, HVDC (High Voltage Direct Current), selected will continue its development to achieve a final design during 2017. In addition, for SATCOM and Ice protection both embedded in the structure, the design will be concluded (CASA).

The smart hybrid ice-protection system will be further enhanced and electro-thermal simulation will be further optimized. A CDR will be performed for a frozen design of the ice-protection system ready for manufacturing and integration. Also, for the network for power supply and information system for AFC a preliminary design (PDR) will be performed. (FhG)

For the **WP B-3.3** (Advanced integrated cockpit) the target for this period is to have a design frozen to start manufacturing at the end of 2017. In addition, a Structural Health Monitoring System (SHMS) will start the development phase. The aim of this phase is to reach a level of maturity that allows starting test and integration phase at the end of 2017. All this will be closely linked with the continuation of activities started by the Core Partners (CASA).

In the frame of this WP, four projects are launched with the aim to define new innovative process such as: New Structural bonded repair of monolithic composite airframe, On line NDT, New Enhanced composite material and Netshape composite structure. (AIB)

Also first numerical results of simulation of different materials subjected to extreme conditions will be delivered (including bird-strike and hail / debris impact and lightning strike) (FhG)

For the **WP B-3.4** (More affordable small A/C manufacturing) the main mission will be cooperation with CfP partner selected on development, implication and testing of the orientation system and simplified programming system for robotic hand. At the end of 2017, works on platform –hand –accessories integration and first programming and testing will start. In 2017, the activities related to development of the joining methods will continue. Simultaneously, development of the sizing methodology for analytical prediction of the connection behavior will be initiated. At the beginning of 2016 suitable shapes of sheet metal flange embossment from shape variants will be selected.

In addition, at the end of 2017, work on design of the advanced experimental assembly will start. (SAT)

For the **WP B-3.6** (New materials and manufacturing) the activities dealing with technologies related to eco-efficient factories, assisted composite manufacturing, future leakage identification systems, integration of testing systems on iDMU and automated testing technologies will spread with the aim to achieve a sufficient TRL to be applied for the different demonstrators (CASA).

Specimen of laser sintered material will be manufactured and tested. Methodologies for local composite reinforcement via innovative fibre placement technology will be also investigated. Choice and evaluation of specific CrVI-free anodizing processes depending on designated industrial use will be performed. (FhG)

Technology Stream B-4: Advanced fuselage

For the **WP B-4.1** (Rotor-less Tail for Fast Rotorcraft), during 2016 the Detailed Design phase will be carried out by AHE and its CP and will finish with a CDR. In parallel to the detailed design activities, it will be performed the development and delivery of Prototype manufacturing moulds for every single part and the assembly tooling. During 2017 the Assembly activities will be developed also.

For the **WP B-4.2** (Pressurized Fuselage for Fast Rotorcraft), in 2016 AW shall complete the requirements definition for the pressurized fuselage for the front, centre and aft sections. This activity will lead to the systems requirement review (SRR) to take place in 2016. Subsequently AW and Partners shall perform preliminary design of the aforementioned segments to include technology trade-studies, manufacturing planning, tooling definition, test planning and infrastructure planning. The culmination of these activities will lead to a preliminary design review (PDR).

For the **WP B-4.3** (More affordable composite fuselage), the "Design Against Distortion" will be studied. In the context of part distortion prediction, the activities will be focused on topology optimisation accounting for distortion and shape and lay-up optimisation accounting for distortion (AIB).

In addition, election of methodologies and technologies for NDI/SHM, repair, maintenance, reducing of environmental impact, low cost manufacturing and assembling; consolidation of

pilot fabrication facilities requirements for fuselage components manufacturing; design and manufacturing of coupons and element, then design of sub-components (ALA).

Cabin acoustic performances will be further improved after preliminary analysis of vibration and noise source/paths and acoustic characteristics (FhG).

For the **WP B-4.4** (Affordable low weight, human centered cabin), activities regarding composite material and cabin comfort and environment will further conducted. Local (seat environment) air-quality analysis (temperature and humidity) and conditioning will be performed. Associated technologies and controls for integration in new cabin layouts will be developed. Cabin acoustic performances will be further improved. Active methodologies will be employed. Structural integrity will be investigated by means of SHM methodologies: Optical fibres and PZT sensors will be integrated after sensor network design and signal characterisation. (FhG)

In addition, definition of main cabin items requirements; definition and development of materials/process for cabin interiors; preliminary definition of small scale test for the mechanical/physical/chemical characterization. Definition of main a/c interfaces; optimization of N&V treatments; manufacturing of materials coupon elements and the small-medium test campaign for green materials characterization; definition of virtual platform for cabin interiors (ALA).

Main AIRFRAME Milestones

High Performance & Energy Efficiency (HPE) activity line

- WP A-1.1: Choice of concepts for more detailed studies (December 2016) DAv
- WP A-1.2.1 TRL3 summary on identified UHBR integration technologies (November 2016) AIB
- WP A1.2.1 Pre-TRL4 summary on identified UHBR integration technologies (November 2017) AIB
- WP A-1.2.2 Pre-TRL3 summary on route to economic viability technologies (November 2016) AIB
- WP A-1.2.2 TRL3 summary on route to economic viability technologies (November 2017) AIB
- WP A1.2.2 Pre-TRL3 summary on route to economic viability integrated rear end (November 2016) AIB
- WP A1.2.2 TRL3 summary on route to economic viability integrated rear end (November 2017) AIB
- WP A-1.3: Definition of the a/c architecture 2017 studies (Dec. 2016) DAv
- WP A-2.1: CDR of the BJ laminar nacelle demonstrator DAv/CP
- WP A-2.1: Flight test for the BJ laminar nacelle DAv/CP
- WP A-2.2: Wind tunnel test object manufactured (mid 2016) SAAB
- WP A-2.2: Freeze design and materials for anti- and deicing system (mid 2017) SAAB
- WP A-2.2: Aircraft ready for flight test (November 2016) AIB
- WP A-2.3: Flight test performed with NLF HTP, investigating operational limits (mid 2016) AIB

- WP A-3.1: PDR, CDR of the BJ wing root box demonstrator
- WP A-3.3: PDR, CDR of the BJ fuselage wing box demonstrator
- WP A-3.1: Aileron tooling concept demonstrated on a technology demonstrator level (late 2016) SAAB
- WP A-3.1: PDR Aileron concept (late 2017) SAAB
- WP A-3.1: TRL Reviews (TRL4-6) AIB
- WP A-3.3: Freeze design and material for AM demonstrator (late 2016) SAAB
- WP A-3.3: Small level demonstrations of methods/technologies to be used on door demonstrator (2017) SAAB
- WP A-3.3: PDR Door concept (late 2017)- SAAB
- WP A-3.4: End of technology trade-off for green technologies DAv
- WP A-4.1: CDR, TRR for WTT of wing leading edge with mixed energy thermal ice protection system DAv
- WP A-4.2: Flight tests for vibration control for business jet application DAv
- WP A-4.2 Gust load alleviation means for single aisle aircraft, TRL5 (December 2016) AIB
- WP A-5.2: PDR, CDR of the cabin systems evaluation bench DAv

High Versatility and Cost Efficiency (HVC)

- WP B-1.1: PDR/CDR for Wing Structure and ailerons AH
- WP B-1.2: Wing design concept and preliminary sizing SAT
- WP B-1.3: PDR/CDR for EMA actuation and winglet morphing CASA
- WP B-1.4: PDR/CDR Loads alleviation and morphing leading edge CASA
- WP B-1.4: First actuator prototype (Q3 2017) FhG
- WP B-2.1: PDR/CDR Engine mount and cowling and LHP ice protection CASA
- WP B-2.2: PDR/CDR Flap actuation and wing box CASA
- WP B-2.2: Preliminary design of the demonstration and high lift design SAT
- WP B-3.1 Test articles for Nacelle composite materials and acoustic treatment PDR/CDR ALA
- WP B-3.2 Design of the IPS (Q4 2017) FhG
- WP B-3.3 Lightning strike simulation concept (Q2 2017) FhG
- WP B-3.4 Production of first part with embossed flange SAT
- WP B-3.6 Prototypes manufacturing (Q4 2017) FhG
- WP B-4.1: PDR/CDR for LifeRCraft Rotorless Tail AH-E
- WP B-4.2: SRR/PDR for Pressurized Fuselage AW-SpA
- WP B-4.3: Design & Development of SHM and LM (Q4 2017) FhG
- WP B-4.3: Defined HPC based NDI/SHM platform architecture for fuselage design ALA)
- WP B-4.4: Definition of cabin interiors HCDA (Human Centred Design Approach) with relevant Innovative Technologies (Acoustic and green material) for regional aircraft ALA
- Main AIRFRAME Deliverables
- High Performance & Energy Efficiency (HPE) activity line
- WP A-0.2: Document with aircraft definition. This aircraft is defined by integration of innovative technologies from other WP as laminar nacelle or optimal engine integration on rear fuselage (December 2016) DAv

- WP A-1.1: Document with definition of conceptual designs for optimal engine integration on rear fuselage (December 2016) DAv
- WP A-1.3: Document with one aircraft definition (novel high-efficiency configurations) (December 2017) DAv
- WP A-2.1: Synthesis report on the BJ laminar nacelle DAv
- WP A-2.2: Wind tunnel test results from testing of reference wing profile object (late 2016) SAAB
- WP A-2.2: Ice wind tunnel test results (late 2017) SAAB
- WP A-2.2: Tooling plan & supply chain support plan (Nov. 2016) AIB
- WP A-2.2: Post laminar wing plan (May 2017) AIB
- WP A-2.3: Flight-test validation results for structural concept of leading edge for NLF HTP AIB
- WP A-3.1: PDR, CDR reports of the BJ wing root box demonstrator DAv
- WP A-3.1: PDR Aileron concept late 2017 SAAB
- WP A-3.1: Feasibility assessment of ultra-efficient integrated adaptive wing Annual Progress reports AIB
- WP A-3.3: PDR, CDR reports of the BJ fuselage wing box demonstrator DAv
- WP A-3.3: Manufacture of AM demonstrator late 2017 SAAB
- WP A-3.3: PDR Door concept late 2017 SAAB
- WP A-3.4: Green technologies trade-off report DAv
- WP A-4.1: TRL 6 validation of wing leading edge with mixed energy thermal ice protection system DAv
- WP A-4.2: TRL 6 validation of vibration control for business jet application DAv
- WP A-5.2: PDR, CDR reports of the cabin systems evaluation bench DAv

High Versatility and Cost Efficiency (HVC)

- WP B-1.1: PDR/CDR for Wing Structure and ailerons report AH
- WP B-1.2: Wing design concept and preliminary sizing SAT
- WP B-1.2: Production process design and simulation SAT
- WP B-1.3: PDR/CDR EMA actuation and winglet morphing reports CASA
- WP B-1.4: PDR/CDR Loads alleviation and morphing leading edge reports CASA
- WP B-1.4: Final design and CFD/CAA results (Q4 2017) FhG
- WP B-2.1: PDR/CDR Engine mount and cowling and LHP ice reports CASA
- WP B-2.2: PDR/CDR Flap actuation and wing box reports CASA
- WP B-2.2: Preliminary design of the demonstration and high lift design SAT
- WP B-3.1: Nacelle composite materials and acoustic treatment specification requirements ALA
- WP B-3.2 Report of detailed design of the IPS (Q3 2017) FhG
- WP B-3.4 Simplified programming system for robotic hand SAT
- WP B-3.4 Progress report detailing the results of numerical and experimental investigations (Q2 2017) FhG
- WP B-3.6 Progress report on design process and numerical analysis for a generic component under dynamic load (Q4 2017) FhG
- WP B-4.1 PDR/CDR of the Rotorless Tail reports AH-E
- WP B-4.2 SRR Pressurized Fuselage reports AW-SpA
- WP B-4.3: Development of Actuator (Q4 2017) FhG

- WP B-4.3: Design and development of SHM and LM (Q4 2017) FhG
- WP B-4.3: Drawings and CAD Models of sub-components including sensors locations - ALA
- WP B-4.4: Multifunctional regional Interior Cabin systems innovative technologies and Cabin System Specification ALA

Nr	Leaders	Description of activities
1	Dassault Aviation	The main Dassault Aviation activity is focused on the design of the composite wing root box demonstrator with definition of manufacturing tools and of partial tests. For the fuselafe wing bos demonstrator a trade-off will be carried out between the composite and aluminium alloy concepts. Other activity will consist in preparation and initiation of activity related to novel certification process, advanced laminarity and novel control. A fonctional analysis of the business jet cabin will be carried out to prepare the future activity on the office centered cabin.
2	Saab	Saabs activities in ITD Airframe will focus on three important WPs in TS2 and TS3. The activities will mainly be devoted to definition of the demonstrators and technology development needed to meet the technology readiness level. Technology development to be started will focus on further development of the novel NLF panel tools and fixtures for advanced manufacturing of high quality surfaces, definition of a test section for a multifunctional leading edge structure, definition of a highly integrated composite aileron demonstrator and definition of a large door structure to demonstrate design for manufacturing technologies, assembly and additive manufacturing.
3	Fraunhofer	The start will focus on the definition of requirements and specifications, along with the industrial partners, for the technology development foreseen. Further, activities like Structural Health Monitoring, enhanced high lift surfaces (morphing concepts for leading edge and specific material application, actuators for active flow control, CFD and CAA,), ice-protection, active acoustics for cabin applications, composite enhancement considering fatigue properties and impact/lightning simulation, laser sintering and eco friendly anodising process will be developed considering current and future TRL. All this with the objective of improving their ecolonomic impact by a tight cooperation with Eco-design TA.
5	Airbus SAS	Identification of candidates technologies enabling UHBR Engine efficient integration into the Aircraft. Mature technology candidates enabling a viable CROR Aircraft up to TRL2.
9	Airbus Defence and	The activities in HVCE Airframe will be devoted to the

List of Leaders and participating affiliates

CS-GB-2015-09-24 Doc8 Amendment nr. 1 WP 2015-2017

Nr	Leaders	Description of activities
	Space S.A.U. (EADS CASA)	conceptual and preliminary phases of the different technologies to be developed in CS2, using conceptual design information from RA IADP. Technologies to be started will be OOA external wing box, adaptative winglet, multifunctional flap, more electrical wing and more efficient/ green manufacturing techniques. In addition management of Airframe HVCE part.
11	Alenia Aermacchi	Activities will be devoted to the definition of preliminary requirements of advanced methodologies and technologies addressed to fuselage structures, to the integration of systems in nacelle and to the definition of key cabin drivers for passenger/crew and wellbeing in the cabin of regional aircraft. A preliminary concept design for fuselage and nacelle will be developed. For cabin, small-scale test activities on samples will be executed. Preliminary requirements of pilot fabrication facilities will be also defined.
12	Piaggio Aero	Managemet of SAT activities incl. CfP. Configuration of ref. SAT A/C. Material & Process Selection Low Cost Composite. Innovative high lift device for SAT trade-off and selection.
13	Evektor	Management of SAT activities incl. CfP. Configuration of ref. SAT A/C. Material & Process Selection Low Cost Composite. Innovative high lift device for SAT trade-off and selection. Definition of requirements and trade off studies in Cabin comfort topic.
14	AgustaWestland S.p.A.	Development of complementary airframe and structural concepts and architectures for a next generation of civil tiltrotor, in coordination with AW Ltd and in liaison with FRC IADP requirements, with a view to engage core partners and partners.
15	AgustaWestland Ltd.	Development of complementary airframe and structural concepts and architectures for a next generation of civil tiltrotor, in coordination with AW SpA and in liaison with FRC IADP requirements, with a view to engage core partners and partners.

N	Ir Participating affiliates	Description of activities
4	Airbus Operatio	6 6
	SAS	Engine efficient integration into the Aircraft.
		Mature technology candidates enabling a viable CROR
		Aircraft up to TRL2.
		Plan, prepare and perform for laminar outer wing, the removal
		of existing wing, the laminar outer wing join up and wing
		systems and flight test instrumentation equipping.
		Demonstration of benefits, drawbacks and showstoppers of a
		wing with high aspect ratio and flexibility. This includes
		integrated overall design & analysis, structural design and
		manufacturing concepts to evidence the feasibility of an highly

Nr	Participating affiliates	Description of activities
		efficient adaptive wing with a realistic industrial business case. Studies of active winglet for load control purposes. Transfer of SARISTU AS03 outcome from regional A/C reference towards large pasenger A/C solution in terms of future industrialisation.
4a	Airbus Group SAS	Contribution to the identification of candidates technologies enabling UHBR Engine efficient integration into the Aircraft. Contribution to mature technology candidates enabling a viable CROR Aircraft up to TRL2. Definition of business case (reference aircraft, list of requirements), first system layouts for integrated solutions and analysis for multifunctional fluidic trailing edge and multifunctional morphing trailing edge.
6	Airbus Operations Ltd	Mature technology candidates enabling a viable CROR Aircraft up to TRL2. Plan, prepare and perform for laminar outer wing, the removal of existing wing, the laminar outer wing join up and wing systems and flight test instrumentation equipping.
7	Airbus Operations SL	Mature technology candidates enabling a viable CROR Aircraft up to TRL2. Ground testing of modified natural laminar leading edge (LE) on horizontal tail plane (HTP), assembly and filler application. This ground test is a pre-test for the subsequent flight test. Furthermores studies on new HTP LE structure concepts.
8	Airbus Operations Gmbh	Identification of candidates technologies enabling UHBR Engine efficient integration into the Aircraft. Mature technology candidates enabling a viable CROR Aircraft up to TRL2. Participation to execution of project multifunctional fluidic trailing edge and multifunctional morphing trailing edge, supporting the consortium with specification of industrial aspects. Plan, prepare and perform for laminar outer wing, the removal of existing wing, the laminar outer wing join up and wing systems and flight test instrumentation equipping. Ground testing of modified natural laminar leading edge (LE) on horizontal tail plane (HTP), assembly and filler application. This ground test is a pre-test for the subsequent flight test. Start of requirements definition for the Human Centred Cabin such as user groups, human factors, use cases, potential restrictions, safety and security analysis. Start of scope and objectives definition of the project "Immersive Cabin Services" together with batch of core partners.
10	Airbus Helicopters España	AH-E will concentrate in HCVE Airframe on the conceptual and preliminary design of the rotor-less tail for a compound rotorcraft based on and closely linked to the conceptual design stemming from IADP FRC. AHE will as well manage

Nr	Participating affiliates	Description of activities
		thelaunching of a couple of CfP for the second or third wave.
13a	Evektor Aeroteknik	Production of coupons, subassemblies and prototypes.
14a	PZL-Swidnik SA	Supporting activities foreseen to AW SpA and AW Ltd on airframe and structures topics, following general architecture requirements.
16	Airbus Helicopters Deutschland GmbH	AH-D will concentrate in HCVE Airframe on the conceptual and preliminary design of the wing for a compound rotorcraft based on and closely linked to the conceptual design stemming from IADP FRC. AHD will as well manage several topics for CfP like windscreens and doors for the compound rotorcraft and possibly further topics.

9.5. ITD ENGINES

As defined in Clean Sky, the objective of the Sustainable and Green Engines (SAGE) is to build and test five engine ground demonstrators covering all the civil market. The goals aim at validating to TRL 6 a 15% reduction in CO_2 compared to 2000 baseline, a 60% reduction in NO_X and a 6dB noise reduction. This is roughly 75% of the ACARE objectives. Whereas some activities were delayed for the Open Rotor programme for example, the bulk of SAGE objectives remain on track.

Clean Sky 2 will build on the success of SAGE to validate more radical engine architectures to a position where their market acceptability is not determined by technology readiness. The platforms or demonstrators of these engines architectures can be summarized as below:

- Open Rotor Flight Test, 2014-2021: a second version of a Geared Open Rotor demonstrator carrying on *Clean Sky* SAGE 2 achievements and aimed at validating TRL 6;
- Ultra High Propulsive Efficiency (UHPE) demonstrator addressing Short / Medium Range aircraft market, 2014-2021: design, development and ground test of a propulsion system demonstrator to validate the low pressure modules and nacelle technology bricks;
- Business aviation / short-range regional Turboprop Demonstrator, 2014-2019: design, development and ground testing of a new turboprop engine demonstrator in the 1800-2000 shaft horse power class;
- Advanced Geared Engine Configuration, 2015-2020: design, development and ground testing of a new demonstrator to validate key enablers to reduce CO₂ emissions and noise as well as engine mass;
- Very High Bypass Ratio (VHBR) Middle of Market Turbofan technology, 2014-2021: development and demonstration of technologies in each area to deliver validated powerplant systems matured for implementation in full engine systems;
- VHBR Large Turbofan demonstrator, 2014-2019: design, development, ground and flight test of an engine to demonstrate key technologies at a scale suitable for large engines;
- The Small Aero-Engine Demonstration projects related to Small air Transport (SAT) will focus on small fixed-wing aircraft in the general aviation domain and their powerplant solutions, spanning from piston/diesel engines to small turboprop engines.

Description of activities 2015

Work Package 1 – Open Rotor flight Test (Snecma)

Please note that WP1 - Open Rotor flight Test (Snecma) activities, deliverables and milestones 2015 are included in Platform 1 of LPA IAPD.

During 2015 only WP 1.1 (Propulsion System Integration), WP 1.2 (Modules Adaptation or Modifications) and WP 1.3 (Systems and Controls Development) will be active.

The analysis of gap between Ground Test Demonstrator (GTD) status and Flight Test Demonstrator (FTD) specifications will be performed, including control system requirements (control laws, engine and fire protections, etc). After airworthiness analysis and taking into account previous studies, it will be decided what non flight-able parts from SAGE 2 GTD propeller module will have to be re-designed. It is foreseen some nacelle components will be new or adapted to the FTD (air intake, gas generator dressing, engine mounts...) as well as some systems components (accessories gearbox, starter, oil modules...). The Preliminary Design Phase for the modified modules, including the impact on overall engine behaviour (integration, installation...) will start mid-2015 and will be completed in 1st quarter of 2017.

Work Package 2 – Ultra High Propulsive Efficiency (UHPE) Demonstrator for Short / Medium Range aircraft (Snecma)

In 2015 a preferred candidate to power the Short / Medium Range aeronautic transport will be selected to give rise to the choice of the UHBR demonstrator concept/architecture in 2016. The selection process will include the check of sufficient technology readiness level to allow ground test at the scheduled date in Clean Sky 2 and then to enter in service within 2025-2030.

Work Package 3 – Business Aviation / Short Range Regional TP Demonstrator (Turbomeca)

WP03 is split into 6 subprojects: Integration of the propulsion system, Core engine adaptation for turboprop usage, Gear box module, Propeller, Air intake & Nacelle, Innovative accessories and equipments.

2015 will be dedicated to the preliminary design of the whole Integrated Power Plant System (IPPS). At the end of 2015, the architecture of the IPPS will have been selected and the specifications of each subsystem will be available. Management activities will consist in participating to Steering Committees, interfacing with the IADP (Rotorcraft, RA) and SAT. The first Calls for Proposals will be issued.

Work Package 4 – Adv. Geared Engine Configuration (HPC-LPT) (MTU)

Key objectives of the activities in 2015 are the definition and preparation of the entire programme.

The conceptual design studies will be continued for Engine Demo and Rigs under the assumptions of the preselected technologies. Main focus are on the materials and manufacturing technologies and further design features as the main contributors to meet the overall Clean Sky 2 objectives and achievements. A concept review will be performed end of 2015.

Further activities will be launched to support the core partner selection process in the first 2 waves as well as the first call of call for proposals

Work Package 5 – VHBR – Middle of Market Technology (Rolls-Royce)

Throughout the course of the programme, work package 5 will demonstrate a range of underlying technologies necessary for very high bypass ratio (VHBR) engines in all markets, although focusing on Middle of Market short range aircraft. A series of design studies and rig tests will deliver TRL4-5 for each technology in 2018, feeding full system demonstration in other programmes.

The programme will continue to accelerate through 2015, where all required technologies will achieve Concept design review, bench and rig verification will start, and preparations begin for the manufacture of long lead-time hardware to support delivery to WP6 in 2018.

Work Package 6 – VHBR – Large Turbofan Demonstrator (Rolls-Royce)

Work package 6 targets the extension of Very High Bypass Ratio technologies to large engines for the long range airliner market. Building on the technology validation delivered by WP5, the project will develop these for higher power engines and ultimately demonstrate the technology at full system level in ground and flight test in order to achieve TRL 6 in 2019 in preparation for the next generation of wide body airliners.

In 2015, an initial study into modifications required to test facilities and flight test aircraft to support the demonstrator will be undertaken.

Progress will accelerate significantly through 2015, when the preliminary design will continue, and provisions are made to begin manufacture and procurement of long-lead time items which will be required to be delivered to stores for engine test in 2018. Tools, instrumentation, and methods to support the verification programme will be reviewed alongside functional modelling of the engine to support the technical evaluation program.

Work Package 7 – Small Aircraft Engine Demonstrator

Work Package 7 relates to Small Air Transport (SAT) and will focus on small fixed-wing aircraft in the general aviation domain, and their power-plant solutions spanning from piston/diesel engines to small turboprop engines. This area in the Engines ITD will focus on light weight and fuel efficient diesel engines and on turbine activities with power range suitable for general aviation.

Please refer to SAT chapter for more details.

Key Engine ITD Deliverables

WP1 – Open Rotor Flight Test

Please note that WP1 - Open Rotor flight Test (Snecma) activities, deliverables and milestones 2015 are included in Platform 1 of LPA IAPD.

- Gaps between GTD status and FTD specifications
- List of SAGE 2 GTD parts to re-designed / adapted incl. objectives

<u>WP2 – Ultra High Propulsive Efficiency (UHPE) Demonstrator for Short / Medium Range</u> <u>Aircraft (Snecma)</u>

• Report on UHPE concept studies to feed ground test demo concept study in 2016

WP3 - Business aviation / short range Regional TP Demonstrator

- Call for Core Partners available: PGB/AGB,
- Call for Core Partners available: Propeller and pitch control system
- IPPS Architecture & Specification
- Minutes of Design Review

WP4 – Adv. Geared Engine Configuration (HPC-LPT)

- Minutes of Interims Concept Review
- Preliminary Module Descriptions
- Minutes of Concept Review

WP5 – VHBR – Middle of Market Technology

- Technical requirements documentation for VHBR technologies issued
- Scope of work defined: Low speed fan system & Structural Technology
- Scope of work defined: High speed LP Turbine

WP6 – VHBR – Large Turbofan Demonstrator

Technical requirements documentation for VHBR demonstrator issued

WP7 - Small Aircraft Engine Demonstrator

- Turbine engine content to be defined following CP selection
- Engine architectures Analysis
- Engine Final design
- Endurances analysis

Key Engine ITD Milestones

WP1 – Open Rotor Flight Test

Please note that WP1 - Open Rotor flight Test (Snecma) activities, deliverables and milestones 2015 are included in Platform 1 of LPA IAPD.

• First conclusion of airworthiness and FTD specifications studies

<u>WP2 – Ultra High Propulsive Efficiency (UHPE) Demonstrator for Short / Medium Range</u> <u>Aircraft</u>

• UHPE concept selection to give rise to UHBR ground demo

WP3 - Business aviation / short range Regional TP Demonstrator

PDR

WP4 - Adv. Geared Engine Configuration (HPC-LPT)

- Interims Conceptual Design Review
- Conceptual Design Review

WP5 – VHBR – Middle of Market Technology

Concept Reviews for VHBR technologies complete

<u>WP6 – VHBR – Large Turbofan Demonstrator</u>

Concept Reviews for VHBR technologies complete

WP7 – Small Aircraft Engine Demonstrator

- Diesel Engine road map with partners
- Prototype Test Cell First Run
- Engine Installed First Run (Ground)
- First Flight

Implementation

The activities in the Engines ITD will be performed following the general principles of the Clean Sky 2 membership and participation.

Safran, Rolls-Royce and MTU, as the ITD Leaders, will perform the main activities related to the technology development and demonstration in the ITD. Significant part of the work will be performed by Core Partners, supporting the ITD leader in its activities. Finally, another part of the activities will be performed by Partners through Calls for Proposals for dedicated tasks. Safran, Rolls-Royce and MTU, as the ITD Leaders, will sign the one Grant Agreement for Members (GAM) in order to perform the work. This GAM will cover all the work of the Members in this ITD. The Core Partners are selected through open Calls for Core Partners and the retained applicants will accede to the existing Grant Agreement for Members. Partners will be selected at a later stage through Calls for Proposals and will be signing the Grant Agreement for Partners. They will be linked to the ITD activities through the Coordination Agreement.

Description of activities 2016-2017

Work Package 1 – Open Rotor flight Test (Snecma)

Included in Platform 1 of LPA IAPD.

 Work Package 2 – Ultra High Propulsive Efficiency (UHPE) Demonstrator for Short / Medium Range aircraft (Snecma)

In 2016 and 2017, Snecma will continue to manage WP2 Programme and Project, extending the organization set in 2014 and 2015 in order to integrate the new core partners and CfP Partners and to optimize overall progress rate of the UHPE demo project.

Demo Architecture and Integration

Preliminary Studies of UHPE Demo

Preliminary studies will be performed in 2016 in order to choose a demo concept adequate to mature UHPE concept, using an existing HP core and including nacelle aspects, taking into account the whole perimeter of the Integrated Power Plant System .This study will lead to the issuance of UHPE Demo specifications expected on Q4 2016 .Then preliminary design of the UHPE demo will be performed allowing to hold Preliminary Design Review by the end of 2017. This activity will include integration studies such as performance, preliminary layout, thermal and dynamic evaluations.

Demo Modules

Preliminary Design of UHPE Demo Modules

On the basis of UHPE Demo specifications, preliminary design of UHPE Demo Modules will be performed in 2017 allowing to hold Preliminary Design Review of the modules by the end of 2017.

Core Partner activities

In 2016 and 2017, several Modules of the UHPE Demo will be preliminary designed by Core Partners.

The following core partner packages are expected to be fully incorporated into the Snecma UHPE programme in 2016 and 2017 as a result of Core Partner Call Wave 1 submitted in 2014:

CS-GB-2015-09-24 Doc8 Amendment nr. 1 WP 2015-2017

- *JTI-CS2-CPW-ENG-01-01*: Low Pressure Turbine Rear Frame and Low Pressure Spool Shaft for Ultra High Propulsive Efficiency (UHPE) Demonstrator for Short / Medium Range aircraft
- *JTI-CS2-CPW-ENG-01-02:* Power GearBox (PGB) for Ultra High Propulsive Efficiency (UHPE) Demonstrator for Short / Medium Range aircraft

Two other core partner topics have been proposed by Snecma in Q4 2014 in the frame of Core Partner Call Wave 2: Turbine Vane Frame and Intermediate Centre Frame for Ultra High Propulsive Efficiency (UHPE) Demonstrator. They are expected to result in an accession of selected core partners beginning of 2016, allowing the implementation of the associated tasks in 2016 and 2017.

 Work Package 3 – Business Aviation / Short Range Regional TP Demonstrator (Turbomeca)

Development of the Integrated Power Plant System demonstrator Finalization of the subsystems specifications

The Integrated Power Plant System specification will be made available in 2015. Based on this document, each subsystem will be analysed and specification will be issued. It is expected to close the specification activities by 2016 in order to start detailed design of IPPS components.

Detailed design of each subsystem

The various components of the IPPS will be designed. As far as the core engine is concerned, the activities will concentrate on the exhaust, the combustor and the turbine. The controls for both engine and propellers will be developed as well. A new propeller is expected to be studied during the programme, to be tested on the TP engine ground test facility. The power gear box and accessory gear box detailed design will be addressed during this phase.

Start of manufacturing of parts for the demonstration

The detailed design phase is expected to be completed by end of 2016 in order to launch the phase for components manufacturing.

Start of the test preparation activities

In parallel to the component manufacturing phase, the activity dedicated to the test preparation will start. In particular, an upgrade of the Turboprop ground test facility is necessary. The test programme will be prepared in accordance to the technological objectives of the demonstration.

Core Partner activities

The core partner activities are expected to start as early as possible in 2016 in order not to compromise the demonstration time schedule.

One core partner will focus on the Power & Accessory Gear Box detailed design, manufacturing and partial testing.

The second core partner will develop state-of-the art propeller hardware & controls.

• Work Package 4 – Adv. Geared Engine Configuration (HPC-LPT) (MTU)

WP4 effort in 2016 and 2017 is threefold.

Maintenance and update of the WP4 notional engine concept:

- Review of assumptions like engine installation, weight and SFC requirements, etc, that have been made with respect to aircraft and engine market needs
- Review of assumptions like TRL maturation, schedule, budgets, that have been made for required advanced component technology level, especially with respect to the feedback coming from the technology development projects
- Update of the notional engine concept and the derived requirements for the technology roadmaps and the technology demonstration vehicles

Development, procurement and test execution of the build 1 of the modular compressor rig

- Execution of the technology projects connected to the integrated compression system design
- Completion of the detailed design phase (production release)
- Procurement of the test hardware
- Test preparation and execution

Development of the engine demonstrator

- Execution of the technology projects connected to the integrated expansion and exhaust system design
- Start of the detailed design phase for the engine demo
- Start of the test preparation activities

Core partner packages

Based on a reference engine concept representing the next generation of geared fan engines, MTU intends to develop and validate together with its core partners technologies for an engine compression system and an engine exhaust system with significantly improved operational performance parameters.

After successful integration of the Core Partner in 2015 the following CP work packages are expected to be fully incorporated into the Engine ITD WP4 programme and support the defined milestones and deliverables in 2016 and 2017:

JTI-CS2-2014-CPW01-ENG-02-01

CS-GB-2015-09-24 Doc8 Amendment nr. 1 WP 2015-2017

Aerodynamic Design and Testing of advanced Geared Fan Engine Modules

The core Partner is expected to:

- develop multidisciplinary tools
- design of sub modules using multidisciplinary tools
- design and procure, or adapt a test-bed and perform testing
- provide data Reduction and Analysis

JTI-CS2-2014-CPW01-ENG-02-02

LPC, ICD and TEC development for next generation geared fan engine

The Core Partner is expected to:

- develop and provide LPC Backend and ICD H/W
- develop and provide a Turbine Exit Casing and Mixer

• Work Package 5 – VHBR – Middle of Market Technology (Rolls-Royce)

Throughout the course of the programme, work package 5 will demonstrate a range of underlying technologies necessary for very high bypass ratio (VHBR) engines in all markets, although focusing on Middle of Market short range aircraft. A series of design studies and rig tests will deliver TRL4-5 for each technology in 2018, feeding full system demonstration in other programmes.

With regards to the Power GearBox, 2016 and 2017 will see the integration of the PGB system funded under LuFO into the whole engine design (RR UK).

On the Nacelle side, the development of Noise amplitude assessment and aerodynamic methods for variable area nozzle (VAN) concepts will take place in 2015-2017 (RR UK). The development of aerodynamic methods for VAN concepts to TRL 4, as well as the development of Thrust Reverser Unit aerodynamic assessment method towards TRL 4 will both be managed by RR Deutschland during the same period. The VAN concept progression up the TRL scale towards TRL 3 will also be ensured and will be managed by both RR UK and RR DE.

The 2^{nd} Generation TiAl material technology development will continue to TRL3, from MatCap1 towards MatCap2, and MCRL 3 in 2016, and TRL4, MatCap2 and MCRL4 in 2017⁶. This will be through alloy development, materials testing and casting / manufacturing trials, managed by RR UK.

CS-GB-2015-09-24 Doc8 Amendment nr. 1 WP 2015-2017

⁶ MatCap = Materials Capability Acquisition Panel; MatCap1 – Concepts proposed with evidence from literature, supplier sata/information

MatCap2 – Formal Requirements Definition Statement defined, agreed property targets, cost and timescales. MCRL = Manufacturing Capability Readiness Level; MCRL3 – Experimental proof of concept. MCRL4 – Process validated in lab using representative development equipment

Core partner packages

The following core partner packages are expected to be fully incorporated into the work plan in 2016 and 2017:

JTI-CS2-2014-CPW01-ENG-03-01 VHBR Engine - IP Turbine Technology

IP Turbine Technology for UltraFan

The Core Partner would be expected to be on contract within 2015 and as such would be expected to be participating fully in the UltraFan programme.

The Core Partner will be expected to support the milestones and deliverables that were defined in the original call and also provide strategic input to the UltraFan programme. There are some key activities around the IPT rig in addition to the definition of the turbine sufficient for the key design reviews that will occur in 2016 and 2017.

JTI-CS2-2014-CPW01-ENG-03-02 VHBR Engine - Structural Technology

Structural technology, ICC for UltraFan

The Core Partner would be expected to be on contract within 2015 and as such would be expected to be participating fully in the UltraFan programme.

The Core Partner will be expected to support the milestones and deliverables that were defined in the original call and also provide strategic input to the UltraFan programme. There are some key activities around the technology concept review for the ICC in addition to the definition of the ICC sufficient for the key design reviews that will occur in 2016 and 2017.

• Work Package 6 – VHBR – Large Turbofan Demonstrator (Rolls-Royce)

Work package 6 targets the extension of Very High Bypass Ratio technologies to large engines for the long range airliner market. Building on the technology validation delivered by WP5, the project will develop these for higher power engines and ultimately demonstrate the technology at full system level in ground and flight test in order to achieve TRL 6 in 2019 in preparation for the next generation of wide body airliners.

Throughout 2016, the objective will be to capture and generate formal documentation of demonstrator requirements, which should be completed by mid-year with the expectations of updates for the rest of the year. As clarity over the technical requirements for the demonstrator become clear, resource for support of sub-system integration is expected to ramp up. Hence it is anticipated the core project team will start to develop, e.g. recruitment of demo Chief Design Engineer.

The capture and generation of formal documentation of demonstrator requirements will continue in 2017, but now focused at the more detailed technical level, e.g. Subsystem requirements level. There are expectations of updates for the rest of the year on previously

issued requirements. Dedicated integrated technical project teams will start to be built up and hence their plans will need to be incorporated into the Integrated Master Schedule (IMS).

On the Architecture and Demo System Integration side, the technologies required within each of the product systems and sub-systems sizing point trades will be captured from work which has been carried out in 2015. The down-selected demonstrator sizing point concept will be further developed in 2016. The system level trades will be completed to enable the product definition document to be sufficiently mature to allow flow down to the sub-systems and lower level product systems. Design Reviews (stage 0) will be performed against each sub-system in the same year. 2016 will also see the start of the formal sub-system definition, ramping up resource to enable sufficient design definition to be developed for stage 1 exit. In November an internal gap analysis will be performed to determine technical gaps which require closure prior to stage 1 exit. [RR UK]

Further development of the down-selected demonstrator sizing point concept will take place.. The Thrust Producing System/Nacelle trades will be completed to enable the product definition document to be sufficiently mature to allow flow down to the sub-systems.

The formal nacelle component definition will also be initiated, ramping up resource to enable sufficient design definition to be developed for stage 1 exit. In November 2016, an internal gap analysis will be performed to determine the technical gaps on the Nacelle which require closure prior to stage 1 exit.

The following year (2017) the sub-system definition of the UltraFan[™] will be continued, allowing sufficient detail prior to a stage 1 exit review in July. Each Sub-System and lower level product system will perform a Design Review, stage 1 in March to ensure a down-selected concept will have been chosen prior to the July stage 1 exit. [RR UK]

The Nacelle component definition of the UltraFan[™] will be continued, allowing sufficient detail prior to a stage 1 exit review in July, with a Design Review (stage 1) in March to ensure a down-selected concept has been chosen prior to the July stage 1 exit. [RR DE]

The Validation will take place through EDP= Engine Development Plan (EDP) iteration in 2016, to be in line with selected technical requirements on the demonstrator. A flight clearance strategy will also be agreed. The flight clearance strategy will involve and include buy-off from the airframer and, at this stage, will be part of WP6(not LPA). The validation plans will be developed in 2017 to meet agreed demonstration in support of stage 1 exit.

In addition to the work plan defined above, the addition into WP6 of a full engine demonstration of the new core for the UltraFan engine is proposed. The core, called Advance 3, will provide the heart for the UltraFan engine and is therefore critical to its success.

The Advance 3 core includes a significant change in the work split between the compressors and turbines and introduces a two stage high pressure turbine, compared to the single stage turbine in current Trent engine architectures.

The activity proposed under Clean Sky would take the Advance 3 core (built into a donor Trent XWB engine) and complete the ground test demonstration phase. The core and donor engine would be managed outside of the Clean Sky programme but the key demonstration testing would be actioned through Work Package 6.

It is expected that the Advance3 ground testing would be completed in 2016 and early 2017 and would represent a significant milestone for the UltraFan programme providing the confidence to take the new core architecture and build the new LP and IP systems around it, including the new power gearbox.

• Work Package 7 – Small Aircraft Engine Demonstrator

WP7.1 Lightweight and fuel efficient compression ignition power unit

Considering Partners activities start by the end of September 2015, exception of the WP7.1.3 (propeller) which should be included in the second wave CfP with a start date in 2016 (To be confirmed).

These activities and deliverables described in CfP will be confirmed or adapted during discussions between SMA and partners after CfP selection. The sharing of these activities will be confirmed as well. The SMA main planned role is the management of these activities.

WP7.1.1 Higher power density

The initial work will be dedicated to establish the specification (end 2015), then to design according these specifications (2016). Prototype parts will be made, for a prototype demonstration planned in 2016.

WP7.1.2 Turbocharger

The initial work will be dedicated to establish the specification and the development plan (end 2015), then to design according these specifications (2016). Prototype parts will be made, for a prototype demonstration planned in 2016.

WP7.1.3 Propeller

The activity should be initiated in 2016 and should include a technical proposal (CfP wave 2). 2017 should be dedicated to the elaboration of a prototype with factory tests, ended by a propeller-engine test.

WP7.1.4 Research activities on High density new architectures

The Mono-cylinder research activities oriented to combustion in 2015, will be followed in 2016 by different tests of technologies for piston, cylinder, and cylinder head, till mid-2017.

In parallel, from Q2 2016, multi-cylinder and integration studies will be performed in order to reach the high density and capacity. These activities are planned till mid-2018.

WP7.1.5 Installation optimisation

CS-GB-2015-09-24 Doc8 Amendment nr. 1 WP 2015-2017

The initial work will be dedicated to establish the specification and the development plan (end 2015). The year 2016 will be dedicated to perform studies (aerodynamic, thermal, weight, compactness). Demonstration will take place in 2017.

WP 7.2 Reliable and more efficient operation of small turbine engines (19 seats)

In the period 2016-2017, in cooperation with selected core partners, the baseline engine and technology improvement roadmap will be traded in the way to assess the technology maturation to achieve the high level objective.

This phase will be completed by trade off analysis on engine concept and the technology improvement of each single component of the engine, which is gas generator, power turbine and exhaust, reduction gear box and propeller.

WP7.2.1 Engine Integration & Coordination

The Core Partner, in cooperation with leaders SAT, is expected to identify the engine baseline, to set technology roadmaps to achieve the Topic High Level objectives providing consistent assessment of the technical results and environmental benefits that the Topic brings.

The Core Partner and leaders SAT will also define metrics and will assess the technology maturation against main targets during the activity development.

Concerning the demonstration strategy, the Core-Partner(s) and leaders are expected to provide evidence on the availability and background of experimental facilities and testing engineering capability.

WP 7.2.2 Gas Generator

The Core Partner and leaders are expected to develop and validate advanced Gas Generator technologies aiming at increasing engine thermal efficiency and delivering low weight solutions contributing to the fuel efficiency improvement target.

The Core Partner and leaders at the 2016 will complete the PDR, during 2017 the development of the component with CDR.

WP 7.2.3 Power Turbine & Exhaust

The Core Partner and leaders are expected to develop and validate technologies for ultra-high efficient power turbine and exhaust system contributing to the overall fuel efficiency improvement.

Advanced aerodynamics features for efficient flow path and airfoil concepts along with optimized solutions for clearance control and secondary losses reduction are expected to be validated.

The leaders and the core partners at the 2016 will complete the PDR during 2017 the development of the component with CDR.

WP 7.2.4 Reduction Gearbox and Low Noise Propeller

The Core Partner and leaders SAT are expected to develop low noise propulsive system, including reduction gearbox & integrated control system for optimal propeller speed and low noise propeller design technologies.

In addition, the Core Partner and leaders SAT are expected to evaluate optimal trade-offs of the whole system in order to maximise propulsive efficiency as well as reduce noise emission and weight.

Affordable manufacturing technologies for key components (gears, bearings) are expected to be developed and validated to reduce acquisition costs as well as reliable and durable design solutions aiming at extending maintenance intervals and reducing operational costs.

The leaders and the core partners at the 2016 will complete the PDR during 2017 the development of the component with CDR.

Key Engine ITD Deliverables

WP1 – Open Rotor Flight Test

• Included in Platform 1 of IADP_LPA.

WP2 – Ultra High Propulsive Efficiency (UHPE) Demonstrator for Short / Medium Range Aircraft (Snecma)

- Summary presentation of UHPE Demonstrator Concept Review [15/Nov/16]
- Summary presentation of Demonstrator Requirements Documentation [30/Nov/16]
- Summary presentation of UHPE Demonstrator PDR [15/Dec/17]
- Summary presentation of UHPE modules PDR from Core Partners :
 - Low Pressure Turbine Rear Frame and Low Pressure Spool Shaft [30/Nov/17]
 - Power GearBox [30/Nov/17]

WP3 – Business aviation / short range Regional TP Demonstrator

• 3.1 Project Management

- Summary presentation of TP Demonstrator PDR [30/Jul/16]
- Summary presentation of TP Demonstrator CDR [30/March/17]
- 3.2 Architecture and Demo System Integration
 - Technology report showing main architecture choices & TRL progress [2016]

- Technology report showing subsystems definition choices & TRL progress [2017]
- 3.3 Validation
 - Overview of Development test programme [2016]

WP4 – Adv. Geared Engine Configuration (HPC-LPT)

- 4.1 Update report on notional engine concept
- 4.2 Completion of the detailed design report (build 1 compressor rig)
- 4.3 Test preparation and execution report (build 1 compressor rig)

WP5 - VHBR - Middle of Market Technology

- 5.1 Power GearBox (PGB) N/A
- 5.2 Nacelle N/A
- 5.3 IP T & Second Generation TiAl N/A

WP6 – VHBR – Large Turbofan Demonstrator

- 6.1 Project Management [RR UK]
 - Summary presentation of Technical Demonstrator Requirements Documentation [30/Jul/16]
 - Summary presentation of Demonstrator Project Requirements Document (PRD) [30/Oct/16]
 - Summary presentation on Demonstrator Product Definition Document (PDD) [30/Apr/17]
 - Summary presentation on UF Engine Demo stage 1 exit (Concept) [30/Jun/17]
 - Summary presentation on UF Engine Demo Stage 2 exit (PDR) [17/Dec/17]
- 6.2 Architecture and Demo System Integration
 - Technology report issued capturing product system/sub-system technologies requiring further development for UltraFan[™] [RR UK, 2016]
 - Product Definition Document issued following completion of system level trades [RR UK, 2016]
 - Non Advocate audit review held (stage 1 exit gap review) [RR UK, 2016]
 - Product Definition Document issued following completion of system level trades [RR DE, 2016]
 - Non Advocate audit review held (stage 1 exit gap review) [RR DE, 2016]
 - Design Review Stage 1 (DR1, at component and sub-system level) held and passed for all sub-systems and chosen product systems [RR UK, 2017]
 - Stage 1 Audit Review [RR UK, 2017]
 - DR1 reviews held and passed for Nacelle component [RR DE, 2017]
 - Stage 1 Audit Review [RR DE, 2017]
- 6.3 Validation
 - Issued Engine Development Plan (EDP) [RR UK, end of 2016]
 - Overview on flight clearance strategy [RR UK, 2016]
 - Summary presentation of stage 1 exit [RR UK, 2017]

WP7 – Small Aircraft Engine Demonstrator

- Core engine demonstrator in 2016
- Turbocharger demonstrator in 2016
- Propeller demonstration in 2017
- Mono-cylinder conclusion in 2016
- Engine digital installation in 2016
- Engine installation demo in 2017

Key Engine ITD Milestones

WP1 – Open Rotor Flight Test

• Included in Platform 1 of IADP LPA.

WP2 – Ultra High Propulsive Efficiency (UHPE) Demonstrator for Short / Medium Range Aircraft

- 2.1 Concept Review (CoR) of UHPE Demonstrator [15/Oct/16]
- 2.2 PDR of UHPE Demonstrator [15/Nov/17]
- 2.3 PDR of UHPE Demonstrator modules PDR from Core Partners :
 - Low Pressure Turbine Rear Frame and Low Pressure Spool Shaft [30/Oct/17]
 - Power GearBox [30/Oct/17]

WP3 – Business aviation / short range Regional TP Demonstrator

- 3.1 PDR of TP Demonstrator [30/March/16]
- 3.2 CDR of TP Demonstrator [30/January/17]

WP4 – Adv. Geared Engine Configuration (HPC-LPT)

- 4.1 Update notional engine concept
- 4.2 Completion of the detailed design
- 4.3 Test preparation and execution

WP5 – VHBR – Middle of Market Technology

- 5.1 PGB
 - Support of PGB team completed7 [RR UK, 2016]
 - Support of PGB team completed [RR UK, 2017]
- 5.2 Nacelle
 - Noise rig design complete [RR UK, November 2016]
 - VAN rig design complete [RR DE, September 2016]
 - TRU rig design complete [RR DE, September 2016]

⁷ The first design iteration of the gearbox was/is done by the UK team under CS2. The knowledge and tools learned from this stage need to be transferred across to Germany to support the design and make of the next gearbox standards

- Noise test results analysed providing TRL 4 amplitudes [RR UK, August 2017]
- VAN aeromethod TRL 4 gate pass [RR DE, July 2017]
- TRU aeromethod TRL 4 gate pass [RR DE, July 2017]
- 5.3 IP T & Second Generation TiAl
 - "2nd Gen TiAl MCRL3" [RR UK, Feb 2016]
 - o "Go / No-Go Decision on 2nd Gen TiAl" [RR UK, Jan 2017]
- 5.4 Core partner IP T
 - Review of Aerodynamic Rig Plan [RR UK, March 2016]
 - CS2 Core Partner to have produced an integrated TRL4 (Stage 1 Exit) solution by mid-2017
 - Sub-System PDR [RR UK, Dec 2017]

WP6 – VHBR – Large Turbofan Demonstrator

- 6.1 Project Management [RR UK]
 - o Technical Demonstrator Requirements Documentation [30/Jul/16]
 - o Demonstrator PRD [30/Oct/16]
 - Demonstrator PDD [30/Apr/17]
 - UF Engine Demo stage 1 exit (Concept) [30/Jun/17]
 - High Impact Part sources selected [30/Jun/17]
 - UF Engine Demo Stage 2 exit (PDR) [17/Dec/17]
- 6.2 Architecture and Demo System Integration
 - 'Demonstrator Technologies recommendations (76klb and 40klb) [RR UK, 27/Feb/16]
 - System Level Definition Studies complete [RR UK, 30/June/16]
 - Stage 1 Exit Gap Review [RR UK, 30/Nov/16]
 - Thrust Producing System Definition Studies complete [RR DE, 30/June/16]
 - Stage 1 Exit Gap Review [RR DE, 30/Nov/16]
 - Sub System DR1 review [RR UK, 30/Feb/17]
 - Stage 1 Exit Review [RR UK, 30/Jun/17]
 - Nacelle Component DR1 review [RR DE, 30/Mar/17]
 - Stage 1 Exit Review [RR DE, 30/Jun/17]
- 6.3 Validation
 - o Issued EDP [RR UK, end of 2016]
 - Issued flight clearance strategy with FTB provider [RR UK, July 16]
 - Successful stage 1 exit [RR UK, 17]

WP7 – Small Aircraft Engine Demonstrator

- Core engine demonstrator in 2016
- Turbocharger demonstrator in 2016
- Propeller demonstration in 2017
- Mono-cylinder conclusion in 2016
- Engine digital installation in 2016

• Engine installation demo in 2017

List of Leaders and participating affiliates

Nr	Leaders	Description of activities
1/6	Rolls-Royce plc	As the leader of work packages 5 and 6, Rolls-Royce will technically lead and manage the R&T programmes for the long range VHBR engine (Ultrafan TM). Rolls-Royce will also play a key role in management of the Engines-ITD.
5	MTU Aero Engines AG	MTU takes technical and management ownership for work package 4. The R&T programmes in this work package focuses on the Advanced Geared Engine Configuration. MTU will also play a key role in management of the Engines-ITD.
6/1	SNECMA	As Affiliate of Safran S.A., SNECMA will lead Engines ITD with Rolls-Royce and MTU Aero Engines. SNECMA will also technically lead and manage work package 2 "Ultra High Propulsive Efficiency (UHPE) Demonstrator for short / medium range aircraft". SNECMA will play a key role in management of the Engines-ITD.

Note: SAFRAN S.A. (for information): Safran S.A. is not involved in 2015 for technical activities but should take part, through its "Safran Composite" and "Material and Processes" business units on the WP 2 "UHPE Demonstrators" at a later stage.

Nr	Participating Affiliates	Description of activities
2	Airbus Operations SAS	Airbus Operations SAS will participate in term of aircraft integration point of view for the WPs related to mid and large turbofans (i.e WP 2 / WP5 / WP 6).
3	Aircelle	As Affiliate of Safran S.A., Aircelle will play a major role in WP 2 "UHPE Demonstrator", being responsible for Fan Nacelle and Variable Fan Nozzle. These are key modules for the UHPE demonstrator.
4	Turbomeca	As Affiliate of Safran S.A., Turbomeca will technically lead and manage work package 3 "Turboprop ground demo for SR regional aviation". Turbomeca will play a key role in management of the Engines-ITD as WP 3 leader and manage the Core Partners and Partners involved in this TP demo.
7	Rolls-Royce Deutschland	Rolls-Royce Deutschland are providing key systems for the long range VHBR (Ultrafan TM) engine. Specifically they will be providing the power gearbox and whilst this is outside of the Clean Sky 2 programme, interface management will leave Rolls-Royce Deutschland with a critical role in WP 6.

Nr	Participating Affiliates	Description of activities
		Additionally as a key whole engine systems provider in Germany, Rolls-Royce Deutschland are set to lead key work packages in WP 5 (MoM) during the CS2 programme.
8	SMA (SAFRAN)	As Affiliate of Safran S.A., SMA will technically lead and manage work package 7.1 "Light weight and efficient jet-fuel reciprocating engine" for SAT applications. SMA will be responsible for the demo and manage the Partners involved in WP 7.1.
1а/ба	Rolls Royce Corporation	Rolls-Royce Corporation will play a very important role during the early phases of the Rolls-Royce Plc programmes defined in WP5 and WP6 as they have critical knowledge and capability surrounding gearbox and structural technology. This knowledge is held within Rolls-Royce Corporation and therefore represents the most cost and time effective way to bring this capability to the European business (UK and Germany).

9.7. ITD SYSTEMS

Systems and equipment play a central role in aircraft operation, flight optimisation and air transport safety:

- Direct contributions to environmental objectives: for example optimized green trajectories or electrical taxiing have a direct impact on CO₂ emissions, fuel consumption and perceived noise;
- Enablers for other innovations: in particular for innovative engines or new aircraft configurations;
- Enablers for air transport system optimization: improving greening aviation, mobility or ATS efficiency can only be reached through the development and the integration of onboard systems;
- Smart answers to market demands: systems and equipment have to increase their intrinsic performance to meet new aircraft needs without a corresponding increase in weight and volume.

Starting from the *Clean Sky* developments through Systems for Green Operations (SGO), further maturation, demonstration and new developments are needed to accommodate the needs of the next generation aircraft. In addition, the systemic improvements initiated by SESAR and NextGen will call for new functions and capabilities geared towards environmental or performance objectives, and for flight optimisation in all conditions, flight safety, crew awareness and efficiency, better maintenance, reduced cost of operations and higher efficiency. The Systems ITD in *Clean Sky 2* will address this through the following actions:

- Work on specific topics and technologies to design and develop individual equipment and systems and demonstrate them in local test benches and integrated demonstrators (up toTRL5). The main domains to be addressed are cockpit environment and mission management, computing platform and networks, innovative wing systems, landing gears and electrical systems.
- Customization, integration and maturation of these individual systems and equipment in IADP demonstrators. This will enable full integrated demonstrations and assessment of benefits in representative conditions.
- Transverse actions will also be defined to mature processes and technologies with potential impact on all systems, either during development or operational use.

Description of activities 2015

Work Package 0

The management activities will set the frame and control the running activities and manage in parallel the launch of the first CP call and definition of CfPs for 2015.

Work Package 1

2015 work for WP1 "Avionics Extended Cockpit" will mostly address definition activities, mostly of preparatory and organizational nature:

- Definition of main functions and flight management features to be featured in the ITD-level demonstration of extended cockpit. Identification of additional / alternative candidate functions, probably via open calls for partners/core partners.
- Definition of the overall functional architecture to host planned activities and accommodate additional contributions to be integrated in the main demo: target platform, format and high-level principles, down-selection and insertion process.
- Early work with airframers (Large, Regional, Bizjet, Rotorcraft, Small regional)
 - Work on aircraft-level requirements from airframers
 - Mapping of expectations and selection of minimum functional content for demo platform.
 - Identification of functionalities not selected in the mailine demonstration, possibly to be accommodated alternatively, via CP, CfP.
 - Identification of synergies, common systems/subsystems addressing the needs of two or more airframers.
 - Work on high-level constraints/requirements for future IADP integration and high-level specification of future customization.
- High-level specification of the common, ITD-level physical demonstrator of the extended cockpit: number of screens, head-up philosophy, main IHS means.
- Definition of needed environment, support, tools for the extended cockpit demo: simulators, minimum operational environment.
- High-level specification of additional demos to address specific needs for functions or stringent cockpit constraints.
- Identification of existing / planned building blocks in the field of Integrated Modular Architecture and networks.. Down-selection of best candidates, definition of a very high-level target architecture for extended cockpit demo platform & networks.
- Early work with airframers (Large, Regional, Bizjet, Rotorcraft, Small regional)
 - Work on aircraft-level requirements from airframers
 - Mapping of expectations and selection of minimum functional content for demo platform.
 - Evaluation of transverse, synergetical issues: scalability, re-use.
 - Identification of technologies not selected in the mainline demonstrator, possibly to be accommodated alternatively, via CP, CfP.

- Work on high-level constraints/requirements for future IADP integration and high-level specification of future customization.
- Definition of needed environment, support, tools for the extended cockpit demo: simulators, minimum operational environment.
- High-level specification of additional demos to address specific needs for technologies or stringent cockpit constraints.

In 2015, an inventory of existing work in related collaborative R&D projects will be established, and added value through synergies and synchronization will be sought. This should lead either to integration and maturation of other projects' results (typically L1 or L2) in the larger CS2 demonstrations, or to a high-level alignment of CS2 developments and demonstrations with system-level policies (SESAR results).

While most of the activity in the period should be performed by Systems leaders, some early assessment and definition Core Partner work will start as well (2015). Partner's activities may also take place for advanced identification of innovative concepts.

Work Package 2

2015 work for WP2 "Cabin & Cargo Systems" will lead to the publication of one or two strategic topics for Core Partner's contributions in the fields of power systems for cabin (self-sufficient cabin, energy storage ...), cargo systems, and transverse redefinition of cabin electronics in an IMA-like approach. Specifications and early developments will be led by the Core Partners selected, and should start by the end of 2015.

Work Package 3

The smart integrated wing systems architecture design will be further elaborated and matured in 2015 and 2016, integrating Partners contribution and expertise.

In the meantime, the first development step will replace all engine driven pumps (EDPs) by generators but keep the hydraulic actuators as a well proven technology for flight control.

The architecture is based on new control technologies and cooling concepts which represents the next step of such Hydraulic Power Packages (HPPs). The design activities, conducted in collaboration with IADP LPA Leader have started in the second half of 2014, with a TRL5 target in 2016.

In Parallel, sensors and power electronics technology bricks will be matured internally, and continue with the technical contribution out of the calls for proposal.

Concerning the demonstration focusing on regional aircraft Flight Control Systems (FCS) application, the activities will start with systems and real time architecture studies, as well as preliminary activity on electrical network for energy and data distribution. The activities regarding the technology bricks (sensors, actuators, etc.) will start in 2015.

Work Package 4 (depending on re-evaluation outcome)

The Landing Gear systems activities are organized around different technologies pillars which are the actuation, the green taxiing and the short TAT brake cooling.

In 2015, generation of specifications for second generation of Green Taxiing System at integration level and at components level based on first generation performance level and targeted improvements will be performed; it would help to decrease the noise and improve local air quality (LAQ) on ground by taxiing the aircraft while having the main engines shut down. Similar activity for short Turn Around Time (TAT) braking system will be done, based on current research activities at low TRL levels.

The following Preliminary Design Review (PDR) is planned for January 2015, followed by the detailed design phase.

During the detailed design phase the final configuration of system design and equipment design will target a TRL3 review in May 2015 and a Detailed Design Review (DDR) in September 2015. The successful execution of the DDR will then start the prototype manufacturing.

Work Package 5 (depending on re-evaluation outcome)

Within power generation demonstrators, technologies bricks for AC and DC network generators and also generator control unit (GCU) are going to be evaluated to expect a TRL 4 level at the beginning of 2015, followed by the organization of TRL5 prototypes development. In parallel, collaboration with IADP Airframers will be initiated to establish A/C conditions and specifically requirements and also tests plan.

Concerning to conversion demonstrators, TRL4 level milestone is planned in the year of 2015 and in parallel, collaborations with IADP Airframers to define System specifications are planned to occur frozen A/C specification in the middle of the year 2015. A selection of dedicated technologies is also planned in regard to these specifications and the performances of the TRL4 demonstrators. Technology and maturity road maps on energy storage with core partner collaboration are also planned in the year 2015.

For the Innovative Electrical Network (IEN) decentralized architecture concept, the scenario definition, dealing with the usage scenarios based on end users' needs (number of loads, location, nominal power, redundancy needed, etc.) activities will be launched in 2015 for functional need / topology selection and technological block developments.

Further designs for regional, business jet and large aircraft will leverage on these results and will begin in the year of 2015 with the definition of next generation of power management center, these tasks will be made with collaboration of the IADP Airframers and core partner.

The new electrical network HVDC performances have to be consolidated and validated through tests with representative hardware coming from Members and Partners. An electrical network simulation is necessary to set-up the equipment specification and then to extrapolate the test results to full aircraft architecture. In the 2 first years, the task consists in defining the

key equipment demonstrators and associated verification and validation plans in relation with the partners:

- Enhanced architecture : the task consists in relation with the other work packages to select the right new technology
- Validation plan: the task consists in elaborating the road map for the project

Work Package 6

The major loads work package regroups the main electrical loads on the aircraft, which is a wide set of activities In 2015, a trade-off on new electrical ECS architectures for a singleaisle application, extended to thermal management and with Trans ATA consideration, will be carried out based on experience gained on Clean Sky studies and demonstrations.

This study will enable to define an E-ECS architecture optimized with respect to system impact on weight and power consumption, reliability, drag reduction and enhanced engine power efficiency.

Moreover, Liebherr will pursue in 2015 the maturity improvement of the major components like turbomachines, power electronics and centrifugal VCS compressor.

These developments will pave the way for the development of an airworthy full-scale E-ECS demonstrator (from 2016).

For Wing ice Protection System, the initial developments planned in 2015 will focus on the design of an optimized architecture for large aircraft based on preliminary work performed in JTI Clean-Sky and with focus on performance, weight, reliability and maintainability. The Ice protection strategy will be refined according to optimize the power consumption.

In the year of 2015, activities are planned to reach TRL3 level for weight-optimized reliable motor control strategies at hardware and software levels. In parallel, technologies road map is planned to perform electrical motor and to specify the next generation of electrical motor and control motor.

In 2015 COPPER BIRD® will support the design of demonstrators, providing experience, lessons learnt based on Clean Sky programme, and constraints in test possibility. After demonstrator's PDR the design of test means adaptation, choice of partners or subcontractors will begin.

Work Package 7

The activities of the Small Air Transport (SAT) group are detailed in the SAT Work Plan.

Milestones and Deliverables 2015

Milestones

WP0-ITD Management

- ITD Systems Kick-Off
- ITD Systems Annual review

WP1 – Extended cockpit preparation

- Launch of Extended Cockpit Demonstrator specification
- Validation of Extended cockpit architecture

WP3 – Smart integrated wing for large aircraft

- Roadmap of technologies and integration
- Preliminary wing systems architecture available

WP4 - Full Electrical Actuation System for Main Landing Gears

- Launch of MLG Electrical LGERS demonstrator design
- Launch of MLG Braking EMA components design

WP4 - Green Taxiing

• Launch of specification phase for second generation of Green Taxiing Systems

WP4 - Short TAT braking system

• Launch of specification phase for future short TAT braking system

WP4 – Tiltrotor Landing Gear System

- Partner selection
- Prel. System Spec. release
- IDR

WP5 – Power Generation

• DGCU requirements for RA and LA IADP

WP6 – Electrical ECS

• Selection of E-ECS architecture

Deliverables

WP0 – ITD Management

- Topics definition for CP
- Topics definition for CfPs to be launched in 2015
- Work plan 2015-2016

WP1 – Extended cockpit preparation

- Initial list of functions for down-selection
- Airframers requirements
- List of ad hoc demonstrators planned in WP1
- Overall definition of extended cockpit (Displays)
- Overall definition of extended cockpit (functions & FMS)
- Initial list of architectures for down-selection
- Airframers requirements
- List of ad hoc demonstrators planned in WP2
- List of target building blocks
- Work plan 2015-2016

- Overall definition of extended cockpit (Architecture)
- Overall definition of extended cockpit (Hardware)

WP2 - Cabin & cargo systems

• Statement of work and demonstrator description

WP3 - Smart integrated wing for large aircraft

- Wing system architecture for large aircraft
- Wing systems definition to fit architecture
- Joint system/structure architecture
- Business case analysis of structure integrated system
- Design criteria for autonomous Electro-Hydrostatic Actuation
- Topics descriptions for other wing systems
- Smart integrated wing test rig specifications
- Smart integrated wing test rig preliminary design

WP3 - Innovative electrical wing for regional aircraft

- Preliminary architectures specification
- Preliminary components specification
- Test means specification

WP4 - Full Electrical Actuation System for Main Landing Gears

- Selection of MLG Electrical LGERS architecture to be evaluated
- Definition of MLG Electrical LGERS prototype
- Specification of MLG Braking EMA components

WP4 - Green Taxiing

• Specification for second generation Green Taxiing systems

WP4 – Short TAT braking system

• Specification of future short TAT braking system

WP4 – Nose Landing Gear

- Trade Study Results for NLG Actuation
- Trade Study Results for NLG Installation
- System Description Document 01/2015
- System V&V Plan

WP4 – Tiltrotor Landing Gear System

- RFP`s
- System Design Description
- Requirements List MLG/ NLG structure
- Design Description MLG/ NLG structure
- Requirements List actuation
- Design Description actuation
- RFP for BWT/BC
- Design Description for BWT/BC

CS-GB-2015-09-24 Doc8 Amendment nr. 1 WP 2015-2017

- Trade Study Report
- System Design Description

WP5 – Power Generation

- System requirements defined with IADP Airframers for the needs of power conversion
- DGCU requirements for RA and LPA IADP

WP5 - Innovative electrical network & Power management center

• Next step toward MEA technologies for the electrical network (draft)

WP5 – Innovative electrical network

• Use case scenario definition (1st step)

WP5 – Power management center

• Specification for the next generation of power management center for RA, business jet and LA aircraft

WP6 – Electrical ECS

- Specification of E-ECS components
- V&V plan
- WP6 ElectrothermalWIPS
- Optimized architecture for Large aircraft
- Design and development of a ground demonstrator for performance tests in icing Wind Tunnel
- Performance test report (IWT)

Description of activities 2016-2017

• WP0

The management activities will set the frame and control the running activities and manage in parallel the launch of the CP Wave 3 call and the integration of the CfP Partners from wave 2 and wave 3.

• WP1

2016-17 work for WP1 "Cockpit, Avionics & Mission Management" will mostly provide the first elements of solutions for answering to the need and specifications issued in 2015:

- Interface specifications for cockpits and avionics systems: flow down of the solution specification defined in 2015 to the interfaces between various component of the system.
- Internal specification of solution for each component.
- Definition of the V&V strategy (including parts to be developed in mock-up for risk mitigation, and parts that can be simulated).
- Mock-up and prototypes development at various maturity level.
- Integration and Test plans for local demonstrations when needed on generic environments
- Preparation of the transfer to IADP for customization when relevant, depending on internal gates.

- Initial implementation of the common, ITD-level physical demonstrator of the extended cockpit: screens, first functions, IHS means;
- Update of operational scenarios and initial implementation of the most simple ones.
- Iterative work with airframers (Large, Regional, Bizjet, Rotorcraft) during the specification and development of mock-ups in order to feedback potential difficulties in the design into the requirement and needs, in order to optimize the overall solution.
- Initiation of development for the business jet innovative communication architecture and of the associated technology for the Software Design Radio.

In particular, Airbus activities for WP1 "Cockpit, Avionics & Mission Management" will mostly address:

- Follow-up of definition and development of main functions of CDS and flight management candidate for further integration in the IADP LPA Platform 3 demonstrators.
- Follow-up of Technical activities with the objective to feed the selection of avionics platform components for enhanced cockpit demonstrator within IADP LPA Platform 3
- WP2

2016-17 work for WP2 "Cabin & Cargo Systems" will kick off, with the involvement of Core partners in the GAM in S1 2016. The main objectives will be:

- Identification of existing / planned building blocks in the field of Cabin System power, Cargo and Cabin systems, and supporting sensors and network.
- Down-selection of best candidates,
- Definition of high-level specifications.
- Start the development of solutions
- Definition of simulation and demonstration environment to for cabin and cargo systems
- Contribution to the harmonization of work with other ITDs/IADPs, in particular to prepare the customization of WP2 solution for target vehicles.

This work plan will be reviewed with the core partners selected in this WP.

• WP3

- Large AC

The activities on large passenger aircraft demonstrators will mostly be preparation to final demonstration. These activities will run in parallel with multiple national funded projects and the integration of the outcomes will start by 2018.

Once the results of the tests, studies and analysis on state-of-the art actuation technology has been performed and the preliminary system architecture has been defined, the future actuators have to be designed and matched with technological capabilities of the stakeholders.

Therefore, the output of Actuation 2015 (FP7) is expected on standardization aspects of the actuators and on sub-system architecture, mainly in the electrical matter.

The demonstration preliminary design will start and the concept is planned to hold its TRL3 in the first half of 2017.

- Regional AC

The activities on Regional Aircraft will be driven by the two functional specifications from Alenia on R-IDAP for two systems architectures; one Basic and one Advanced Configuration. The trade-off begins in mid-2015, will continue between Alenia and Sagem for the first part of 2016.

Two architectures are considered:

- System Basic configuration : FCC and EMAs for Winglets control
- System Advanced Configuration: FCC, EMAs for Winglets and High Lift function

In 2016, the trade-off will be achieved to select the Items of the FCS architecture with assistance of models and virtualization. The Items specification shall be done at the end of 2016.

These Items will be developed by Sagem in 2017, derived from internal developments. The beginning of prototypes conception is planned for the end of 2017. In parallel, test Benches will be developed for EMAs, FCC, and for the FCS in the middle of 2016. The development of these benches will be completed in 2017.

The FCS system will be interfaced to WP 3.1.1 Electrical Network and WP 3.2.2 Sensors Concept and Health Monitoring.

• WP4

- Main LG

The Landing Gear systems activities are organized around different technologies pillars which are the actuation, the green taxiing and the short TAT brake cooling.

For the Main Landing Gears (MLG), following selection of the best extension/retraction system architecture in 2015, the activities will be focussed on the definition of the prototype in 2016, and manufacture in 2017. As for the Smart Braking EMA activities, the components specifications will be defined in 2015, before a selection of a smart braking EMA architecture for design and manufacture (2016) and tests (2017) of an optimized prototype.

Modular approach will be applied in green taxing system design activities in order to be adaptable to several aeronautical platforms (single aisle, bizjet, regional, helicopter) and based on CS1 achievement technological improvements will be deepen at components levels.

The Short TAT braking system activities will start with a selection of a wheel and brake architecture for design (2015), manufacture (2016) and tests (2017) of an optimized prototype, aiming at improving the passive and active cooling reducing the Turn Around Time.

Elaboration of requirements for a business jet MLG on the basis of electrical actuation will be carried out.

- Nose LG

The Nose Landing Gear (NLG) Electro-Hydrostatic Actuation (EHA) will reach TRL3 in 2015. Based on specific design choice made at that time, the advanced detail of the components and the integration at system level will be performed.

The TRL4 is planned for the end of 2016, presenting a detailed design and proposals on system integration together with studies on impacts.

By the end of 2017, the TRL5 will be held and present a physical system demonstration integrated into a representative environment. The demonstration will take place in test facilities in Lindenberg, but may be extended to external test means.

- RC LG

• The Rotorcraft Landing Gear System covers electrical actuation (extension / retraction, steering), as well as braking and kinematics design. The development path is linked to the Next Generation Tiltrotor development plan.

It is planned to design first the kinematics of the landing gear system and in parallel to trade off the different electrical technologies.

- Once the technology has been selected, the system design will start and we envisage reaching TRL4 in the first half of 2017. The system components will then be demonstrated as hardware, targeting a flight demonstration in 2021 on the Next Generation Tiltrotor prototype.
- WP5

- Electrical architecture

For the Electrical architecture, Airbus activities in 2016 and 2017 will mainly focus upon:

- High power electrical network simulation
- Energy management modelling and simulation for new concept network
- Specification of power electronics components
- Specify power management centers air cooling architectures

- Generation

During this 2016-2017 work plan period, activities will be planned to pursue tasks around the power generation (WP5.1.1 and WP5.1.2) and also to start studies for the power conversion work package (WP5.1.3) and for the storage energy work package (WP5.1.4).

Concerning power generation (WP5.1.1 and WP51.2), workshops with airframers will enable gathering of requirements on standalone and dedicated power generation architectures and finalize the specification of the next generation of equipment (Starter generator and generator control unit (GCU)). During this 2016-2017 work plan period, the launch of digital GCU development is foreseen in order to reach TRL4 for a demonstrator at the end of 2017. In parallel, as contributions to maturity enhancement of next generation starter generators, technology bricks for these electrical machines will be identified through CfP and CP topics and evaluated to meet aeronautic environment conditions.

Concerning to conversion work package (WP5.1.3), studies are planned on AC and also DC voltage networks. Ground demonstrators for both power networks will be launched with technical objectives to reach power density requirements of these demonstrators. TRL4 milestone is planned at the end of 2017 and in parallel a selection of dedicated technologies is also planned in line with these specifications and performance of the TRL4 demonstrators.

Concerning energy storage, the core partner for this activity will be selected through the wave 3 selection of Core Partners. Technology and maturity road maps on energy storage with core partner collaboration are also planned and will be shared with airframers. Workshops should allow the definition of relevant energy storage architectures meeting security and safety requirements. The specification is planned at the end of 2016.

- Energy Management

For Energy management, activities in 2016 and 2017 will mainly focus on specification of power management center for energy distribution based on Clean-Sky 1 results and by considering:

- power management center architecture optimization;
- cooling technologies to reduce power consumption, reliability, and to ease integration. A focus on air cooling technologies will be addressed;
- Specification of power electronics components.

For the Innovative Electrical Network (IEN) decentralized architecture concept, after the preliminary study, the scenario defined and chosen as the most promising topologies in 2015 will be worked, modelled and simulated to assess trade off, including more criteria (weight, cost, safety etc). It will lead to detailed design specification (system, components, interface specification etc) end 2017.

In parallel, distribution components are worked separately to anticipate the future needs.

- Classical one (common to any topologies) are worked: protection, converters, EWIS components for new constraints (higher voltage, harsh environment) as cable, bus bar, racking solution and new materials.
- Some mandatory for new topologies (health monitoring, communication, network management) will be worked on a case by case basis, depending on first results.
- WP6

- Aircraft Loads Architecture

In 2016 and 2017, Airbus will provide the aircraft level electrical system architecture for the large passenger aircraft (A320 type). Additional investigations related to certifiability as well as the verification and validation (V&V) strategy will be documented.

- E-ECS

The major loads work package regroups the main electrical loads on the aircraft, which is a wide set of activities. In 2016, the resources will be mainly charged on design activities for

the E-ECS for large passenger aircraft, on electro thermal wing ice protection system and on electrical motors.

In 2016, the trade-off on new electrical ECS architectures for a single-aisle application, extended to thermal management and with Trans ATA consideration, will be pursued based on the specification provided by Airbus. A focus on installation aspect of the flight test demonstrator will be considered

This study will enable to define an E-ECS architecture optimized with respect to system impact on weight and power consumption, reliability, drag increase and enhanced engine power efficiency.

The development of an ozon converter optimized for bleedless application and including monitoring functions will be initiated with the support of a CFP partner.

The development of an airworthy full-scale E-ECS demonstrator will be initiated from 2017 based on the selected architecture. This demonstrator will enable to validate the performance objectives and integration aspects with air intake) in full scale configuration.

In 2016 Airbus will provide the specification for minimum qualification of the electrical ECS pack integration for experimental flight test. During 2016 and 2017, the integration for such an electrical ECS into a flight test aircraft will be analysed.

A call for Proposal (CfP) to develop a flightworthy fresh air intake for the eECS system will be launched in 2016.

The technology development of ozone and oil vapor filtration for business jet application will be initiated.

- Cooling/Thermal Management

In 2016, Liebherr will perform a trade-off study for new generation of supplemental cooling system based on the specification provided by Airbus. A ground demonstrator will be developed from 2017 to perform performance tests in a thermal test bench.

In 2016 Airbus will provide the specifications for thermal systems comprising vapor cycle system and thermal management function (TMF).

- Adaptive ECS

These activities are intended to be published in a Call for Proposal (CfP) in 2015 (Wave 2).

For 2016, the baseline cabin air quality will be established based on a cabin air quality sampling campaign.

For 2017 the Adaptive ECS control system demonstrator development will start.

- WIPS

For Wing ice Protection System, the definition of an optimized architecture for Large aircraft based on preliminary work performed in JTI Clean-Sky and with focus on performance,

weight, reliability and maintainability will be achieved in 2016. The Ice protection strategy will be refined as well to optimize the power consumption.

A TRL 3 review with new architecture will be planned in end 2016. The development of a full scale demonstrator for performance tests in icing Wind Tunnel test will be initiated in 2017. A decision gate to confirm the relevance of flight test demonstration is planned within the TRL3 review.

For Ice detection, the activities in 2016 and 2017 will be focused on the development on new generation of PFIDS (ice accretion rate characterization) addressing Appendix 0 and D with the support of a CFP partner CFP partner.

For Wing ice Protection System, the Airbus activities will be split between e-WIPS and PFIDS in 2016 and 2017 as follows:

• eWIPS

In 2016, Follow-up of LTS/SONACA activities & TRL3 demonstration for an ETIPS/antiicing & de-icing

In 2017, PFIDS/eWIPS IWT/T preparation

• PFIDS

In 2016, Follow-up of CfP activities on PFIDS (ice accretion rate characterization) and decide upon need for PFIDS flight tests in icing conditions

In 2017 PFIDS/eWIPS IWT/T preparation

Integrated Demonstration and Validation

Airbus will lead the WP for demonstration activities on ground facilities and flight test aircraft in 2016 and 2017.

In 2016 ground test will be specified for the Airbus test rig AVANT in order to carry out integration tests for the thermal and ECS systems. First testing will start with a cooling loop and thermal load simulation in 2016, followed by vapor cycle system integration in 2017. First results will be reported in 2017 from thermal loop testing.

In 2016 and 2017 Airbus will define the requirements for flight test installation of an electrical ECS system including fresh air intake and power supply.

- Test facilities

Tests of integration of specific equipments for business jet application will be carried out (e.g. WIPCU, Li HVDC batteries).

• WP7

The WP7 objective within this ITD is to research and develop the application of new and cost effective technologies in the area of systems for a future new generation small transport aircraft.

The main target is to achieve the high level objectives:

- Reduction in the Operational Costs;
- Improved Cabin (noise, Thermal, entertainment) & Flight comfort;
- Safety and Security.

WP 7.1 Efficient operation of small aircraft with affordable health monitoring systems (PAI)

With selected partner a demonstrator prototype of an innovative electromechanical actuator, with real time health monitoring, will be designed and developed. This actuator type will be taken as reference for primary control surface application on small aircraft. The development of health monitoring system is based on available actuator with high level specification defined by Piaggio.

WP7.2 More electric/electronic technologies for small a/c

WP 7.2.1 electrical power generation and distribution architecture for more electric SAT

Electrical Power Generation. A demonstrator prototype for electrical generator will be designed and developed during 2016 and 2017, comprising the electrical machine and power electronic converter, associated cooling system and control enabling the system to operate safety and reliable as a started generation system for small aircraft. An integrated design and modeling approach will be performed to develop an optimized solution with components reduction. The design and development of Electrical Power Generation is based on high level specification defined by Piaggio.

Electrical Power Distribution. With selected partner a Solid Stated Power distribution will be designed and developed during 2016-2017 based on two voltages level, depending in the application of alternate or direct current, instead of typical low power DC electrical distribution of small aircraft. Virtual and laboratory test bench will be used to identify problems and risk related to the selected architectures.

WP 7.2.2 electrical landing gear architecture for SAT

With selected partner a demonstrator prototype of an innovative electromechanical actuator for landing gear will be designed and developed. The landing gear type taken as reference for demonstration will be P180 aircraft. The development of electrical landing gear is based on available specification with high level specification defined by Piaggio.

WP 7.3 Fly by wire for small aircraft

Demonstration of a representative FBW configuration for small aircraft will be based on existing iron bird and dynamic model of P180. During 2016 design and development of the

main modules will be performed to be used for the next test phase. In 2017 the iron bird will be updated with selected modules for test campaign.

WP 7.4- Affordable SESAR operation modern cockpit and avionic solutions for small aircrafts

Topics will be held and organized by selected CP. Is expected, that Core partner will be selected in CPW2. Detail planning and technical content will be discussed with CP, but areas of work are as follows:

- Affordable SESAR functions in cockpit
- Low-cost navigation and communication systems
- Low-cost computing platforms
- High-integrity electronics

WP 7.5 – Comfortable and safe cabin for small aircraft

WP 7.5.1 Multifunction Thermo-Acoustics insulation of cabin for small aircraft

In year 2016, laboratory testing of different materials for noise and thermal insulation will be initiated. Synergy composite materials will be designed and both passive and active insulation technologies will be investigated.

WP 7.5.2 Advanced structural design of crashworthy configurable seats

In the 2nd Q of 2016, Basic design and calculation manual for seat development will be finished.

In the beginning of 2016, CfP for dynamic material properties will be launched. The main objective of this CfP is to create a database of dynamic material properties for common materials used in aerospace industry. The end of this CfP is planned to the 1st Q of 2017.

In 2017, both design and calculation of the first seat demonstrator intended for manufacturing will be finished. First manufactured seat prototype for testing will be ready by the end of 2017.

WP 7.5.3 Thermal comfort in cabin for small aircraft

In year 2016, computational model for assessment of thermal comfort will be prepared and validated.

The main efforts for year 2017 will be directed towards multidimensional analysis of thermal comfort factors.

• WP 100

WP 100.1

The transversal work package 100.1 will develop low TRL technology bricks to de-risk breaking through items and get a common basic understanding on power electronics.

Also these bricks will be customized and further developed in the work packages linked to demonstrations.

WP 100.2

In the coming decade, the aerospace industry will have to focus more and more on its production processes. Aircraft manufacturers are expected to increase their production cadence, which will lead suppliers to make their own production more efficient (and less wasteful). In order to master our resources and our environment, weight reduction and economical production is also targeted and will drive to the development of innovative designs and production processes.

To this end Liebherr plans to keep developing new ecological coating systems. Production processes such as additive manufacturing will keep being investigated in order to develop lighter components.

This will happen thanks to multiples calls for Proposals enabling strong collaboration with universities, research centers and small and medium enterprises (SMEs)

WP 100.3 Aircraft Level Simulation:

In 2016 and 2017 Airbus will work with the leaders on aircraft level use cases to define the basis for the simulation tool for electrical aircraft system architectures.

ITD Systems Milestones

Work Package	Demonstrator	Milestone	Target date	
WP0	ITD Management	ITD Systems Annual review	2016	
		ITD Systems Annual review	2017	
WP1	Extended Cockpit	WP 1.1 Requirements architecture: Requirements review	2016	
		First instance of extended cockpit demonstration	2017-Q4	
WP2	Cabin and Cargo	Roadmap of technologies and integration plan	2017-Q1	
		High level specification for each component	2017-Q3	
WP3	Smart Integrated Wing	System architecture review	2016	
		Smart Integrated Wing TRL3	2017	
	Integrated Electrical Wing for Regional Aircraft	End of System Architecture Trade Off / Specification at System Level	2016	
		End of Components Trade Off / Specification at Component Level	2016	
		Components Preliminary Design Review		
WP4	Full Electrical Actuation System for Main Landing	MLG Electrical LGERS TRL4	2017	
	Gears	End of smart braking EMA prototype design	2016-Q3	
		End of smart braking EMA prototype manufacture	2017-Q2	
		End of smart braking EMA prototype tests	2017-Q4	
	Green Taxiing	Optimized second generation of Green Taxiing Systems TRL3	2016	
	Short TAT braking system	End of short TAT braking system architecture trade off phase	2015-Q2	
		End of short TAT braking system prototype design	2015-Q4	
		End of short TAT braking system prototype	2016-Q4	
-	•		•	

Work Package	Demonstrator	Milestone	Target date
		manufacture	
		End of short TAT braking system prototype tests	2017-Q2
	Nose Landing Gear	System TRL4	2016
		System TRL4	2017
	Rotorcraft Landing Gear System	Technology roadmap for integration frozen with AW	2016
		System TRL4	2017
WP5	Electrical Architecture	Partner wave 2 selection for Electrical simulation tool	2016
		Partner Wave 2 selection for Power electronics	2016
		CP wave 3 kick-off on energy distribution	2017
	Power Generation	Technology bricks selection for AC and DC starter generators	2017-Q1
		Design review for digital GCU demonstrator	2016-Q4
	Conversion	Design review for AC network converter	2017-Q1
		Design review for active power conversion	2017-Q1
	Innovative Electrical Network	IEN Design review	2017-Q3
WP6	e-WIPS	TRL3 demonstration for an Electrothermal wing ice protection system in optimized configuration	2016
		CfP Partner Wave 3 partner kick off	2016
		eWIPS/PFIDS/IWT tests preparation	2017
	PFIDS	CfP Partner Wave 2 kick off	2016
		Decision gate for flight tests in natural icing	2016
		conditions	

Work Package	Demonstrator	Milestone	Target date
	AVANT ground test bench	Delivery of the vapor cycle system	2016
	eECS Flight Test Aircraft	CfP Fresh air intake PDR	2017
		Selection of EECS optimized architecture	2017
		Preliminary definition of installation constrains for EEC flight test demonstration	2017
WP 7.1	electromechanical actuator	Preliminary Design review	2016-Q3
	with HM design	Critical Design review	2017-Q4
WP 7.2.1	electrical power generation and distribution	Preliminary Design review	2016-Q3
	generation and distribution	Critical Design review	2017-Q4
WP 7.2.2	electrical landing gear	Preliminary Design review	2016-Q3
		Critical Design review	2017-Q4
WP 7.3	Fly by wire	Preliminary Design review	2016-Q3
		Critical Design review	2017-Q3
WP 7.4	Cockpit and avionics solutions	Affordable SESAR Cockpit Architecture for SAT	2016-Q4
		Technology Element & System Design and Gate Reviews (Batch 1)	2017-Q4
WP 7.5	Multifunction thermo acoustic insulation	Initiation of material testing for active and passive insulation	2017-Q2
	Crashworthy Configurable Seats	Dynamic material properties database	2017-Q1
	Thermal comfort	Thermal comfort computational model preparation	2016-Q4

Deliverables

WBS	Demonstrator	Deliverable	Target
WP0	ITD Management	Topics definition for CfPs to be launched in 2017	2016
WP1	Preparation of extended cockpit	Demonstration strategy for extended cockpit	2016-Q3
	extended cockpit	Work plan 2015-2016	2015-Q1
		Overall definition of extended cockpit (Displays)	2015-Q1
		Overall definition of extended cockpit (functions & FMS)	2015-Q1
		List of target building blocks	2015-Q1
		Work plan 2015-2016	2015-Q1
		Overall definition of extended cockpit (Architecture)	2015-Q1
		Overall definition of extended cockpit (Hardware)	2015-Q2
WP3	Smart Integrated Wing for large aicraft	Wing system architecture	2016
	wing for large aleran	Systems requirements and specifications	2016
		Systems development plan	2017
		Test facility preliminary design	2017
	Integrated Electrical Wing for Regional	Technical Specification for Components	2016
	Aircraft	Components preliminary Design	2017
WP4	Full Electrical	MLG Electrical LGERS integration report	2016
	Actuation System for Main Landing Gears	MLG Electrical LGERS prototype	2017
		Specification of smart braking EMA components	2015-Q2
		Smart braking EMA prototype drawings	2016-Q3
		Smart braking EMA prototype components	2017-Q2
		Smart braking EMA prototype tests report	2017-Q4
	Green Taxiing	Second generation Green Taxiing system definition	2017
	Short TAT braking	Short TAT braking system architecture trade off	2015-Q2

WBS	Demonstrator	Deliverable	Target
	system	justification document	
		Short TAT braking system drawings	2015-Q4
		Short TAT braking system prototype components	2016-Q4
		Short TAT braking system tests report	2017-Q2
	Nose Landing Gear	System integration report	2016
		Test campaign definition	2016
		Prototype for hardware demonstration	2017
	Rotorcraft Landing	System definition	2016
	Gear System	Sub-system requirements and specifications	2016
		System preliminary design	2017
WP5	Electrical architecture	Electrical Simulation automatic parameter tuning tool:	
		- Use case scenarios definition	2016
		- Tuning tool delivery from Partner	2017
		High power architecture Electrical simulation (MEA):	2017
		- Reports on validation	
		- Report on optimization potential	
		Energetic simulation:	
		- Validation report for Implementation of reference architecture	2016
		- reports with alternate architectures	2017
		Standard parts: test report on applicability to HVDC	2017
		SSPC: Trade off dossier	2017
		Air cooling architecture specification in pressurized and unpressurized zones	2017

WBS	Demonstrator	Deliverable	Target
		Power Electronics:	
		- Modular integration software Specification	2017
		- Specification of Power Electronic components	2016
		- Modules definition dossier from Partner	2017
	Power generation	Report on the selection of technologies bricks for AC and HVDC network	2017-Q1
		Design and development of a DGCU demonstrator for performances	2017-Q4
	Conversion	Report on optimization result for AC network converter	2017-Q1
		Evaluation report on an active converter for HVDC network	2017-Q4
	Energy storage	Energy storage specification	2016-Q4
	Innovative Electrical Network	System detailed design	2017-Q4
	Network	Distribution components	2017-Q4
	Power Management Center	Partner definition dossier for Air cooled Rectifier Unit	2017
	e-WIPS	e-WIPS SRD update	2016
		ETIPS TRL3 Assessment	2016
		IWT test programme and demonstrator specification	2017
	PFIDS	PFIDS SRD update	2016
		IWT test programme and demonstrator specification	2017
	eECS Flight Test	Electrical architecture specification	2016
	Aircraft	Certifiability/V&V plan	2016
		Flight test Requirements	2016
		Selection of EECS optimized architecture	2017
		Installation Specification	2017

WBS	Demonstrator	Deliverable	Target
		CfP Fresh air intake Statement of Work	2017
		CfP Fresh air intake PDR document	2017
	AVANT – Cooling/ Thermal Management	Ground test specification thermal testing	2016
		Ground test specification vapor cycle system integration	2017
		Report on thermal loop testing	2017
	Applicant test facility – Adaptive ECS	Report Cabin air quality sampling campaign	2016
	Adaptive LCD	Report Development of Adaptive ECS	2017
WP 7.1	electromechanical actuator with HM	Phase 1 Preliminary Design:	2016-Q3
	design	 Requirement specification and HM approach Definition of sensoring for EMA components Test campaign of each EMA component (damage and undamaged) with sensors Mathematical Modeling EMA with HM 	
		 Phase 2 Design development Monitoring system design and integration in the actuator electronics Monitoring system design and integration in the mechanical part of the actuator 	2017-Q4
WP 7.2.1	electrical power generation and distribution	 Phase 1 Preliminary Design: Requirement and specification for start generator system Requirement and specification for electrical power distribution Trade off study of starter generator topology, power electronic converter including cooling. Trade off study of electrical power distribution architecture. Test specification and Test preparation on components (converter, inverter, power load management, etc) Modeling of starter generator for supporting trade off and functional and behavior Modeling electrical power distribution based 	2016-Q3

WBS	Demonstrator	Deliverable	Target
		on solid state power control	
		Phase 2 Design development	2017-Q4
		• Design and integration of electrical power generation and distribution systems	
WP 7.2.2	electrical landing gear	Phase 1 Preliminary Design:	2016-Q3
		 Requirement and specification for electromechanical on P180 LG Tradeoff study on architecture for: extension 	
		and retraction actuation, steering and braking	
		Phase 2 Design development	
		• Design and integration on electrical LG	2017-Q4
WP 7.3	Fly by wire	Phase 1 Preliminary Design:	2016
		 Requirement and specification for affordable fly-by-wire Modeling of FBW system architecture Design and development of main modules 	2017 Q4
		• Preliminary test on iron bird of FBW modules	2016.04
WP 7.4	Cockpit and avionics solutions	Affordable SESAR Cockpit Architecture for SAT Technology Element Prototypes & Lab Validation (Batch 1)	2016-Q4 2017-Q4
WP 7.5.1	Multifunction thermo	Initiation of material testing for active and passive	2017-Q2
	acoustic insulation	insulation	
WP 7.5.2	Crashworthy Configurable Seats	Dynamic material properties database	2017-Q1
WP 7.5.3	Thermal comfort	Thermal comfort computational model preparation	2016-Q4
WP100.3	Simulation tool	Definition of electrical systems aircraft architecture use case	2017

List of Leaders and participating affiliates

Nr	Leaders	Description of activities
1	Liebherr Aerospace Lindenberg	ITD Coordination and management of call for Partners and Core Partners. Wing system architecture design and HVDC network investigation. Electro-Hydrostatic Actuators for flight control and landing gear design and optimization. System design, kinematics and electrical actuation requirements definition for Tiltrotor landing gear system.
4	Thales Avionics	ITD Coordination and management of call for Partners and Core Partners. Extended cockpit demonstrator coordination, development of building blocks for displays, functions, flight management, supporting environment. Test and assessment of demonstrator in simulated operational conditions. Supply of cockpit building blocks and systems to IADPs.
8	Safran SA	Stakeholder coordination and management of call for Partners and Core Partners.
13	Airbus SAS	Stakeholder coordination and management of call for Partners and Core Partners.
16	Evektor	Investigation on possible solutions to improve the thermal and acoustic comfort of the cabin on small aircraft.
17	Piaggio Aerospace	Feasibility studies on health monitoring for small aircraft systems. Trade off study for electrical system and fly-by-wire on small aircraft.
18	Dassault Aviation	Investigation on solution to improve air cabin comfort (air filtering and standardization). Maturation of 28 VDC Li-Ion battery and electronics. Initiation of activity on communication (network and SDR). Stakeholder coordination and management of call for Partners and Core Partners.

Nr	Participating affiliates	Description of activities
2	Liebherr Aerospace	Electrical bay system and cooling design. Electrical
	Toulouse	Environmental Control next generation system architecture
		design. Electrothermal Wing Ice Protection System redesign
		according to new specifications provided by Aiframer. Definition
		of call for Partners and Core Partners.
3	Liebherr Elektronik	HVDC Network investigation and power electronics
	GmbH	technological bricks development for electrical actuation, high
		speed bearing machines and power center cooling.
5	Thales electrical	Contribution to Partners and Core Partners topics definition.
	systems	Specification of generation activities and capture of Airframers
		requirements.
6	Thales UK Ltd	Participation in WP meetings, contribution to CP and CfP topics,
		work on communication architecture and Integrated Modular

Nr	Participating affiliates	Description of activities
		Communication
7	Thales Training & Simulation SAS	Participation in WP meetings, and contribution to CP and CfP topics, work on cockpit environment and crew interface (IHS, monitoring, simulation)
9	Sagem	Top level specification of the flight control system and architecture level system modeling. Definition of overall system benched and subsystem analysis.
10	Messier-Bugatti- Dowty	Specification and system design for full electrical actuation system for main landing gear, second generation of green autonomous taxiing system and short Turn Around Time braking system
11	Safran Engineering Services	Innovative Electrical network preliminary topology studies and components design. System architecture definition.
12	Labinal Power Systems	Innovative Electrical network preliminary topology studies and components design. System architecture definition.
14	Airbus Operations SAS	Requirements for LPA enhanced cockpit components studied in ITD Systems
15	Airbus Operations GmbH	No activity foreseen before 2016.

9.8. SMALL AIR TRANSPORT TRANSVERSE ACTIVITY

The SAT Initiative proposed in *Clean Sky 2* represents the R&T interests of European manufacturers of small aircraft used for passenger transport (up to 19 passengers) and for cargo transport, belonging to EASA's CS-23 regulatory base. This will include dozens of industrial companies (many of which SMEs), research centers and universities. The New Member States industries feature strongly in this market sector. The community covers the full supply chain, i.e. aircraft integrators, engine and systems manufacturers and research organisations. The approach builds on accomplished or running FP6/FP7 projects. Key areas of societal benefit that will be addressed are:

- Multimodality and passenger choice;
- More safe and more efficient small aircraft operations;
- Lower environmental impact (noise, fuel, energy);
- Revitalization of the European small aircraft industry.

To date, most key technologies for the future small aircraft have reached an intermediate level of maturity (TRL3-4). They need further research and experimental demonstration to reach a maturity level of TRL5 or TRL6. The aircraft and systems manufacturers involved in SAT propose to develop, validate and integrate key technologies on dedicated ground demonstrators and flying aircraft demonstrators at an ITD level up to TRL6. The activity will be performed within the *Clean Sky 2* ITDs for Airframe, Engines and Systems with an aim to making the best use of synergies with the other segments of aeronautical design, with strong co-ordinating and transversally integrating leadership from within a major WP in Airframe ITD.

Description of activities 2015

In 2015 the planning of CS2 programme technical activities will be matured. The interfacing of SAT activities within all three ITD's Airframe, Engines and Systems will be fleshed out. In parallel the definition of synergies between technical activities of SAT and different IADP's and TAs will be matured.

In 2015 in cooperation with selected Core Partners the definitions of selected concepts and technologies will be consolidated. The definition of reference aircraft will be defined.

ITD Airframe

WP 0.2B - Small Air Transport Overall A/C Design & Configuration Management

Transversal coordination activity within SAT group will start. The interaction and interfaces with Technological Evaluator TA and inputs/outputs will be agreed. In 2015 activity regarding "reference aircraft" definitions will start, with the focus on performance, transport capabilities and the most important actual costs of a recent aircraft type in the 19 seat commuter class. Reference aircraft should be an existing platform of "best in class" current service aircraft.

WP B 1.2 - Optimized Composite Structures

The start of activities is strongly dependent on the timeframe for the Core Partner selection. It is assumed that WPs will be managed by selected CP and technical content will be elaborated by CPs. Expected activities will be focus on preparation of CP selection in 2nd wave.

Activities in 2015 will be focused on defining the strategies of selection, development and application of suitable Out of Autoclave (OOA) composite production methodologies for the target demonstrator of a small aircraft wing box. The focus for the selection will be on the cost efficient production methodologies with reduction of number of components, more automation and higher process stability compared to wet laminate production methodology. Specific zones of the wing box with different structural requirements will be defined and suitable raw materials (matrix, carbon/fiber glass layer) and/or prepregs will be selected in 2015.

Coupon testing will start in 2016. The first CfP are planned for 2016.

WP B 2.3 – High Lift Wing (SAT)

The activities will focus on the definition of State of the Art of generally used high lift devices at the 19 seater commuter class. In 2015 will be initialized process of definition of requirements of HLW for 19 seater with focus on simple, light weight and cost effective system. Approaches of leading edge/trailing edge devices will be considered for targeted short take-off and landing operations. Set of demonstrators will be defined – wind tunnel models. Trade off study will be done, selected technology will be considered and initial design work started.

WP B 3.4 – Advanced integration of systems in small a/c

The activities of this WP will focus on the definition of demonstrators, with close interaction with ITD Systems SAT Work packages. Technologies developed in Systems WP's will be integrated. Demonstration activities from Systems WPs are expected to be covered by leaders for S1 (health monitoring) S2 (more electric), and S5 (cabin) and selected Core partners S3 (fly by wire) and S4 (cockpit).

Selection of proper Core partners with ability to demonstrate selected technologies (fly-bywire and cockpit) is a key element. During the 2015 the selection of core partner for fly by wire will take place in the second wave.

WP B 3.5 - More Affordable Small a/c Manufacturing

Key factor will be preparation of Core partners' selection in 2nd wave for demonstration of automated assembling processes (longitudinal joints configuration) with multidisciplinary usage in low volume production.

In 2015 will continue works on the technology requirements and start design works on new concepts of automated assembling. Initial specification of demonstrators will be set in cooperation with selected Core Partners. The first CfP are planned for 2016.

ITD Engines

WP E.1 - Reliable and more efficient operation of small turbine engines

Based on a successful selection of Engine ITD core partner in Wave 1, those activities will be continued in 2015 with inserting analysis from engaged Core Partner, with the target to achieve the preliminary definition of first scheduled demonstrators. Trade-offs analysis will consolidate the definition of selected engine components material and concept. Behaviour analysis will support the study of advanced Engine components specification phase to be initiated in 2015. The preliminary design of engine components will be launched.

WP E.3 - Light weight and fuel efficient diesel engines

The activities will mainly consist in initiating the definition works by Leaders of the first set of Engine ITD Diesel technology developments and demonstration for engine components leading to the high level description of objectives and requirements for those demonstrators.

In 2015 the target is to achieve the preliminary definition of first scheduled demonstrators. Trade-offs analysis will consolidate the definition of selected engine components material and concept; behaviour analysis will support the study of advanced Engine components specification phase to be initiated in 2015.

ITD Systems

WP S.1 - Efficient operation of small aircraft with affordable health monitoring systems

The activities will mainly consist in initiating the definition works of the first set of technology developments and demonstration for Health monitoring in the area of: Structure Health Monitoring (SHM), Actuators with Health Monitoring and Solid State Power Controller (SSPC) with CBM, leading to the high level description of objectives and requirements for those demonstrators.

Based on a successful selection of the System ITD core partner in Wave 2, the activities will be continued in 2015 with inserting analysis from engaged Core Partner, with the target to achieve the preliminary definition of first scheduled demonstrators. Trade-offs analysis will consolidate the definition of selected components for demonstration and concept; behaviour analysis will support the study of SHM components specification phase to be initiated in 2015.

WP S.2 - More electric/electronic technologies for small aircraft

The activities will consist in initiating the definition works of the technology developments and demonstration for more electric systems. In 2015 these activities will continue with inserting analysis from systems leaders, airframes leaders and engaged airframe ITD System Core Partner selected in Wave 2 for:

• Consolidation of selected system and architecture definition.

• First CfP in this area with the target to achieve the systems preliminary definition and the hardware development for demonstration.

WP S.3 - Fly-by-wire architecture for small aircraft

The activities will consist in initiating the definition works of the technology developments and demonstration for fly-by-wire. Based on a successful selection of the Core partner in Wave 3, these activities will be continued in 2016 with inserting analysis from systems leaders, airframes leaders and engaged airframe Core Partner for:

- Consolidation of selected system and architecture definition.
- First CfP in this area with the target to achieve the systems preliminary definition and the hardware development for demonstration.

WP S.4 - Affordable SESAR operation, modern cockpit and avionic solutions for small a/c

The activities will consist in initiating the definition works of the technology developments and demonstration for modern cockpit with overview of relevant regulations and the formulation of recommendations to support the vision of SAT and with inserting analysis from systems leaders, airframes leaders and engaged airframe Core Partner for:

- Consolidation of selected system and architecture definition.
- First CfP in this area with the target to achieve the systems preliminary definition and the hardware development for demonstration.

WP S.5 - Comfortable and safe cabin for small aircraft

The activities will focus on defining the strategies of selection, development and application of new passive multifunctional materials and active insulation materials. The first CfP in this area are planned to 2015. The selection of suitable aerospace materials for their dynamic properties investigation will be done with the first CfP for coupon testing in 2015.

Major milestones planned for 2015:

- Selection of the next batch of Core Partners in airframe (composite WPB1.2 and metallic WP B3.5), System integration (WP B3.4 fly by wire), Systems (S1, S2 more electric), System (S4 cockpit)
- Preparation of CfP
- Initialization of technology developments in airframe, , composite structures
- Consolidation of selected system and architecture definition with contribution of selected Core Partners
- Airframe, Engine and Systems ITD Annual Review

Major deliverables planned for 2015:

- Concept guidelines of initial demonstrators in Airframe, Engines and Systems
- First turbine engine concept, specification of systems and subsystems Updated work plan with inputs of selected Core partners Technical specifications for the systems to be included in demonstrators

Description of activities 2016-2017

ITD Airframe

WP 0.2B - Small Air Transport Overall A/C Design & Configuration Management

Transversal coordination activities of SAT will continue with the aim to prepare base for first set of demonstrators. Successfully selected Core Partners will be implemented in SAT CS2 management processes.

The technical description of the reference and green aircraft shall be updated at Loop 2 in 2016 with results coming the first assessment of technologies investigated.

WP B 1.2 - Optimized Composite Structures

Activities in 2016 - 2017 will be mainly provided by Core partner selected in CPW2. It is expected, that during 2015/early 2016 will be discussed and finalized technical content of work on the main wing box.

During 2016 the material and process selection will be completed starting from the preliminary activity performed during 2015. The activity will also include some manufacturing trials to support the selection. In parallel in 2016 and during 2017 a preliminary sizing of the wing box will be developed.

More details for 2016/2017 will be added after successful implementation of work content of selected CP, based on answer of CP call.

In the work package Optimized composite structures, focused for usage thermoplastics in secondary structures of small aircraft, will be activities in 2016 focused on testing and verification of thermo-mechanical properties of selected thermoplastic materials. There will be tested materials whose properties are not available and in order to verify available values.

The activities planned for 2017 are related to a design and manufacturing of precise thermoplastic parts and development of effective joining and mounting methods.

WP B 2.2 – High Lift Wing (SAT)

Activities in 2016 - 2017 will be mainly provided by partner selected in partner wave 3 at the end of 2015 beginning 2016.

During 2016 selection of technology for high lift will be completed and preliminary design of the demonstration will be performed.

During 2017 the high lift design will be performed with preliminary test specification.

WP B 3.4 - More affordable small a/c manufacturing

WP B 3.4.1 Automated assembling of SAT structures

The main mission for years 2016 and 2017 will be cooperation with CfP partner selected in 2015 on development, implication and testing of the orientation system and simplified programming system for robotic hand. At the same time, parallel development and design of accessories and mobile platform for the hand will run. At the end of the period, works on platform –hand –accessories integration and first programming and testing will start. First accessories will also be produced and delivered and production of first mobile platform will start.

WP B 3.4.2 - Effective Joining Methods of Metal-Composite Hybrid Structures

The activities in 2016 will be directed towards finding a Partner for cooperation on developing the joining method selected in the preceding stage of the project. The development itself will involve identification of relevant parameters of the joint, surface topology, possible joint components such as adhesives, assessment of the manufacturing methodology etc.

In 2017, the activities related to development of the joining methods will continue. Simultaneously, development of the sizing methodology for analytical prediction of the connection behaviour will be initiated.

WP B 3.4.3 - Non jig assembling

At the beginning of 2016 we will select and define in detail suitable shapes of sheet metal flange embossment from shape variants given from WP 3.4.3.3.1. This selection will be based on the FEM analysis. Strength and fatigue tests of the flanges with embossment will be done. Results of these analyses will be used for stress manual.

Next step will be development and testing of suitable technological process for production of these parts, including heat treatment.

At the end of the period, work on design of the advanced experimental assembly will start.

ITD Engines

WP7.1 Lightweight and fuel efficient compression ignition power unit

Post 2015, activities will be mainly dedicated to manage partners (CFP), already described in CFP documents.

SMA activities (in addition to management) may be performed. There will be defined with partners (CFP).

WP 7.2 Reliable and more efficient operation of small turbine engines (19 seats)

CS-GB-2015-09-24 Doc8 Amendment nr. 1 WP 2015-2017

PART B – Page 169 of 295

In the period 2016-2017 the activities will be focused to coordinate activity with Leader (Turbomeca) and Core Partners (to be selected) in developing the installation activity.

ITD Systems

WP7

The WP7 objective within this ITD is to research and develop the application of new and cost effective technologies in the area of systems for a future new generation small transport aircraft.

The main target is to achieve the high level objectives:

- Reduction in the Operational Costs;
- Improved Cabin (noise, Thermal, entertainment) & Flight comfort;
- Safety and Security.
- <u>WP 7.1 Efficient operation of small aircraft with affordable health monitoring systems</u> (PAI)

With selected partner a demonstrator prototype of an innovative electromechanical actuator, with real time health monitoring, will be designed and developed. This actuator type will be taken as reference for primary control surface application on small aircraft. The development of health monitoring system is based on available actuator with high level specification defined by Piaggio.

• <u>WP7.2 More electric/electronic technologies for small a/c</u>

WP 7.2.1 electrical power generation and distribution architecture for more electric SAT

- Electrical Power Generation. A demonstrator prototype for electrical generator will be designed and developed during 2016 and 2017, comprising the electrical machine and power electronic converter, associated cooling system and control enabling the system to operate safety and reliable as a started generation system for small aircraft. An integrated design and modeling approach will be performed to develop an optimized solution with components reduction. The design and development of Electrical Power Generation is based on high level specification defined by Piaggio.
- Electrical Power Distribution. With selected partner a Solid Stated Power distribution will be designed and developed during 2016-2017 based on two voltages level, depending in the application of alternate or direct current, instead of typical low power DC electrical distribution of small aircraft. Virtual and laboratory test bench will be used to identify problems and risk related to the selected architectures.

WP 7.2.2 electrical landing gear architecture for SAT

- With selected partner a demonstrator prototype of an innovative electromechanical actuator for landing gear will be designed and developed. The landing gear type taken as reference for demonstration will be P180 aircraft. The development of

electrical landing gear is based on available specification with high level specification defined by Piaggio.

• WP 7.3 Fly by wire for small aircraft

Demonstration of a representative FBW configuration for small aircraft will be based on existing iron bird and dynamic model of P180. During 2016 design and development of the main modules will be performed to be used for the next test phase. In 2017 the iron bird will be updated with selected modules for test campaign.

• WP 7.4- Affordable SESAR operation modern cockpit and avionic solutions for small aircrafts

Topics will be held and organized by selected CP. Is expected, that Core partner will be selected in CPW2. Detail planning and technical content will be discussed with CP, but areas of work are as follows:

- Affordable SESAR functions in cockpit
- Low-cost navigation and communication systems
- Low-cost computing platforms
- High-integrity electronics

WP 7.5 - Comfortable and safe cabin for small aircraft

WP 7.5.1 Multifunction Thermo-Acoustics insulation of cabin for small aircraft

In year 2016, laboratory testing of different materials for noise and thermal insulation will be initiated. Synergy composite materials will be designed and both passive and active insulation technologies will be investigated.

WP 7.5.2 Advanced structural design of crashworthy configurable seats

In the 2nd Q of 2016, Basic design and calculation manual for seat development will be finished.

In the beginning of 2016, CfP for dynamic material properties will be launched. The main objective of this CfP is to create a database of dynamic material properties for common materials used in aerospace industry. The end of this CfP is planned to the 1st Q of 2017.

In 2017, both design and calculation of the first seat demonstrator intended for manufacturing will be finished. First manufactured seat prototype for testing will be ready by the end of 2017.

WP 7.5.3 Thermal comfort in cabin for small aircraft

In year 2016, computational model for assessment of thermal comfort will be prepared and validated.

The main efforts for year 2017 will be directed towards multidimensional analysis of thermal comfort factors.

Milestones and Deliverables for 2016-2017

ITD Airframe Milestones

Work	Demonstrator	Milestone	Target
Package			date
WP 0.2		Airframe, engine, system ITD – Support Steering	Q4/2016
		Committee for SAT transversal activities	Q4/2017
		Risk Management	Q4/2016
			Q4/2017
		Preparation of the annual reports	Q4/2016
			Q4/2017
		Reference and green Aircraft L2	Q4/2016
WP 1.2	Optimized	Start of activities of partners selected in CfP calls	Q1/2016
	Composite		
	Structures		
		Selection of material and cost efficient production	Q3/2016
		technologies	
		Wing design concept and preliminary sizing.	Q3/2017
WP 2.2	High Lift Wing	Selection of technology	Q2/2016
		Preliminary design of the demonstration	Q4/2016
		Preliminary test specification	Q3/2017
		High lift design	Q4/2017
WP 3.4	More affordable small a/c manufacturing	Start of activities of partners selected in CfP calls	Q1/2016
		Decision on the amount of properties and parameters to be tested and analysed for effective joining methods	Q4/2016
		Production of first part with embossed flange by using non-jig technology	Q2/2017
		Integration of the robotic hand - assemblage of platform -hand -accessories system	Q4/2017

ITD Airframe Deliverables

WBS	Demonstrator	Deliverable	Target
WP 1.2	Optimized	Definition of mechanical test matrix and	Q2/2016
	Composite	technological trials	

	Structures		
		Selection of material and cost efficient	Q3/2016
		production technologies	
		Material allowable assessment	Q2/2017
		Wing design concept and preliminary sizing.	Q4/2017
		Production process design and simulation	Q4/2017
WP 2.2	High Lift	Selection of technology	Q2/2016
	Wing		
		Preliminary design of the demonstration	Q4/2016
		Preliminary test specification	Q3/2017
		High lift design	Q4/2017
WP 3.4	More	Report on thermo-mechanical properties of	Q4/2016
	affordable	selected thermoplastic materials	
	small a/c		
	manufacturing		
		Report on design and production of precise	Q3/2017
		thermoplastic parts	
		Simplified programming system for robotic hand	Q2/2017
		Report on all the relevant aspects of the selected	Q4/2017
		manufacturing methodology	
		Stress manual for embossed flanges	Q2/2017

ITD Systems Milestones

Work	Demonstrator	Milestone	Target
Package			date
WP 7.1	Electromechanical	Preliminary Design review	2016-Q3
	actuator with HM	Critical Design review	2017-Q4
	design		
WP	Electrical power	Preliminary Design review	2016-Q3
7.2.1	generation and	Critical Design review	2017-Q4
	distribution		
WP	Electrical landing	Preliminary Design review	2016-Q3
7.2.2	gear	Critical Design review	2017-Q4
WP 7.3	Fly by wire	Preliminary Design review	2016-Q3
		Critical Design review	2017-Q3
WP 7.4	Cockpit and	Affordable SESAR Cockpit Architecture for	2016-Q4
	avionics solutions	SAT	
		Technology Element & System Design and Gate	2017-Q4
		Reviews (Batch 1)	
WP 7.5	Multifunction	Initiation of material testing for active and	2017-Q2
	thermo acoustic	passive insulation	
	insulation		
	Crashworthy	Dynamic material properties database	2017-Q1
	Configurable		
	Seats		
	Thermal comfort	Thermal comfort computational model	2016-Q4
		preparation	

ITD Systems Deliverables

WBS	Demonstrator	Deliverable	Target
WP 7.1	Electromechan ical actuator with HM design	 Phase 1 Preliminary Design: Requirement specification and HM approach Definition of sensoring for EMA components Test campaign of each EMA component (damage and undamaged) with sensors Mathematical Modeling EMA with HM Phase 2 Design development 	2016-Q3 2017-Q4
		 Monitoring system design and integration in the actuator electronics Monitoring system design and integration in 	

WBS	Demonstrator	Deliverable	Target
		the mechanical part of the actuator	
WP 7.2.1	Electrical power generation and distribution	 Phase 1 Preliminary Design: Requirement and specification for start generator system Requirement and specification for electrical power distribution Trade off study of starter generator topology, power electronic converter including cooling. Trade off study of electrical power distribution architecture. Test specification and Test preparation on components (converter, inverter, power load management, etc) Modeling of starter generator for supporting trade off and functional and behavior Modeling electrical power distribution based 	2016-Q3
		on solid state power control	2017-Q4
		 Phase 2 Design development Design and integration of electrical power generation and distribution systems 	2
WP 7.2.2	Electrical landing gear	 Phase 1 Preliminary Design: Requirement and specification for electromechanical on P180 LG Tradeoff study on architecture for: extension and retraction actuation, steering and braking 	2016-Q3
		Phase 2 Design developmentDesign and integration on electrical LG	2017-Q4
WP 7.3	Fly by wire	 Phase 1 Preliminary Design: Requirement and specification for affordable fly-by-wire Modeling of FBW system architecture Design and development of main modules Preliminary test on iron bird of FBW modules 	2016 2017 Q4
WP 7.4	Cockpit and avionics	Affordable SESAR Cockpit Architecture for SAT	2016-Q4

WBS	Demonstrator	Deliverable	Target
	solutions		
		Technology Element Prototypes & Lab Validation	2017-Q4
		(Batch 1)	
WP 7.5.1	Multifunction	Initiation of material testing for active and passive	2017-Q2
	thermo	insulation	
	acoustic		
	insulation		
WP 7.5.2	Crashworthy	Dynamic material properties database	2017-Q1
	Configurable		
	Seats		
WP 7.5.3	Thermal	Thermal comfort computational model preparation	2016-Q4
	comfort		

Implementation

The activities in the Small Air Transport Transverse Activity (TA) will be performed following the general principles of the Clean Sky 2 membership and participation.

Piaggio and Evektor, as the TA Leaders, will perform the main activities related to the technology development and demonstration as transversal activities in the different ITD. Significant part of the work will be performed by Core Partners, supporting the leaders in its activities. Finally, another part of the activities will be performed by Partners through Calls for Proposals for dedicated tasks.

Piaggio and Evektor, as Leaders, signed Grant Agreement for Members (GAM) for Airframe and Systems in order to perform the work. These GAMs will cover all the work 2016-2017 of the Members in this TA. The Core Partners are selected through open Calls for Core Partners (two in the ITD Airframe, one in the ITD Engine and one in the ITD System) and the retained applicants will accede to the existing Grant Agreement for Members. Partners will be selected at a later stage through Calls for Proposals and will be signing the Grant Agreement for Partners. They will be linked to the TA activities through the Coordination Agreement.

9.9. ECO DESIGN TRANSVERSE ACTIVITY

Eco design transverse activity in *Clean Sky 2* will be developed based on the objectives and action plan implemented in previous period.

The activity leader (Fraunhofer Gesellschaft) will continue its effort in guiding the ITD/IADPs toward the implementation of the eco design theme, aimed to support future aeronautical products technologies with a lower environmental footprint, profiting from a common and synergetic approach for areas of interest, requirements, Life Cycle Assessment (LCA) and guidelines.

The action implementation, due to its novelty, requires a step and consistent approach with ITD/IADPs to maximize its benefits.

In 2016-17 Eco design transverse activity major area of activity are therefore as follows:

- Continuing to support ITD/IADPs platforms and technology streams though a continued and structured cooperation in the frame of eco-committees and disciplinary teams, proper advising in quantifying the benefits and accelerating the selection of new solutions considering environmental, sustainability and socio-economics aspects.
- Cooperating with ITD/IADPs in the VEES (Vehicle Ecological Economic Synergy) theme to consolidate a technology mapping, verify interests and opportunities and select the most interesting areas for eco-technology subsequent development (i.e. Material, processes, manufacturing, Re-use, End of life,..).
- Continuing in the definition in the frame of EDAS (Eco design analysis) theme of an expanded and enhanced LCA data base as a 'Hybrid platform' together with proper improved and innovative analytical tools and processes able to simulate a wider possible range of potential solutions.
- Encourage the proposition of new Eco themes through open calls and workshops to highlight new ideas, methodologies and reinforce eco-data collection and supply chain integration.
- Open possibly the view on other sectors to import new promising solutions for aeronautics.

Description of activities 2015

The Eco-Design activity has a *baseline*, *mainline* and *top level delivery* basis. This characterises the interactions with the SPDs and through them the output to the TE.

Work units represents the core of the activity through a proper and defined collaboration to be established with Eco-Design Life and REcycle disciplines (MPR, production, end of life) and SPDs.

Baseline delivery

The *baseline* annotates the take-up of technologies from an eco-innovation angle for the benefit of improving SPD activities either by specific or general value issues. The main duty for this stands out through the **Eco-Design Life and REcycle** theme reference which is an orientation for current and forward looking technology pools.

It is important to note that the SPDs have addressed strong *technology streams*. These have a component / parts / system and specific vehicle orientation. Eco-Design unifies the effort aimed to specific clean technology and *process improvement* through the following main disciplines:

- Next Generation Life Scoping and Identification Strategy
- Materials, Processes and Resources (MPR)
- Manufacture/ Production
- Service to component and System (MRO, financing, accounting, storage, inside-outside gate processes, alt. parts/ COTS material flow, logistics)
- Re-Use Phase
- End of Life
- Integration/ Field Assembly-Disassembly- Separation
- Alternative Sectoral Applications
- Use Phase (complimentary reference access between TE and Eco Design: flight physics and operations of block time versus ground phase impact of eco design)

To pursue the effort in Clean Sky, new *life technology value* approaches are envisaged to ensure fresh technology alternatives are made available. This baseline can grow and develop continued improvement also through competitive calls to be defined in scope.

Mainline delivery

The 'mainline' delivery' is addressed by the coordinated impact orientation agreed with the SPD and to be developed in the early phases of the programme; obviously different vehicles, systems will have a different weighted approach depending on current developments. This is mostly accomplished by selected allocation of identified *Eco-Design work units into the SPD-WP-plot*, supported by *Eco-Design analysis*.

Eco-Design needs real life technology ensembles, and is dependent on a concept to track complete processes, complete vehicles and complete architectures. This can be formed on building blocks (as accessible *modules*) from the perimeter of Eco-Design in the respective SPD. Eco-Design Analysis then validates the vehicle-level life cycle impact.

These concepts will not be able to contain, since the beginning, all the virtues of life cycle variables and working towards an optimum; this has to be grown in realistically without any technology lock-in on any side. A *coordinated forward looking approach* has to be found, combining best synergies to get the respective full air-vehicle picture, working with high performance issues.

Eco-Design will define an **Eco Hybrid Platform (EHP)**, in view of a **D**esign for **E**nvironment (DfE) vision, which is totally *life cycle plus* (LCA+) driven in its design to ensure transversal purpose. This would be a major advance from the present Eco-Design delivery.

Top level delivery

The *top level delivery* pertains to the hand-in-hand delivery through-put of Eco-Design with the ITD/ IADP benefit analysis to the needs of the Technology Evaluator, to complement its global socio-economic demand analysis.

Generally, but not exclusively, this will be based on results in a *big impact technology pathway* (**BITP**) format which will be served also to the examination of industrialisation scoping of the ITD/ IADPs.

In conjunction with that scoping, Eco-Design will also deliver the respective socio-economic derivatives, including work effort improvements (e.g. through human interface assisted automation in production).

Milestones and Deliverables 2015

In **2015** the program will develop, extending to the other main tasks to define the team work, interactions, technology scoping and LCA tools new requirements, including economics, financing processes. Top level activity on the socio-economic derivative along with the ecolonomic harmonisation concept (link with TE and ITD/ IADP respectively) will be then activated as well. A second batch of CFP partners will be selected to support the activities.

LCA & MPR-workshops are organized during these years, in view of dissemination and public feedback. Complementarity and excellence issues for the topics' proposals will be supported through the Eco Design TA coordination committee.

Major milestones planned for 2015:

- First Eco Design CFP topics definition and launch
- 1st Coordination Steering Committee launched on the remit of the GB and CS Programme Office; Importantly, sub working groups for Eco-Design Analysis and Vehicle Ecological Economic Synergy are set up
- Description of Work reference for the first major period 2015 to 2017 is completed with consensus through the coordination steering committee
- Selection of the first batch of Partners
- Selection of the second batch of Partners
- Integration of the future CS GMM requirements for the TA
- Work-units set-up in the project data management system
- Clean Sky Materials, Processes & Resources Data Base in secured augmented functionality
- Eco (compliance) matrix for EH proposal completed as input to ITD/ IADP
- Eco Statement, now in hands of TA

• ES 2015 in the advanced scope of Clean Sky 2 – see global targets.

Major deliverables planned for 2015:

- High level description of each SPD objectives and requirements prioritisation as input
- Arbitration of ecolonomic targets and expected LCA/flow logic methodologies
- Tech/Work-units definition and collocation of interactions: Work units-Work correspondence table maturation c.f. JTP
- Clean Sky Major Workshop "MPR and LCA" State of the Art and New Frontiers Participant socio-economic "check-in check out" tableau definition
- Consolidation of objectives and requirements
- Progress on LCA/flow logic methodologies needs
- Clean Sky Major Workshop "MPR and LCA" State of the Art and New Frontiers
- Second Eco Design CFP topics definition and launch
- Eco tasks scope definition per SPD
- LIFT Technology description and new frontiers
- Effects on CS Materials, Processes and Resources(MPR) Data Base functionality
- LIFT-interfaces definition
- TA detailed plan and master technical GANTT
- First deliveries of the selected CfP projects (state of the art plus socio-economic check-in)
- First down selection reports of conceptually validated technologies on selected components
- LIFT-LCA tools interfaces, tracing results by technology examples
- Eco Hybrid platforms scoping and definition
- ECOTech scoping and definition
- First deliveries of the complimentary member contributions
- Concept of key performance Indices maps, foot prints, system eco categories, Regulation hotspots wrt. REACH etc.
- First analysis of ITD / IADP configurations proposed
- Conception of new architectures beyond the current technologies
- Eco architecture scoping
- Strategy paper eco design and systems
- Strategy paper eco design and airframe
- Review of Eco Design ITD high TRL population for application of the new didactic Eco Design eco-compliance population
- validation of new process impacts with first available configuration(s) from the ITD/ IADP
- First SOA tools and and substances in metal versus composites major reference manufactory process chain ensemble measured for LCA inputs
- Eco statements planning and global output for CS 2
- Definition and first traced values for the RRQ, GPP and SES key Performance Indicators socio-economic charter
- Input of SPD ecolonomic analysis approach, giving at least the SLCA (Simplified LCA) reference

- Provision of Supplier LCA module
- SWOT analysis of Eco ITD LCA contributing to LCA+ assets
- Tools requirements LCA and ecolonomic harmonisation with respect to the respective user benefit analysis of each major integrator

Major Milestones planned for 2016-2017

- Eco technology mapping and down-selection consolidation (ITD/IADPs priorities)
- Work-units set-up in Eco TA and ITD/IADPs
- LCA data base initial concept in new functionality
- First preliminary Eco statements released
- Call topics definition and launch

Major deliverables for 2016-2017

- Update of Eco design content, requirements in ITD/IADPs
- Consolidation of ecolonomic targets, LCA/flow logic
- Eco technologies maturation updated road-map (including partners)
- Eco workscope definition for 2018-2019 GAM (SPDs, Eco TA).

Implementation

The activities in the Eco Design Transverse Activity (TA) will be performed following the general principles of the Clean Sky 2 membership and participation.

Fraunhofer, as the TA Leader, will perform the main activities related to the technology development and demonstration in the TA. Significant part of the work will be performed by Core Partners, supporting the TA leader in its activities. Finally, another part of the activities will be performed by Partners through Calls for Proposals for dedicated tasks.

Fraunhofer, as the TA Leader, will sign the one Grant Agreement for Members (GAM) in order to perform the work. This GAM will cover all the work of the Members in this TA. The Core Partners are selected through open Calls for Core Partners and the retained applicants will accede to the existing Grant Agreement for Members. Partners will be selected at a later stage through Calls for Proposals and will be signing the Grant Agreement for Partners. They will be linked to the TA activities through the Coordination Agreement.

There are no topics opened for the first call for Core Partners for this TA.

9.10. TECHNOLOGY EVALUATOR

A Technology and Impact Evaluation infrastructure is and remains an essential element within the Clean Sky JTI. Impact assessments evaluating the performance potential of the Clean Sky 2 technologies both at vehicle level and at relevant aggregate levels such as at Airport and ATS level, and currently focused on noise and emissions, will be retained. Where appropriate they will be expanded to other relevant environmental or societal impacts (e.g. mobility benefits or increased productivity).

For vehicle concepts arising from the IADPs, the core aircraft performance characteristics (at the so-called 'mission level') will be reported by the IADP and TE impact assessment will focus on aggregate levels. For those Clean Sky 2 ITDs technologies not feeding into an IADP aircraft model, the TE will build up its own Mission Level assessment capability, also to assess innovative long term aircraft configurations. Thus, an aircraft-level synthesis of these results via 'concept aircraft' is possible and the respective ITD results can be shown at aircraft level and evaluated within the Airport and Air Transport System alongside the IADP results. In summary, the Technology Evaluator consists of three major tasks:

- Monitoring of *Clean Sky 2* achievements vs. defined environmental and societal objectives;
- Evaluation at Mission Level by integrating selected ITD outputs into concept aircraft / rotorcraft;
- Impact Assessments at Airport and ATS Level using IADPs and TEs concept aircraft / rotorcraft.

Description of activities 2015

The 1st Clean Sky 2 TE assessment is foreseen for 2017. CS2 TE activity will start in July 2015. The 2015 activities will be preparatory work for the 1st assessment models input and output specifications. CS2 TE integrated planning will be started including the definition of the 2015 CS2 reference aircraft. It is assumed that SPDs will contribute to this definition. The existing Clean 1 TE tool suite will be reused, while the need for additional tools and an extension of the evaluation framework will be identified in order to address the extended scope of the CS2 TE. CFP/CFT/CSA definition will be done as appropriate.

WP0 TE management

Further CFP topic descriptions will be prepared.

WP1 TE scope and set up

The overall scope and set-up of CS2 TE is covered through WP1. WP1.1. will define the TE assessment metrics to be applied based on the SPDs objectives in terms of environment, mobility and socio-economic aspects. Additionally the CS2 TE reference points will be defined for 2015 state of the art aircrafts.

CS-GB-2015-09-24 Doc8 Amendment nr. 1 WP 2015-2017

The TE inputs and outputs will be defined through WP1.2. This encompasses the inputs from SPDs and the outputs of the TE. TE timing and integrated planning with the SPDs for the whole Clean Sky 2 project will be discussed.

WP2 TE Interfacing with SPDs and transversal activities

WP2 covers the interfacing between the TE and the SPDs, i.e. Airframe, Engine and Systems, Large Passenger Aircraft, Regional Aircraft and Fast Rotorcraft. In 2015 two to three meetings with all SPDs will be held for to discuss TE requirements and work plan as well as WP1 issues and deliverables.

Main milestones / deliverables 2015

Milestones will be those done through the WP2 "interfacing with SPDs and transversal activities" and the definition of the CFP/CFT/CSAs.

Milestones planned for 2015:

- Coordination and interaction with SPDs to define Clean Sky 2 TEs integrated planning and inputs / outputs
- Definition of the Call mechanisms to be used for the TE and the launch of further Calls

Deliverables planned for 2015:

- Definition of CS2 TE set-up, methodology, metrics, 2015 reference aircrafts
- 1st Definition of CS2 TE integrated planning

Description of activities 2016-2017

The 1st Clean Sky 2 TE assessment is foreseen for 2017. In 2016 definition and modelling of the 2015 reference aircraft will be finished and an update of the CS2 TE integrated planning performed. Preparatory activities for airport and ATS levels will be performed for the 2017 assessment. Definition of advanced TE concept aircraft modelling will be started.

Description of activities 2016

WP0 TE management

Further CFP topic descriptions will be prepared.

WP1 TE scope and set up

The overall scope and set-up of CS2 TE is covered through WP1. WP1.1. will define the TE assessment metrics to be applied based on the SPDs objectives in terms of environment, mobility and socio-economic aspects. Additionally the CS2 TE 2015 state of the art reference aircraft will be defined.

CS-GB-2015-09-24 Doc8 Amendment nr. 1 WP 2015-2017

The TE inputs and outputs will be defined through WP1.2. This encompasses the inputs from SPDs and the outputs of the TE. TE timing and integrated planning with the SPDs for the whole Clean Sky 2 project will be discussed.

The results of the 2015 deliverable will be updated for WP 1.1 and WP 1.2. Definition and modelling of the 2015 reference aircraft will be finished. The modelling of the 2015 reference aircraft will be performed by the SPDs in close interaction with CS2 TE.

In WP1.3 Consistency with SESAR and other projects like environmental CSAs in Horizon 2020 will be checked and discussed.

WP1.4 will specify the 2017 planned CS2 TE 1st assessment and update the TE overall integrated planning.

WP2 TE Interfacing with SPDs and transversal activities

WP2 covers the interfacing between the TE and the SPDs, i.e. Airframe, Engine, Systems, Large Passenger Aircraft, Regional Aircraft and Fast Rotorcraft. In 2016 regular three months meetings will be held to discuss WP1 issues and deliverables.

WP3 TE independent integration on Mission level

As recommended by external reviewers, a reinforced TE Mission Level modeling capability for aircraft will be developed in WP3. The goal is to allow the generation of TE aircraft models at a conceptual design level. This environment would be capable to take into account specific aspects of Airframe, Engine and Systems technologies. In coordination with SPDs a set of technologies will be defined as preparation for future TE concept aircraft modelling for 2035 and 2050 concept aircraft.

WP4 TE airport impact assessment

Airport scenarios will be prepared for the 2017 assessment.

WP5 TE ATS impact assessment

ATS fleet and traffic scenarios will be defined for the 2017 assessment. Definition of other long term scenarios will be started.

Main milestones / deliverables 2016

Milestones in 2016 will be:

- Coordination and interaction with SPDs to define Clean Sky 2 TEs integrated planning and inputs / outputs
- Delivery of CS2 reference aircraft models from SPDs to the TE

Deliverables in 2016 will be:

• Update of CS2 TE integrated planning

CS-GB-2015-09-24 Doc8 Amendment nr. 1 WP 2015-2017

- Specification of 2017 assessment
- Definition of airport and ATS fleet and traffic scenarios
- Preparation and specification of CS2 TE concept aircraft modelling

Description of activities in 2017

A 1st assessment will be performed at mission level comparing the CS2 reference aircraft with the CS1 reference aircraft. At global fleet level the assessment will compare CS1 reference fleet with a CS2 reference fleet. The same will be done for airport fleet assessments.

Main milestones / deliverables 2017

• Performance of 2017 assessment

Implementation

The activities in the Technology evaluator Transverse Activity (TA) will be performed following the general principles of the Clean Sky 2 membership and participation.

DLR, as the TA Leader, will perform the main activities related to the technology development and demonstration in the TA. Significant part of the work will be performed by Core Partners, supporting the TA leader in its activities. Finally, another part of the activities will be performed by Partners through Calls for Proposals for dedicated tasks.

DLR, as the TA Leader, will sign the one Grant Agreement for Members (GAM) in order to perform the work. This GAM will cover all the work of the Members in this TA. The Core Partners are selected through open Calls for Core Partners and the retained applicants will accede to the existing Grant Agreement for Members. For the TE GAM, the Consortium Agreement will not be applicable, due to it nature of transverse activities.

Partners will be selected at a later stage through Calls for Proposals and will be signing the Grant Agreement for Partners. They will be linked to the TA activities through the Coordination Agreement.

There are no topics opened for the first call for Core Partners for this TA.

10. CALL ACTIVITIES IN 2015-2017

10.1. CALLS FOR CORE-PARTNERS

10.1.1. Role of Core Partners and their accession as JU Members

Core Partners will be Members of the JU. They will have a strategic and long-term commitment to the Programme, and will perform core tasks and bring key capabilities to implement the Programme through the research actions in which they are involved. Core Partners will bring a significant level of in-kind contribution that is consistent with the indicative total value of each Topic and further activities which may be performed, where applicable, in the relevant IADP/ITD

Core Partners' responsibilities will include:

- Performing technological research activities, reflecting the core activities of the programme, aimed at a significant advance beyond the established state-of-the-art, including scientific coordination;
- Contributing to the preparation and management of integrated demonstrators, proving the viability of new technologies with a potential economic advantage, up to TRL 6
- Sharing other key activities such as work package management, dissemination of research results and the preparation for their take-up and use, including knowledge management; and activities directly related to the protection of foreground. This will also include acting where appropriate as a Topic Manager in the Calls for Proposals within the relevant Work Package for which they are responsible, and consequently, monitoring the activities of the relevant Partner(s) selected by the JU by the Calls for Proposals;
- Participate to the relevant Steering Committees of the IADP/ITD and be represented in the Governing Board of the JU
- Co-determine the direction of the Programme through its governance entitlements.

Core Partners will be selected on the basis of topics launched through the Calls for Core Partners. Applicants wishing to become Core Partners in the Clean Sky 2 Programme shall submit applications against one or more topics describing their key capabilities and competences and a description of the work to be performed in response to the topics. The funding shall be allocated following evaluation of proposals by independent experts, the ranking list submitted to the Governing Board for acceptance and the highest ranked applicants subsequently invited to commence negotiations which, upon successful conclusion will lead to a formal application for membership of the JU to the Governing Board. On accession as member the applicant's agreed activity will be absorbed in the Grant Agreement for Members and will become eligible for funding by the JU. The selected Core Partners will negotiate with the JU their accession to the Grant Agreement for Members (by signing an accession form) which will be already signed, where appropriate, between the JU and the Leaders of the relevant IADP/ITD/TA. The negotiation and accession stage will include the integration of the proposal, the work packages and technical activities of the Core Partner into the Annex I (Description of work and estimated budget) of the relevant IADP/ITD/TA Grant Agreement for Members. The Annex I will be subject to updates and revisions based on the multi-annual grant agreements framework in line with the multi-annual commitments and the programme management decision-making rules and governance framework under the CS2 Regulation.

The technical activities of the Core Partners will have to be aligned with the Programme objectives and strategic direction laid down in the Development Plan of the Clean Sky 2 Programme which will derive from the "Clean Sky 2 Joint Technical Programme" and will be referred to in the Grant Agreement for Members.

Based on the above and in the light of the specific role of the Core Partner in the implementation of the Programme and JU governance structure, other activities in addition to the technical proposal of the topic may be performed by the Core Partners and be funded by the JU. In the course of the implementation and updates of the multi-annual Programme when the implementation of other areas of the Programme require the specific key capabilities of the Core Partners and its level of technical involvement in the implementation of the ITD/IADP/TA objectives.

The JU will define on the one hand, when the capabilities required and other areas of activities to be performed in an IADP/ITD/TA may be covered/absorbed by the existing level of capabilities at IADP/ITD/TA Members level, subject to a technical assessment of the JU and based on the Members multi-annual grant management process, and on the other hand when the capabilities required necessitate a call to be launched by the JU.

10.1.2. Definition of Topics for the Calls for Core Partners

The description of the Topic will define the key capabilities and capacity required to the applicants to implement the Programme in the relevant IADP/ITD area and the scope, goals and objectives of the activities to perform the topic. The indicative average total value of a Topic for the selection of Core Partners will be approximately 10 M€ throughout the Programme.8

⁸ This indicative average total topic value of $10M \in$ is set in a way to achieve at global and individual level a real strategic contribution and level of investments of the Core Partners to the Programme in the light of the total budget of the Programme (1,755 B€), the level of in-kind contribution to the Programme to be brought by the Core Partners as Members of the CSJU (Article 4 of the Statutes) and the 30% maximum share of funding envisaged for Core Partners as set out in the CSJU Regulation.

The description of the overall Clean Sky 2 Programme is the "Joint Technical Programme [first published by JU on the 27th of July 2014]⁹ which may be regarded by the applicants to clarify the context of the topics within the overall strategic objectives of the Programme and the relevant IADP/ITD area.

Content of the Core Partner Topic description:

- IADP/ITD or TA containing the activity and of the CS2 Leader launching the topic;
- topic area and its relation to the strategic objectives of the IADP/ITD;
- indicative funding value of the topic over its foreseen full duration;
- expected scope of work and contributions of the core partner within the IADP/ITD;
- short/medium term objectives/milestones; required output; timeframe, major deliverables;
- key capabilities, operational capacity and competences required to implement the Programme and to adequately deal with the risks associated to the activity under the topic and the Programme area (both at IADP/ITD and applicant level);
- requirements related to the operational capacity (level of competences, level of technical capabilities, availability and capacities of specific resources, equipment, machineries track record etc.) and any specific requirement such as (e.g.) Design Organization Approval [DOA], Production Organization Approval [POA], etc.;
- any specific legal, intellectual property, confidentiality and liability aspects in line with the provisions under the JU Model Grant Agreement for Members¹⁰ and with the IADP/ITD Consortium Agreement¹¹;
- specificities related to Transversal Activities (TAs) where contributions stemming from the topic are relevant to one or more of the IADP/ITDs in addition to the TA itself.

Complementary Activities¹²

Applicants may propose complementary activities and innovative solutions within the general topic area related to the topic(s) for which they are applying and within the scope of the IADP/ITD where they can demonstrate that their capabilities and these activities as proposed:

- would be in line with the Programme's key goals and objectives;
- would represent an enhancement or improvement of the content of an IADP/ITD;
- would lead to a demonstrable additional move beyond the state of the art in the general area of the topic as published.

⁹ The Clean Sky 2 "Joint Technical Programme" is the high-level programme as published by the CSJU following the independent evaluation performed on the work packages, technology streams and demonstrator projects proposed by the Leaders via the "Joint Technical Proposal." *The Joint Technical Programme" will be implemented and updated across the duration of the Programme and of the CSJU in the form of a "Development Plan » to be formally approved by the CSJU which will define and update the full roadmap of the Programme.*

¹⁰ To be published by the CSJU at the launch of the call

¹¹ To be published by the CSJU at the launch of the call or in due time before the start of the negotiation

¹² Applicable to calls for Core Partners only. Complementary activities shall not be misunderstood with the additional activities defined in Article 4.2 of CSJU Regulation.

10.1.3. First Call for Core Partners JTI-CS2-2014-CPW01

The first Call for Core Partners was launched on 9 July 2014 and closed in November of that year, with evaluations concluded in February 2015. The negotiations with top-ranked applicants in 26 topics are on-going at the moment of adoption of this Work Plan and accession as Members of the JU and the inclusion into the relevant Grant Agreements for Members is foreseen in the third and fourth quarters of 2015. The list and full description of topics are available in Annex I: 1st Call for Core-Partners: List and Full Description of Topics of the Work Plan 2014-2015.

(see also separate document published on the <u>Participant Portal</u>)

10.1.4. Second Call for Core Partners JTI-CS2-2015-CPW02

The second Call for Core Partners was launched on 16 April 2015 and will close on 30 July 2015. The evaluation of proposals will take place in the fourth quarter of the year with negotiations due to commence with the top-ranked applicants from December 2015. Technical activity of the selected new Members will begin from the second quarter of 2016. The list and full description of topics are available in Annex IV: 2nd Call for Core-Partners: List and Full Description of Topics of the Amendment nr. 2 to Work Plan 2014-2015.

(see also separate document published on the <u>Participant Portal</u>)

10.1.5. Third Call for Core Partners JTI-CS2-2015-CPW03

The JU plans to launch a third call for core partners in October 2015.

The list and full description of topics are available in Annex III: 3rd Call for Core-Partners: List and Full Description of Topics of the Amendment nr. 1 to Work Plan 2015-2017.

10.1.6. Fourth Call for Core Partners JTI-CS2-2016-CPW04

The JU foresees a fourth call for core partners to be launched in the second quarter of 2016. Further information on the topics to be opened for this call will be available at a further update of this work plan and in time before the call is launched according to the JU's process.

10.2. CALLS FOR PROPOSALS

A first Call for Proposals (for Partners or 'complementary grants') was launched in December 2014. Grant implementation for these beneficiaries will commence in the second quarter 2015 and technical activity is forecast to kick off from December 2015.

The second and third Calls for Proposals are foreseen in July 2015 and January 2016 respectively.

A fourth, fifth and sixth Calls for Proposals (for Partners or 'complementary grants') are foreseen to be launched in July 2016; January and July 2017 respectively.

Partners

Partners will carry out objective driven and applied research activities aiming at developing new knowledge, new technologies and solutions that will bring a contribution to one of the actions as defined in the Programme and developed in one of the IADPs/ITDs/TAs. The Partners' activities will be performed under the technical monitoring of the private Member acting in the Call for Proposal process as Topic Manager [see general annexes].

The Partners' activities are defined through open topics proposed by the private Members of the JU for the Calls for Proposals. Upon the validation of these proposed topics by the JU in terms of innovation and/or new knowledge to result, they are launched by the JU in the Calls in order to support and complement the Programme's research and innovation activities where appropriate. Special consideration is given by the JU to the appropriate balance of lower TRL and longer-term research actions versus innovation-oriented efforts called for in the topics, and the leverage and supply chain access made available to SMEs.,

The lists of Call topics and their short summary and indicative budget form part of the JU Work Plan; their descriptions are defined in the Call Fiche. Topics for Partners will be smaller in terms of magnitude and duration than the Topics for Core Partners.

The Calls for Proposals will be subject to independent evaluation governed by the rules appended to this Work Plan and/or published with the topics on the participant portal. Upon selection, the Partners will sign a Grant Agreement for Partners with the JU and their contribution will be made to the research activities which are performed by one or several CS2 Members in the frame of their Grant Agreement for Members. Partners will not become members of the JU and will not be expected to contribute to the running costs of the JU. Similarly, they will not participate in the management of the IADP/ITDs/TAs concerned.

10.2.1. Definition of Topics

Partners will be selected on the basis of Topics which will be launched through the Calls for Proposals (CfP). Applicants interested in becoming Partners in the Clean Sky 2 Programme must submit proposals against one or more Topics. The proposals will be evaluated and the highest ranked proposals will be selected for funding by the JU.

The description of Topics will define the scope, goals, objectives and estimated duration of the activities to be performed by the successful applicant upon being selected a Partner.

The Topic description will be described in the call text.

Content of the Topic description:

- The name of the IADP/ITD to which the activity is linked;
- the proposed scope of work and tasks outputs as required within the IADP/ITD;
- an indicative total action value, no maximum value will be set;
- the alignment with strategic objectives of the IADP/ITD;
- a clear description of the areas or fields where the applicant is requested to bring new knowledge, new technologies or solutions
- the expected overall contribution: output, timeframe, deliverables and milestones;
- the competences required to run the action (expertise and skills, capabilities and track record) and to deal with risks associated to the activity (both at project and applicant level);
- the requirements related to the operational capacity (level of competences, level of technical capabilities, availability and capacities of specific resources, track record etc);
- any specific legal, intellectual property and liability aspects in line with the provisions of the JU model Grant Agreement for Partner and with the IADP/ITD Consortium Agreement or Implementation Agreement;
- Any specific confidentiality and competitive issues and any specific requirement (e.g holding a valid Design Organization Approval [DOA]; Agreement, Production Organization Approval [POA], etc.);

10.2.2. Technical implementation of the Partner's actions within the IADP/ITD -Access rights between private Members and Partners

The contribution of the Partner to the activities of the private Member and the objectives of the relevant IADP/ITD requires a close cooperation between the Topic Manager and the Partner selected by the JU to execute the work and implement the action under the Grant Agreement for Partner.

When assigned as Topic Manager in a Call for Proposals, the private Member shall monitor that the activities of the selected Partner are properly technically implemented and meet the objectives of the IADP/ITD and to provide a timely technical feedback/opinion to the JU which is in charge of the validation and approval of reports and deliverables.

In order to ensure an adequate framework for the cooperation between the private Member and the Partner, the latter is requested either to accede to the Consortium Agreement of the IADP/ITD, where applicable, or to negotiate and sign an implementation agreement with the private member which will define the framework of the cooperation.

In order to ensure the correct implementation of the action, a mutual access rights regime shall apply to the Topic Manager and the selected Partner. The access rights regime shall apply at action level. More specifically the Topic Manager and the selected Partner shall grant mutual access rights under the same conditions to the background for implementing their own tasks under the action and for exploiting their own results. Specific provisions will be laid down in the respective Model Grant Agreement for Members and Model Grant Agreement for Partners¹³.

10.2.3. First Call for Proposals (for Partners) JTI-CS2-2014-CfP01

The first Call for Proposals for Partners JTI-CS2-2014-CFP01 was launched in December 2014. The call closed on 31st March 2015 and evaluations were undertaken in May 2015. Grant implementation is foreseen in the 3rd quarter of 2015 with a start of research actions from December 2015. The list and full description of topics are available in Annex III: 1st Call for Proposals (for Partners): List and Full Description of Topics of the Amendment nr. 1 to Work Plan 2014-2015.

(see also separate document published on the <u>Participant Portal</u>)

10.2.4. Second Call for Proposals (for Partners) JTI-CS2-2015-CfP02

The second Call for Proposals for Partners JTI-CS2-2014-CFP01 will be launched in July 2015. The Call topics and their brief summaries and indicative values are reminded in Annex III: 2nd Call for Proposals (for Partners): List and Full Description of Topics of Work Plan 2015-2017.

The list and full description of topics is available via the Participant Portal in the *Call Text*: 2^{nd} Call for Proposals (CFP02): List and Full Description of Topics.

10.2.5. Third Call for Proposals (for Partners) JTI-CS2-2016-CfP03

The third Call for Proposals for Partners is foreseen to be launched in January 2016. The Call topics and their brief summaries and indicative values will be appended to further updates to this Work Plan.

¹³ Under the conditions set out in Articles 25.2 and 25.3 of the H2020 model grant agreement

10.2.6. Fourth Call for Proposals (for Partners) JTI-CS2-2016-CfP04

The fourth Call for Proposals for Partners is foreseen to be launched in July 2016. The Call topics and their brief summaries and indicative values will be appended to further updates to this Work Plan.

10.2.7. Fifth Call for Proposals (for Partners) JTI-CS2-2017-CfP05

The fifth Call for Proposals for Partners is foreseen to be launched in January 2017. The Call topics and their brief summaries and indicative values will be appended to further updates to this Work Plan.

10.2.8. Sixth Call for Proposals (for Partners) JTI-CS2-2017-CfP06

The sixth Call for Proposals for Partners is foreseen to be launched in July 2017. The Call topics and their brief summaries and indicative values will be appended to further updates to this Work Plan.

10.3. Submission of proposals from applicants

The process related to the submission of proposals as Core Partner is explained in the JU *"Rules for the submission of proposals, evaluation, selection, award and review procedure of Core Partners"* available on the CSJU website: <u>http://www.cleansky.eu/</u>

The rules applicable to the Calls for Proposals (for Partners) are the *H2020 rules for participation*, the derogation on the application from single entities (so called monobeneficiary) is a specific derogation applicable to CSJU under EC Delegated Regulation (EU) No 624/2014 of 14 February 2014.

The call for proposals process will be based substantially on the H2020 applicable guidance documents for calls for proposals, any specificity in the submission and selection process is set out and described in the JU *Rules for submission, evaluation, selection, award and review procedures for Calls for Proposals* which pursuant to CSJU Regulation n° 558/2014 of 6th May are to be approved by the Board and published on the JU website and on the Participant Portal.

On a practical level, both the Calls for proposals and Calls for Core Partners will make use of the European Commissions' participant portal:

http://ec.europa.eu/research/participants/portal/desktop/en/home.html

11. OBJECTIVES AND INDICATORS

The overall objectives for the Clean Sky 2 Programme for the period 2015-2017 are:

- To refresh / refine the technical content of the overall programme in the course of the accession of the core partners, and ensure this is adequately incorporated in the CS2 Joint Technical Programme, the Clean Sky 2 Development Plan and the Grant Agreements [including any re-evaluation of elements where appropriate];
- To further define and refine the requirements for the Demonstration Programme as the accession of the full complement of members through the core partner selection will involve adjustments in the schedule, scope and definition of demonstrators;
- To conduct Launch Reviews for 100% of technical activity commencing in the 2015-2017 period, enabling the JU to adequately test the level of definition, of preparation and resourcing geared towards each major activity. The state of play of the relevant CS projects will be a key consideration in these reviews, in order to ensure an effective and appropriate transition from CS to CS2;
- To refine the Technology Roadmaps as elaborated in each of the sections of the CS2 Joint Technical Proposal related to the IADPs, ITDs and TAs, including where necessary a review and revision of content and priorities (for instance as a consequence of the review of former "Level 2" projects);
- > To implement solutions for leveraging Clean Sky 2 funding with Structural Funds;
- To implement an effective and efficient management and governance through the Clean Sky 2 Management Manual;
- To define and implement an appropriate model for each transverse area that allows for the transversal coordination to be executed and technical synergies to be extracted;
- ✤ To select the Programme's Core Partners as planned in four Calls for Core Partners;
- ➤ To widely disseminate the information about the Calls for Proposals (for partners), in order to reach a participation from SMEs higher than 35%. To proceed with the selection of participants through these calls;
- To define the reference framework for the TE (including performance levels of reference aircraft against which the progress in CS2 will be monitored); and to elaborate the assessment criteria and evaluation schedule for the TE for each technical area. To launch the CS2 TE and complete the selection of its key participants; to conduct within the timeframe of the Work Plan the first TE assessment of CS2;
- > To ensure a time-to-grant no greater than 8 months for the Calls for Proposal;
- > To execute at least 90% of the budget and of the relevant milestones and deliverables;
- To ensure a high level of technical and process integrity in the execution of the Programme, including the Calls and their resulting selection of CS2 participants; and a maximum relevance of research actions performed towards the Programme's goals: thus ensuring a strong positive perception of the Programme throughout the mid-term assessment.

11.1. Clean Sky 2 Demonstrators and Technology streams

IADP / ITD	Technology Areas	Demonstrator /
		Technology Stream
Large Passenger	Advanced Engine Design	CROR demo engine flight test demo
Aircraft	& Integration for Large	Advanced engine integration driven
	Passenger Aircraft	fuselage ground demonstrator
		Validation of dynamically scaled
		integrated flight testing
Large Passenger	Advanced Laminar Flow	HLFC large-scale specimen
Aircraft	Rig Reduction for Large	demonstrator in flight operation
	Passenger Aircraft	High speed demonstrator with
		hybrid laminar flow control wing
Large Passenger	Innovative Aircraft	Innovative Flight Operations
Aircraft	Confirguration and	Next generation cockpit and MTM
	Operation	functionalities
		Demonstration of advanced short-
		medium range aircraft configuration
Large Passenger	Innovative Cabin &	Full-scale advanced fully integrated
Aircraft	Cargo Systems and	fuselage cabin & cargo
	Fuselage Structure	demonstrator
	Integration for Large	Next generation lower centre-
	Passenger Aircraft	fuselage structural demonstrator
		Next generation large module
		fuselage structural demonstrator
		with fully integrated next generation
		cabin & cargo concepts and systems
Large Passenger	Next Generation Cockpit	Integrated systems and avionics
Aircraft	& Avionic Concepts and	demonstration
	Functions for Large	Full 4D - flight capability; fully
	Passenger Aircraft	parameterized green trajectory
		capability
		Next Generation Cockpit ground
		demonstrator
		Development and validation suite
		for:
		- New MMI functions
		- Advanced IMA's
		- Networked data link and
		functions
		Fully integrated next generation

CS-GB-2015-09-24 Doc8 Amendment nr. 1 WP 2015-2017

PART B – Page 195 of 295

IADP / ITD	Technology Areas	Demonstrator /
		Technology Stream
		avionics simulation & test labFlightdemonstrationNextGenerationCockpit& flightoperation featuresCoordinatedwithSystemsCoordinatedwithSystemsandEquipment ITD
		 "Pilot case" demonstration in flight Qualification and validation of next generation cockpit features sensible to a highly realistic environment Maintenance service operations enhancement demonstrator
		Demonstration of the technical and economic maturity and performance of a value and service oriented architecture and its enablers
Regional Aircraft	Highly Efficient Low Noise Wing Design for Regional Aircraft	Air Vehicle Technologies – Flying Test Bed#1 (FTB1) Low noise and high efficient HLD, NLF, Active LC&A, Innovative wing structure and systems
Regional Aircraft	Innovative Passenger Cabin Design & Manufacturing for Regional Aircraft	Full scale innovative Fuselage and passenger Cabin
Regional Aircraft	Advanced for Regional Aircraft: 1 Power Plant 2. Flight Simulator 3. Iron Bird	WTT for Configuration of Next Generation Hi-Efficient Regional A/C with Innovative configuration, advanced powerplant integration, efficient technologies insertion at A/C level
		Flight Simulator with New cockpit interaction concepts, advanced avionics functionalities (including pilot workload reduction), MTM (green functions in a global environment)

IADP / ITD	Technology Areas	Demonstrator /
		Technology Stream
		Iron Bird with Innovative systems
		integration, Next generation flight
		control systems (H/W and pilot in
		the loop)
Regional Aircraft	Innovative Future	High Lift Advanced Turboprop –
	Turboprop Technologies	Flying Test Bed#2 (FTB2)
	for Regional Aircraft	
Fast Rotorcraft:	Advanced Tilt Rotor	D1: Mock-up of major airframe
Tiltrotor	Structural & Aero-	sections and rotor
	acoustic Design	D2: Tie-down helicopter (TDH)
		D3: NextGenCTR flight
		demonstrator (ground & flight)
		D4: Prop-rotor components and
		assembly
Fast Rotorcraft:	Advanced Tilt Rotor	D6: NextGenCTR's fuselage
Tiltrotor	Aerodynamics and Flight	assembly
	Physics Design	D7: NextGenCTR's wing assembly
		D8: Engine-airframe physical
		integration
		D9: Fuel system components
Fast Rotorcraft:	Advanced Tilt Rotor	D5: NextGenCTR's drive system
Tiltrotor	Energy Management	components and assembly
	System Architectures	D10: intelligent electrical power
		system and anciliary/ auxiliary
		components
		D11: Flight control & actuation
		systems and components
Fast Rotorcraft:	Tiltrotor Flight	Tiltrotor Flight Demonstrator
Tiltrotor	Demonstrator	
Fast Rotorcraft:	Innovative Compound	Airframe structure & landing system
Compound R/C	Rotorcraft Airframe	
	Design	NB: Wing and tail addressed in
		Airframe ITD dedicated WPs (1.8,
		1.11)
		To include:
		- advanced composite or hybrid
		metallic/composite structure using latest
		design and production techniques
		- Specific landing system architecture & kinematics
		are interture & Kinematics

IADP / ITD	Technology Areas	Demonstrator /
		Technology Stream
Fast Rotorcraft:	LifeRCraft Flight	LifeRCraft Flight Demonstrator
Compound R/C	Demonstrator	Integration of all technologies on a
-		unique large scale flight
		demonstrator, success & compliance
		with objectives validated through
		extensive range of ground & flight
		tests
Airframe	High Performance and	Innovative Aircraft Architecture
	Energy Efficiency	Noise shielding, noise reduction,
		Overall Aircraft Design (OAD)
		optimisation, efficient air inlet,
		CROR integration, new certification
		process, advanced modeling
		Advanced Laminarity
		Laminar nacelle, flow control for
		engine pylons, NLF, advanced CFD,
		aerodynamic flow control,
		manufacturing and assembly
		technologies, accurate transition
		modelling, optimum shape design,
		HLF
		High Speed Airframe
		Composites (D&M), steering, wing / fuselage integration, Gust Load
		Alleviation, flutter control,
		innovative shape and structure for
		fuselage and cockpit, eco-efficient
		materials and processes
		Novel Control
		Gust Load Alleviation, flutter
		control, morphing, smart
		mechanism, mechanical structure,
		actuation, control algorithm
		Novel Travel Experience
		Ergonomics, cabin noise reduction,
		seats & crash protection, eco-
		friendly materials, human centered
		design, light weight furniture, smart
		galley

IADP / ITD	Technology Areas	Demonstrator / Technology Stream
Airframe	High Versatility and Cost	Next Generation Optimized Wing
	Efficiency	Box
		Composite (D&M), out of autoclave
		process, modern thermoplastics,
		wing aero-shape optimisation,
		morphing, advanced coatings, flow
		and load control, low cost and high
		rate production
		Optimized High Lift Configurations
		Turboprop integration on high wing,
		optimised nacelle shape, high
		integration of Tprop nacelle
		(composite/metallic), high lift wing
		devices, active load protection
		Advanced Integrated Structures
		Highly integrated cockpit structure
		(composite metallic, multifunctional
		materials), all electrical wing,
		electrical anti-ice for nacelle,
		integration of systems in nacelle,
		materials and manufacturing
		process, affordable small aircraft
		manufacturing, small a/c systems
		integration
		Advanced Fuselage
		Rotor-less tail for fast r/c (CFD
		optimisation, flow control, structural
		design), pressurised fuselage for fast
		r/c, more affordable composite
		fuselage, affordable and low weight
		cabin

IADP / ITD	Technology Areas	Demonstrator / Technology Stream
Engines	Innovative Open Rotor	Open Rotor Flight Test
	Engine Configurations	Ground test and flight test of a
		Geared Open Rotor demonstrator:
		- Studies and design of engine
		and control system update and
		modifications for final flight test
		- Manufacturing, procurement
		and engine assembly for ground test
		checking before flight
		Following on flight test planned in
		LPA IADP and test results analysis

IADP / ITD	Technology Areas	Demonstrator /
		Technology Stream
Engines	Innovative High Bypass	UHPE demonstrator
	Ratio Engine	Design, development and ground
	Configurations I : UHPE	tests of a propulsion system
	Concept for	demonstrator for an Ultra High By-
	Short/Medium Range	pass Ratio engine:
	aircraft (Safran)	validation of the low pressure
		modules and nacelle technology
Engines	Business Aviation/Short	Business aviation/short range
	Range Regional	regional Turboprop Demonstrator
	Turboprop Demonstrator	Design, development and ground
		testing of a new turboprop engine
		demonstrator for business aviation
		and short range regional application
Engines	Advanced Geared Engine	Advanced Geared Engine
	Configuration	Configuration (HPC and LPT
		technology demonstration)
		Design, development and ground
		testing of an advanced geared
		engine demonstrator:
		improvement of the thermodynamic
		cycle efficiency and noise reduction
Engines	Innovative High Bypass	VHBR Middle of Market Turbofan
	Ratio Engine	Technology
	Configurations II: VHBR	Design, development and ground
	Middle of Market Turbofan	testing of a VHBR Middle of
	Technology (Rolls-Royce)	Market Turbofan
Engines	Innovative High Bypass	VHBR engine demonstrator for the
Lingines	Ratio Engine	large engine market
	Configurations III: VHBR	Design, development and ground
	engine demonstrator for the	testing of a large VHBR engine
	large engine	demonstrator
	market (Rolls-Royce)	
Engines	Small Aircraft Engine	Small Aircraft Engine
	Demonstrator	Demonstrators
		- reliable and more efficient
		operation of small turbine engines
		- light weight and fuel efficient
		diesel engines

IADP / ITD	Technology Areas	Demonstrator /
		Technology Stream
Systems	Integrated Cockpit Environment for New Functions & Operations	 Extended Cockpit Demonstrations for: - Flight Management evolutions : green technologies, SESAR, NextGen, interactive FM - Advanced functions : communications, surveillance, systems management, mission management - Cockpit Display Systems: new cockpit, HMI, EVO, etc. - IMA platform and networks
Systems	Innovative and Integrated Electrical Wing Architecture and Components	InnovativeElectricalWingDemonstrator(includingiceprotection) for:-New actuation architectures-New actuation architecturesand concepts for new wing concepts-High integration of actuatorsinto wing structure and EWISconstraints-Inertial sensors, drive &control electronics-New sensors concepts-Health monitoring functions,DOP-WIPS concepts for new wingarchitectures-Shared Power electronics andelectrical power managementOptimization of ice protectiontechnologies and control strategy

IADP / ITD	Technology Areas	Demonstrator / Technology Stream
Systems	Innovative Technologies	Advanced systems for nose and
	and Optimized	main landing gears applications for:
	Architecture for Landing	- Wing Gear and Body Gear
	Gears	configurations
		- Health Monitoring
		- Optimized cooling
		technologies for brakes
		- Green taxiing
		- Full electrical landing gear
		system for NLG and MLG
		applications
		- EHA and EMA technologies
		- Electro-Hydraulic Power
		Packs
		- Remote Electronics, shared
		PE modules
		- Innovative Drive & Control
		Electronics

IADP / ITD	Technology Areas	Demonstrator /
		Technology Stream
Systems	High Power Electrical	Non propulsive energy generation
	and Conversion	for:
	Architectures	- AC and DC electrical power
		generation
		- AC and DC electrical power
		conversion
		- SG design for high
		availability of electrical network
		- Integrated motor
		technologies, with high speed
		rotation and high temperature
		material
		Equipment and Systems for new
		aircraft generations
Systems	Innovative Energy	Innovative power distribution
	Management Systems	systems, (including power
	Architectures	management) for:
		- Electrical Power Centre for
		Large Aircraft – load management
		and trans-ATA optimization
		- High integrated power center
		for bizjet aircraft (multi ATA load
		management, power distribution and
		motor control)
		- Smart grid, develop &
		integrate breakthrough components
		to create a decentralized smart grid,
		 partly in non-pressurized zone. Electrical Power Centre –
		load management optimization
		- Health Monitoring, DOP
		6,
		compliant

IADP / ITD	Technology Areas	Demonstrator /
		Technology Stream
Systems	Innovative Technologies	Next Generation EECS,
	for Environmental	Thermal management and cabin
	Control System	comfort for:
		- New generation of EECS
		including a global trans ATA
		visionable to answer the needs for
		load management, Inerting systems,
		Thermal Management, Air quality &
		cabin comfort
		- Development / optimisation
		of Regional A/C EECS components
		for full scale performance
		demonstration
		- New generation of cooling
		systems for additional needs of
		cooling
Systems	Advanced	Demonstration Platform –
	Demonstrations Platform	PROVEN, GETI & COPPER
	Design & Integration	Bird®
		- To mature technologies,
		concepts and architectures
		developed in Clean Sky 2 or from
		other R&T programs and integrated
		in Clean Sky 2
		- For optimization and
		validation of the thermal and
		electrical management between the
		main electrical consumers

IADP / ITD	Technology Areas	Demonstrator /		
		Technology Stream		
Systems	Small Air Transport	Small Air Transport (SAT)		
	(SAT) Innovative Systems	Activities		
	Solutions	- Efficient operation of small		
		aircraft with affordable health		
		monitoring systems		
		- More electric/electronic		
		technologies for small aircraft		
		- Fly-by-wire architecture for		
		small aircraft		
		- Affordable SESAR		
		operation, modern cockpit and		
		avionic solutions for small a/c		
		- Comfortable and safe cabin		
		for small aircraft		
		Note: budget has been identified for		
		specific SAT work inside Systems.		
		However, synergies with main		
		demonstrators and specific work		
C. A. S. S.		still have to be worked upon		
Systems	ECO Design	ECO Design activities		
Tashnala		Refers to ECO Design chapter		
Technology	A systematic overall	- Progress Monitoring of		
Evaluator (TE)	approach to the	Clean Sky 2 achievements		
	Technology Evaluation	- Evaluation at Mission Level		
	process and monitoring	of particular ITD outputs		
	activity	- Impact Assessments at Airport and ATS Level		
		Alipoit and ATS Level		

IADP / ITD	Technology Areas	Demonstrator /		
		Technology Stream		
Eco-Design Transverse Activity	An overall innovative approach and "agenda" for Eco-Design activity in the CS2 Programme	 Eco-Design activities are embedded in all IADPs and ITDs. They are detailed in Chapter 13. Thus, a dedicated funding for Eco-Design is reserved inside each IADP's and ITD's funding. The co-ordination of all Eco-Design activities will be established in the Airframe ITD. The list of technology areas and 		
		"story boards" and demonstrators will be established during the 2014- 15 period.		
Small Air Transport	An overall innovative	Small Air Transport (SAT) activities		
(SAT) Transverse	approach and "agenda"	are part of Airframe, Engines (WP7)		
Activity	for Small Air Transport activity in the CS2	and Systems ITDs and are detailed in Chapter 14. The co-ordination of		
	Programme	all SAT activities will be established in the Airframe ITD.		
		The planned demonstrators are included in the above descriptions of the Airframe, Engines and Systems ITDs.		
LEGEND				
IADP/ITD/TA	Technology Area	Demonstrator / Technology Stream Text highlighted as indicated relates to demonstrators foreseen within the CS2 Programme for which an ex- ante Technical Evaluation by independent experts is still required. As such they are noted here as conditional - subject to a successful evaluation.		

11.2. Environmental forecast

The table below shows the environmental targets of the Clean Sky 2 Programme as defined in the Joint Technical Proposal.

	Clean Sky 2 as proposed*				
CO ₂ and Fuel Burn	-20% to -30% (2025 / 2035)				
NO _X	-20% to -40% (2025 / 2035)				
Population exposed to noise / Noise footprint impact	Up to -75% (2035)				
* Baseline for these figures is best available performance in 2014					
These figures represent the additionality of CS2 versus the 2014 Horizon 2020 Start Date and allow the full completion of the original ACARE 2020 goals (with a modest delay)					

11.3. Indicators for Clean Sky 2 Programme

The following table presents the list of indicators (Key performance Indicators) set up for the CS2 programme.

Indicator ID	Indicator short name	hort name Description of indicator	
Ind 1.4 C	SME share in CfPs - numbers	number of SME participation in CfP versus total number of applicants	>40%
Ind 2.5.1 B	Core Partner Topics success rate	percentage of topics resulting in signature of the GAM	>90%
Ind 2.5.4 B	CorePartnerStrategicTopicsRedressprocedures - all	Number of redress requests	<5%
Ind 2.5.1 B	CfP Topics success rate	percentage of topics resulting in signature of the GAP	>90%
Ind 2.5.4 B	CfP Topics Redress procedures - all	_	
Ind. 2.7.1 A	WP execution by Members - resources	percentage of resources consumption versus plan (Members only)	>80%
Ind 2.7.1 B	WP execution by Members - deliverables	percentage of deliverables available versus plan (Members only)	>80%
Ind 2.7.3 C Launch reviews – percentage held		percentage of total major demo activity where Launch Reviews held and resulting in agreed launch of major projects	30%
Ind 2.9 C Budget execution - payments operational		percentage of payments made within the deadlines	>85%
Ind 3.7.3 A	Budget execution - payments running costs	percentage of payments made within the deadlines	>75%

12. RISK ASSESSMENT

The following table presents the risk assessment of the Clean Sky 2 programme as defined through the risk assessment exercise performed by the JU's management.

Risk Description	CS Process	Action Plan summary	
Conflicts of priorities may happen within industrial companies, or change of strategy, resulting in a lack of resources available for Clean Sky 2 and delays in the completion of the activities. Technical setbacks in one or several ITDs may result in a significant	Manage the Programme Manage the Programme	Implement a Launch Review for each Project. Have an early warning capability through quarterly reports and alert at Governing Board level. Propose re-orientations when needed and possible. Re-balance the budget across ITDs/IADPs and with Partners	
under-spending of annual budget.		if necessary at mid-year, according to the 2nd quarterly reports.	
The potential introduction of Clean Sky 2 in parallel to Clean Sky may result in a scattering of beneficiaries' resources, a delay in Clean Sky demonstrator's finalization and an overload for the CS team	Manage the Programme	Check resources and any critical dependencies in Launch Reviews. Condition the CS2 funding by ITD and by beneficiary to the actual execution of CS budgets and technical progress	
Guidelines for Clean Sky 2 preparation documents may be not clear and/or stable enough, leading to late or incomplete ITD submissions to the JU	Manage the Programme	Have clear management plan and templates for required documentation, defined at the start of the programme.	
Core Partner call may be not answered or quality of submissions results in non-selection	Manage the Programme / Manage the Calls	Continue to inform and engage as open a discussion as possible with potential CP Ensure well written description of CP technical activities / Ensure adequate involvement and attention of Industry leaders in the strategic topic definition process	
Planning for cost and effort for complex, large ground and flight demonstrators (10 year programme) may lack accuracy Negotiation processes with Core Partners may be lengthy, leading to delayed start of technical activities	Manage strategic planning risks Deploy lessons learned project Manage the Programme / Manage the Calls	Each IADP / ITD to deploy an individual, tailored risk management and to completion plan Ensure appropriate training to Winners and Topic Managers; have a close follow-up of all negotiations and early warning	
		/ escalating process for solving	

CS-GB-2015-09-24 Doc8 Amendment nr. 1 WP 2015-2017

PART B – Page 211 of 295

Risk Description	CS Process	Action Plan summary		
		issues.		
Efforts for interfaces and	Manage strategic planning	Have clear descriptions of		
cooperation of partners for flight	risks	work in Call texts for such		
worthy hardware and complex flight	Deploy lessons learned	activities directly related to		
demonstrators may be initially underestimated	project Systematic Design Reviews	flight worthy hardware, including requested skills and		
underestimated	Reviews	agreements.		
		Deploy an individual, tailored		
		risk management for interfaces		
		of members and partners for		
		large demonstrator activities		
		Prepare more conservative back-up solutions in advance		
		to mitigate the risk		
Competences and resource to	Manage the Programme /	Clearly identify the required		
successfully enable flight testing	Manage the ITDs	competences and resources		
may be insufficient		and closely monitor thru		
		PDR/CDR and milestone		
		management. Enforce consistent and robust risk		
		management; implement early-		
		warning system to avoid late		
		discovery of critical path		
		related risks		
		Check relevance of cost and schedule wrt airworthiness		
		issues at Launch Reviews (and		
		further reviews)		
The lack of guidelines for inclusion		Agree strategic priorities with		
of some Level 2 projects may lead to	Manage the Calls	GB. Adapt the technical		
an unclear perspective and lack of		content. Revise JTP and		
commitment of Members		relevant ITD (IADP), with a target of EoY 2014.		
Some costs may be overrun, and	Manage the ITDs	Manage priorities: abandon		
some participants may be unable to		non crucial technology		
carry on until completion.		development and integrate		
		only the crucial ones in the		
		demonstration. Consider the implementation		
		of a contingency margin.		
		or a contingency margin.		

13. PRIVATE CONTRIBUTION TO THE PROGRAMME AND TO THE JTI OBJECTIVES

The JU proposes to present more information on the Clean Sky 2 Programme Private contribution to the programme and to the JTI objectives on the occasion of the finalisation of the work plan 2016- 2017 before the end of 2015.

Based on the current information at hand, the minimum estimated in-kind contributions from operational activity are the unfunded 30% of the total eligible costs for the members in 2016/2017. As the funding value (70% funding rate) for members is currently estimated at 91,156,375 € for 2016, the corresponding unfunded value (remaining 30%) is **39,067,018** €. In 2017, the funding value (70% funding rate) for members is currently estimated at 92,428,571 €, and therefore the corresponding unfunded value (remaining 30%) is **39,612,245** €. In addition to this, the JU expects some members to report further in-kind contributions for these periods and additional activities. These estimates will be further elaborated when finalising the Work plan 2016/17 before the end of 2015.

14. JUSTIFICATION OF THE FINANCIAL RESOURCES

Introduction

As Horizon 2020 is the EU funding programme under which the Clean Sky 2 programme will be implemented, the basic funding of the running costs and operational activities is entirely separate to that of the Clean Sky programme. The sources of revenue for 2015 as currently set out does not foresee interest gained on the bank account of Clean Sky 2 Joint Undertaking. The sources of revenue are from the EU Subsidy, the private members (for half of the annual running costs) and the carry over appropriations from 2014. In total, the running costs will not surpass $78m \in$ when both sources of revenue are combined and are shared 50/50. The available operational budget from the EU subsidy is therefore 1.716bn \in (39m \in for running costs in addition to this figure).

Budget Clean Sky 2 Expenditure	CA 2015	PA 2015	CA 2016	PA 2016	CA 2017	PA 2017
Title 1	2.850.000	3.153.677	3.413.296	3.413.296	4.058.600	4.058.600
Title 2	2.009.906	2.509.130	1.981.642	1.981.642	2.182.636	2.182.636
Title 4	357.277.704	101.232.274	200.190.976	199.466.148	197.580.971	172.148.300
Title 5	0	0	0	0	0	0
Total Budget	362.137.610	106.895.081	205.585.914	204.861.086	203.822.207	178.389.536

The main features of the 2015-2017 expenditure in the budget are set out below:

Running costs

The running costs have been estimated based on Clean Sky implementation while also taking into account the new elements which need to be covered by the CS2 budget only.

Overall allocation of running costs between CS and CS2: It can be noted that the Joint Undertaking's common costs such as electricity, services, postal costs, stationary etc. need to be divided across the 2 programmes. For 2015, it has been reduced to meet the reduced commitment and payment appropriations available from the EU subsidy.

Title 1 (Staff and associated costs):

The current figures reflect the available commitment and payment appropriations of 2015/2017 for CS2JU staff costs.

Title 2 (Buildings, IT, Equipment, Communication, Management of Calls and Miscellaneous expenditure for running activities):

Premises

The JU will continue to be housed in the White Atrium (on 3^{rd} and 4^{th} floor) as with the other JTIs.

Title 3 (Operational Expenditure):

In summary, the amounts allocated for Leaders, Core Partners and Partners for the years 2015 and 2017 are reflected here. These amounts are flexible between each other while the total envelope, in particular for PA, is not flexible.

OPERATIONAL EXPENDITURE	CA 2015	PA 2015	CA 2016	PA 2016	CA 2017	PA 2017
LPA	45.921.000	6.751.202	17.000.000	28.846.722	27.389.192	18.977.021
REG	13.716.000	2.037.610	11.241.000	6.627.581	5.477.838	4.360.002
FRC	25.214.000	5.631.532	18.100.000	22.478.590	10.003.009	14.787.700
AIR	47.775.000	9.413.008	19.100.000	37.899.820	16.671.682	24.932.666
ENG	74.984.000	11.222.604	27.740.000	41.155.563	14.290.013	27.074.480
SYS	41.987.000	8.325.198	7.950.000	28.645.722	11.908.345	18.844.792
TE	435.000	67.500	0	486.516	924.286	320.058
ECO TA	3.800.000	855.000	0	2.502.249	2.104.034	1.646.122
SAT TA	3.800.000	477.000	6.000.000	4.191.121	3.660.171	2.757.159
CfP /CfT	99.645.704	56.451.620	93.059.976	26.632.264	105.152.400	58.448.300
TITLE 4	357.277.704	101.232.274	200.190.976	199.466.148	197.580.971	172.148.300
TITLE 5- UNUSED APPROPRIATIONS	0	0	0	0	0	0
TOTAL TILE 4 & 5	357.277.704	101.232.274	200.190.976	199.466.148	197.580.971	172.148.300

PART C – CLEAN SKY 2 JU – PROGRAMME OFFICE

15. COMMUNICATION AND EVENTS

Strategy

Key communication activities will include increasing the visibility and reputation of the organisation by conveying JU's achievements, successes and the promotion of Clean Sky 2 Calls for proposals. We will sharpen our message, expand our networks and make our brand visible, consistent and reputed

Clean Sky 2 JU will rely on multipliers and ambassadors:

- Clean Sky 2 Members: industrial leaders and European Commission;
- Local multipliers in the Member States such as States Representative Group (SRG) reaching out to potential applicants;
- Clean Sky project coordinators and participants, who will communicate the successes of Clean Sky to various national and European audiences;
- Clean Sky management and staff and Clean Sky communications network;
- ACARE, reaching out to policy makers inside ACARE companies;

Actions

a) Attract the best technology in Europe to apply for Clean Sky 2 projects

TARGET	Potential applicants: IADP/ITD leaders, Large, Small and Medium									
GROUPS:	Enterprises, academia									
MESSAGE:	Benefits of participation in Clean Sky 2 projects									
	Promotion of Calls									
	• Brand new web site expanding on the Clean Sky 2 section;									
	 Info Days sessions around Call launch 									
	Open Webinar									
	SRG promotion in each country									
	Clean Sky management and staff active participation at events									
	Partnership with SMEs European organisations									
	Clean Sky visibility at key events:									
	• Paris-Le Bourget on 15-21 June 2015 and in 2017									
	• Clean Sky Forum in 2016 and 2017;									
	• ILA Berlin and Farnborough Air Shows in 2016;									
	ASD Annual event									
	Clean Sky 2 national events									

b) Keep decision makers aware by demonstrating progress of Clean Sky 2

TARGET	Policy makers in the area of research, innovation, transport, and environment,
GROUPS:	and SMEs in industry and public institutions.
MESSAGE:	Success of demonstrators in on-going technical projects
	• High-level meetings with national and European policy-makers;
	• Targeted meetings/invitations to Demonstrator-related events to
	representatives of the European Commission, the European Parliament,
	EU Permanent Representations, and the business community;
	• High-level media coverage through press work, press releases, and
	opinion articles in leading and specialised media.

c) Internal enabler: Support IADP/ITD/TA coordinators and project officers

TARGET	CS ITD coordinators, CS2 IADP/ITD/TA coordinators, project officers						
GROUPS:							
MESSAGE:	Ex-ante and post-project interaction with communications to optimise						
	visibility, advocacy and influence of Clean Sky						
	Provide communications guidance and support for their contributions to the						
	web site, events, printed and digital publications as well as other						
	communication tools available.						

d) Maximise efficiency and effectiveness of Clean Sky communications efforts.

TARGET GROUPS:	ITD leaders communications professionals, Clean Sky management and staff
MESSAGE:	Maximise internal information and coordinate well external actions while aligning messages and timing
	 Align messages to speak with a single voice at events, high-level meetings and when doing media relations. Improve narrative to reach out various audiences Coordinate communication activities with Communications network group Conclude contracts with external communication suppliers where more efficient and needed

16. JU EXECUTIVE TEAM

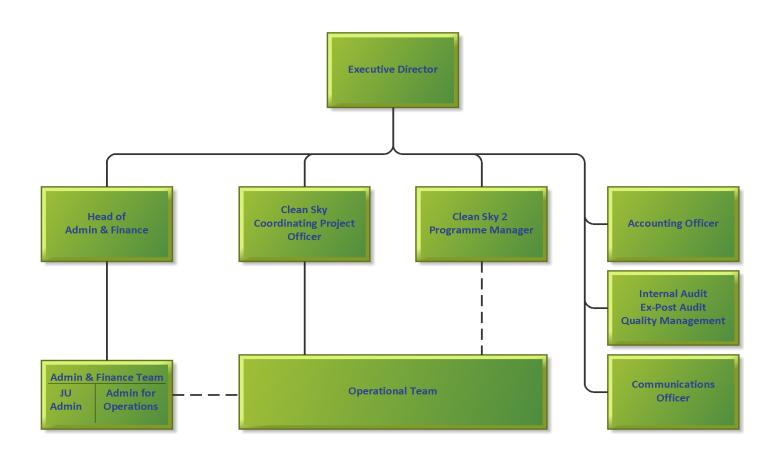
The JU team of statutory staff consists of 31 positions currently. It is proposed that this team will be increased to 42 statutory positions to manage the two programmes. The establishment plan for 2015 shows the increased level. 5 additional posts are envisaged in 2015. Currently the JU manages 286¹⁴ grant agreement in addition to the 7 grant agreements for members in Clean Sky programme (consisting of 210 beneficiaries financial reports and 7 annual technical reports) and 6 grant agreements for members of the Clean Sky 2 Programme (consisting of 69 financial reports and 6 annual technical reports). As foreseen, the ramp up of the number of grant agreements with partners in place brings a significant burden to the JU to monitor, control and finalise. As the JU moves closer to the demonstrators, many of these grant agreements need to be closed as they deliver the technical activities foreseen.

Of the 31 positions currently recruited, 24 positions are involved in the grant management area (excluding senior management tasks). The JU will be in a better position to manage, with its own internal resources both programmes. The operational team is composed of project officers supported by a pool of project support officers newly recuited. This additional element in the operational team will bring much needed support to the overall management of the Programme. In addition, the administrative team will be re-enforced with 2 further financial roles allowing to meet the targets set in H2020 for time to grant and time to pay.

The new organisational structure of the JU is shown below. The structure shows how the 'administration and finance' team works for the most part on the 'operational' files of the JU, i.e. with and for the grant agreements of beneficiaries. The administration of the running costs is a minor task for this team. The structure also shows the functional link from the operational team to the CS2 programme manager.

¹⁴ 478 total signed GAPs minus 192 closed projects.

Organisational chart of the JU



17. SUMMARY ANNUAL BUDGET

The Clean Sky 2 Joint Undertaking manages 2 programmes and therefore, having provided the individual programme budget in the previous chapters, the consolidated annual budget of the Joint Undertaking is set out below. These figures are the addition of the 2 programme elements above. The running costs are shared between the 2 programmes based on the available payment appropriations coming from the EU subsidy.

Budget 2015 Clean Sky 2 JU	Commitment Appropriations	Payment Appropriations
Title 1 Expenditures	4.750.000	5.164.685
Title 2 Expenditures	3.077.522	4.057.708
Title 3 Expenditures	75.550.380	135.485.596
Title 4 Expenditures	357.277.704	101.232.274
Title 5 Unused Appropriations	0	0
Total Budget	440.655.606	245.940.263

The detailed Annual Budget for the years 2015-2017 is summarized as follows:

Budget 2016 Clean Sky 2 JU	Commitment Appropriations	Payment Appropriations	
Title 1 Expenditures	4.456.000	4.456.000	
Title 2 Expenditures	2.584.316	2.584.316	
Title 3 Expenditures	27.018.281	48.640.389	
Title 4 Expenditures	200.190.976	199.466.148	
Title 5 Unused Appropriations	1.693.635	2.633.197	
Total Budget	235.943.208	257.780.050	

Budget 2017 Clean Sky 2 JU	Commitment Appropriations	Payment Appropriations	
Title 1 Expenditures	4.550.000	4.550.000	
Title 2 Expenditures	2.444.848	2.444.848	
Title 3 Expenditures	0	24.398.021	
Title 4 Expenditures	197.580.971	172.148.300	
Title 5 Unused Appropriations	1.416.829	2.583.629	
Total Budget	205.992.648	206.124.798	

EX-POST AUDITS 18.

The Ex-post audit (EPA) process represents a significant element of the Internal Control System of the JU.

The main objectives of the audits are:

- Through the achievement of a number of quantitative targets, ensure the legality and 1) regularity of the validation of cost claims performed by the JU's management
- 2) Provide an adequate indication on the effectiveness of the related ex-ante controls
- 3) Provide the basis for corrective and recovery activities, if necessary

FP7 programme

On the basis of the Clean Sky Ex-post audit Strategy for the FP7 programme, as adopted by the CS Governing Board, audits will be performed in the years 2015-2017 at the JU's beneficiaries covering mainly cost claims pertaining to the execution of FP7 GAMs of the years 2011 to 2015. The audit activities may also cover FP7 GAPs validated by the JU since the year 2012.

A sample of validated cost claims will be selected covering the following elements:

- Most significant cost claims
- Representative sample selected at random
- Risk based sample

The JU aims to achieve a coverage of 20 to 25% of the operational FP7 expenditure through the ex-post controls.

Audits will be assigned to external audit firms, on the basis of the existing framework contract between the 3 JUs IMI JU, FCH JU and JU. In addition the JUs may make use of a new framework contract, which has been established by the Commission for ex-post audits.

To ensure correct and consistent audit conclusions and results, the JU will closely monitor the execution of the agreed standard audit procedures through the external audit firms. The internal EPA processes of the JU, comprising of planning and monitoring of the audits and implementation of the audit results, will require the input of 3 FTE.

Reported audit results may be (1) qualitative - concerning the internal controls applied by the beneficiaries - and (2) quantitative - expressed in error rates. The ex-post control objective of the JU is expressed in the target of an overall residual error rate¹⁵ for the entire programme period (FP7) of maximum 2% of total budgetary expenditure.

¹⁵ The residual error rate represents the remaining level of errors in payments made after corrective measures.

In order to prevent errors in future cost claims of the JU's members the input of the ex-post audit team into the ex-ante validation process will be an important task.

For the final reports of projects under the FP7 programme, the ex-post audit team will develop appropriate audit procedures to cover the specific situation during the operational and financial termination of projects.

The accumulated results of the EPA process during the years 2015 and 2017 will be described in the Annual Activity Reports and will be considered for the assurance declarations of the Executive Director for the two years.

H2020 programme

The first audits of H2020 grant agreements are not planned before 2016. Until then, the JU Ex-post Audit Strategy needs to be developed in reconciliation with the Commission. A specific monitoring and review process regarding the methodology applied for the evaluation of the in-kind contribution reported by the JU Members and Core Partners will be developed.

19. PROCUREMENT AND CONTRACTS

Procurement

For the years 2015-2017 the JU will assign the necessary funds for the procurement of the required services and supplies in order to sufficiently support its administrative and operational infrastructures.

From its autonomy, the JU has efficiently simplified the procurement process by establishing multi-annual framework contracts and Service Level Agreements for the supply of goods and services and by joining inter-institutional tenders and joint tenders with the European Commission and other Joint Undertakings to reach optimization of resources.

In 2015-2017 only few new calls for tenders are expected to be launched due to the fact that some framework contracts will start running at end of 2013 for a 3 or 4 year duration. The tenders planned to be launched in 2015-2017 are expected to support some core activities mainly in the field of communication for specific events and activities and in the IT field.

A summary table is made available below listing the tenders planned for 2015-2017 and the procurement procedure expected on the basis of the information currently available which may be subject to modifications.

In addition to the administrative procurements, the JU may consider the launch in 2016-2017 of a limited number of "operational" calls for tenders in the meaning of Article 11.5 f) and 16.1 c) of the Statutes for the benefit of its technical Programme and in association under a joint procurement process with one or more private Members as envisaged under the JU Financial Rules. Upon definition of an internal process to regulate such a specific tendering procedure, the JU will update the Work Plan as appropriate indicating the specific operational needs (works, services, supplies) that will be identified in cooperation with the private Members in due time after having completed the JU internal set-up of the process.

Contracts to be tendered in 2015-2017¹⁶

Title indicative	Expenditure (EUR) <i>Indicative</i>	Type of procedure	Schedule indicative				
2015-2016							
HR related activities and events							
Team building activities	Negotiated procedure for low-value contracts	2016					
Programme management related							
Dissemination of research results. Repository for CSJU website	< 134.000 EUR	Negotiated procedure	3 rd quarter 2015				
	Communication rela	ted activities and events	-				
Organisation of stand at Paris Le Bourget Air Show	< 60.000 EUR	Negotiated procedures with three tenderers	1st quarter 2015				
Organisation of stand at Farnborough Air Show	max.50.000	Negotiated procedure for low-value contracts	2 nd half of 2016				
Clean Sky Forum	max. 20.000	Negotiated procedure for low-value contracts	1 st half of 2016				
Demonstration Events	max. 30.000	Negotiated procedure for low-value contracts	1^{st} and 2^{nd} half of 2016				
3AF/CEAS Greener Aviation 2016-Clean Sky breakthroughs	max. 144.000	Negotiated procedure for low-value contracts	2 nd half of 2016				
Media partnerships	max 25.000	Negotiated procedure for low-value contracts	1 st half of 2016				
New Clean Sky website	max 50.000	Negotiated procedure for low-value contracts	2 nd half of 2016				
Clean Sky Book	max 50.000	Negotiated procedure for low-value contracts	1 st half of 2016				
Total: 510.000 EUR							
	2	2017					
	HR related ac	tivities and events	1				
Team building activities	max. 15.000	Negotiated procedure for low-value contracts	2017				
Communication related activities and events							
Organisation of stand at Paris Air Show	max.50.000	Negotiated procedure for low-value contracts	1 st half of 2017				
Organisation of Conference at ILA Air Show	max.20.000	Negotiated procedure for low-value contracts	1 st half of 2017				
Demonstration Events	max. 30.000	Negotiated procedure for	1 st and 2 nd half of				

¹⁶ Estimate

Title indicative	Expenditure (EUR) Indicative		
		low-value contracts	2017
Clean Sky Forum	max. 20.000	Negotiated procedure for low-value contracts	1 st half of 2017
Media partnerships	max 25.000	Negotiated procedure for low-value contracts	1 st half of 2017
Total: 160.000 EUR			

20. DATA PROTECTION

In 2015-2017, the JU will continue to ensure that personal data are protected and that Regulation (EC) No 45/2001 is complied with, by implementing the following actions:

- ✓ The JU Data Protection Officer will allocate time in advising and /training the staff in particular in relation to the implementation of the accountability principle and to the follow-up in specific fields of the thematic guidelines issued by the European Data Protection Supervisor;
- ✓ The JU will continue to implement the internal procedure for handling internal notifications under Article 25 of Regulation (EC) No 45/2001 related to administrative processing operations by the JU's staff and, where applicable, to the prior checking notifications to the EDPS under Article 27 of Regulation (EC) No 45/2001.
- ✓ The JU will implement the data protection aspects related to the launch and management of the calls for proposals in accordance with the rules and procedures of Horizon 2020.

In the light of the General Monitoring Report for the year 2014 carried out by the JU in a comprehensive way and duly notified to the EDPS, the JU will ensure adequate follow up to any pending notification or any complement of information requested by the EDPS in the light of the latest prior checking notifications submitted to EDPS by the end of 2014 such as the notifications on procurements, grants and experts, on the treatment of health data and on the conflicts of interest and the related declarations of interests.

- ✓ The JU will also take note of the EDPS Report expected in 2015 and of any recommendation addressed to the JU.
- ✓ Follow-up in EDPS meetings on the EU legal framework for data protection and potential impact on EU Institutions/Agencies/JUs of the data protection package proposal, along with any guidelines and training provided by EDPS on specific areas such as the impact of technological developments on personal data protection, IT, websites etc.

ANNEXES

21. ANNEX I: Annual Budget 2015-2017 and Establishment Plan 2015

(Available in separate document, available on <u>www.cleansky.eu</u>)

22. ANNEX II: 2nd Call for Proposals: Summary List of Topics

(for full description of the topics see separate call document "Call Text" published on <u>Participant Portal</u>)

Indicative start date of activities: Q2 2016

Type of Actions: Innovative Actions (IA) or Research Innovative Actions (RIA)

Area	No. of topics	Funding* (in M€)
IADP Large Passenger Aircraft	15	14,40
IADP Regional Aircraft	2	3,30
IADP Fast Rotorcraft	12	10,75
ITD Airframe	16	7,65
ITD Engines	10	10,20
ITD Systems	9	11,65
Small Air Transport (SAT) Transverse Area	(4)	(2,05)
ECO Tranverse Area	0	0
Technology Evaluator	0	0
TOTAL	64	57,95

Overview of number of topics and total funding value per SPD

* Indicative topic funding

<u>Note</u>: Transverse activities are embedded in the SPD where the activities are carried out. In CfP02, there are 3 SAT topics in ITD Systems and 1 SAT topic in ITD Engines.

Identification Code	Title	WP Ref. (JTP V5)	Duration (in Years)	Value (Funding in M€)	Type of Action	3-line short Summary	Topic Leader
JTI-CS2-2015- CFP02-LPA-01- 04	Active technologies for acoustic and vibration comfort	WP1.5	3	0,75	ΙΑ	To progress on airframe efficiency while supporting the high level of the customer comfort requested, new technologies of noise and vibration reduction have to be developed to face the new evolutions of business jet design. It is proposed to develop and evaluate active technologies for 2 different problems: active control systems for reducing cabin noise from engine vibration, and active control systems for reducing global fuselage vibration from aerodynamic excitations	Aviation
JTI-CS2-2015- CFP02-LPA-01- 05	Validation of aero-vibro- acoustic model on new aerodynamic configurations.	WP1.5	3	0,9	RIA	Due to new fuselage shape and different cruise mach numbers, this project aims at improving knowledge on turbulent boundary layer noise and its propagation into the fuselage structure. The influence of pressure gradients and fuselage shapes will be investigated through both experimental measurements and numerical simulations. Wind tunnel test on a modular mock-up will provide data about aero-acoustics and structural dynamics under non homogeneous loading.	Aviation

Identification Code	Title	WP Ref. (JTP V5)	Duration (in Years)	Value (Funding in M€)	Type of Action	3-line short Summary	Topic Leader
JTI-CS2-2015- CFP02-LPA-01- 06	Laminar Horizontal Tail Plane full scale ground demonstrator	WP1.4	1,92	1,5	IA	 Participate to the design of a industrial structure of a laminar HTP taking account the laminar requirements in terms of surface quality; Manufacture a 2 meter span piece of this main box HTP: the demonstrator; Design and manufacture the HTP remote surface control Design and manufacture the inner extension and of this HTP to install the demonstrator for large scale wind tunnel tests at flight Reynolds numbers; Manufacture several partial demonstrators. Explanation: The overall model will have a span of approximately 5m and a mean aerodynamic chord of approximately 2 m. The model will be divided into an inner (the extension) and an outer section (the demonstrator). The outer section will be instrumented with pressure ports and need to be compatible with IR measurements. 	Aviation

Identification Code	Title	WP Ref. (JTP V5)	Duration (in Years)	Value (Funding in M€)	Type of Action	3-line short Summary	Topic Leader
JTI-CS2-2015- CFP02-LPA-01- 07	Design, test and manufacturing of robust fluidic actuators	WP1.5	3	0,35	RIA	Design, test and manufacturing of robust, energy-efficient, aerodynamically effective actuators without moving parts for TRL3 WTT	
JTI-CS2-2015- CFP02-LPA-01- 08	Drive and control system for piezoelectric AFC actuators	WP1.5	3	0,35	IA	Drive and control system for piezoelectric AFC actuators. Ground Based Systems Demonstrator: Development, manufacturing and testing of a smart amplifier box for fluidic actuators with advanced monitoring capabilities	
JTI-CS2-2015- CFP02-LPA-01- 09	Test aircraft preparation and qualification for Scaled Flight Testing ("PREP")	WP1.3	4	2	IA	This task covers modifications to the test vehicle itself, based on results from the former NACRE project and from other similar activities. The task should include planning for the changes, execution of the modifications, in cooperation with partners, and qualification of the changes as well as the complete vehicle.	
JTI-CS2-2015- CFP02-LPA-01- 10	Hybrid Prop. Demonstrator Components – Electric Power Drives (''DRIVE'')	WP1.6.2	4	1,5	IA	Support for Hybrid Electric Propulsion component development work, for Electric Power Drive components. This task includes design, build and test of specific components.	

Identification Code	Title	WP Ref. (JTP V5)	Duration (in Years)	Value (Funding in M€)	Type of Action	3-line short Summary	Topic Leader
JTI-CS2-2015- CFP02-LPA-01- 11	Hybrid Propulsion Component Studies – Electrics	WP1.6.2	5	1,5	RIA	This task supports the Hybrid Electric Propulsion demonstration with component and architecture simulations, modelisation of basic principles and break-through innovation. The focus is on electric generation, conversion and drive components.	Airbus
JTI-CS2-2015- CFP02-LPA-02- 07	Landing gear large die- forged fitting with improved mechanical performance	WP2.3.1. 1	2	0,4	IA	This study aims at developing a new generation of Lower Center Fuselage, with a Body Landing Gear, in order to reduce the drag and the overall weight. The objective of this study is to develop a landing gear fitting with high mechanical properties, thanks to new generation alloys. Forged blanks geometry will be close to the final shape, in order to reduce weight, distortions and impact on the environment.	
JTI-CS2-2015- CFP02-LPA-02- 08	High production rate composite Keel Beam feasibility	WP2.3.1. 2	2	0,4	ΙΑ	The keel beam is a highly loaded structural element located in the lower centre fuselage. The aim of this call for partner is to propose a compromise between performance and cost taking into account manufacturing needs and constraints (low cost & high volume technology).	

Identification Code	Title		Duration (in Years)	Value (Funding in M€)	Type of Action	3-line short Summary	Topic Leader
JTI-CS2-2015- CFP02-LPA-02- 09	Integrated main landing gear bay	WP2.3.1. 3	2	0,6	IA	This topic aims at developing a new generation of Lower Center Fuselage, with a Body Landing Gear. This topic relates to the design of a main landing gear bay for a landing gear attached to the fuselage. The most promising solution has to be found disregarding the load compatibility, the best material utilization through a quantitative assessment, taking into account manufacturing requirement (recurring cost, high production rate, process stability) at high level of integration for design to cost.	
JTI-CS2-2015- CFP02-LPA-02- 10	Development of pultrusion manufacturing applications	WP2.3.1. 4	2	0,6	IA	Pultrusion is a rapid and continuous out of autoclave process used to simultaneously extrude and polymerize profiles. Thus, this process offers high energy savings perspectives.	Airbus

Identification Code	Title	WP Ref. (JTP V5)	Duration (in Years)	Value (Funding in M€)	Type of Action	3-line short Summary	Topic Leader
JTI-CS2-2015- CFP02-LPA-03- 04	Touchscreen control panel for critical system management functions	WP3.1	7,75	2	IA	The purpose of this Call for Partner is to develop a touchscreen control panel that could replace standard overhead control panels as an incremental step on existing aircrafts and more globally on future cockpits. In order to address all overhead functions, the technology should be compliant with failure conditions up to CAT. Therefore, the whole control chain shall be secured from the touch sensor to the controlled system. The project should last 3 years at most and target TRL5 maturity by the end of the project thanks to a representative prototype that would be integrated on a large aircraft cockpit simulator. An extension may be decided to feed Airbus Disruptive Cockpit Demonstrator	
JTI-CS2-2015- CFP02-LPA-03- 05	New flight crew oxygen mask concept for prolonged use in civil aircraft	WP3.1	8	0,55	IA	Current flight crew oxygen masks are not adapted to prolonged use as required for some aircraft operations. The objective of the project is to develop and validate mask solutions which would drastically increase the mask comfort for long duration while maintaining safety of the crew.	Airbus

Identification Code	Title	WP Ref. (JTP V5)	Duration (in Years)	Value (Funding in M€)	Type of Action	3-line short Summary	Topic Leader
JTI-CS2-2015- CFP02-LPA-03- 06	Head Up System integration in next generation cockpits	WP 3.1	3	1	IA	The Head Up Display is now becoming more and more a standard equipment in aircraft, both for economical reasons (the cost has been reduced drastically) and because the demonstration of its benefits is now widely shared. This opens the possibility of new usages in next cockpit generation, or in the evolution of existing ones. The objective of the project is to analyze how the capacities of the Head Up Display could be used to provide new functionalities, in combination with other visualization means, and to demonstrate them on a fixed simulator. The bidder will be expected to contribute to the analysis of potential new functionalities, to prototype them in an existing Head Up System, to provide the airframer with two test equipment, including rapid prototyping capacities, and to participate to, and support, bench tests at the Airframer facilities.	Aviation
JTI-CS2-2015- CFP02-LPA				14,4			

Identification Code	Title	WP Ref. (JTP V5)	Duration (in Years)	Value (Funding in M€)	• •	3-line short Summary	Topic Leader
JTI-CS2-2015- CFP02-REG-01- 01	Smart-grid converter	WP 2.3.4.2	3	0,8	RIA	Development and prototype manufacturing of innovative High/low voltage DC/DC "resonant cellular" converter with automatic inversion for innovative "smart-grid" based electrical network	Alenia
JTI-CS2-2015- CFP02-REG-02- 02	Powered WT model design and manufacturing of the FTB2 aircraft configuration for aerodynamic tests in wind tunnel at low and high Reynolds number	WP 3.5	2	2,5	IA	The subject of this topic is the design and manufacturing of a wind tunnel aircraft model (both sides) representing the FTB2 configuration WTT. The complete model will include the A/C model and the powered propulsive system and must be compatible for testing at two different wind tunnels.	D&S
JTI-CS2-2015- CFP02-REG				3,3			

Identification Code	Title	WP Ref. (JTP V5)		Value (Funding in M€)	Type of Action	3-line short Summary	Topic Leader
JTI-CS2-2015- CFP02-FRC-01- 01	Development and demonstration of materials and manufacturing process for ultra high reliability electric Anti-ice/De-ice thermal layers for high strain civil rotor blades and airframe sections of tiltrotor	WP 1.1 and 1.6	4	0,75	IA	The objective is to deliver flight cleared heater layers to be embedded in composite structures to provide anti- icing and de-icing capability where safety requirements dictate ultra-high reliability, while operating in high strain and vibration conditions. Representative test items will be used for structural and environmental testing and the flight cleared components will be embedded in the rotor blades and airframe sections of the tiltrotor.	
JTI-CS2-2015- CFP02-FRC-01- 02	Development and demonstration of materials and manufacturing process for high power density homokinetic drive joints for civil rotor applications	WP 1.1 and 1.2	4	0,75	ΙΑ	The objective is to deliver flight cleared homokinetic drive units for tilrotor proprotor units. Representative test items will be used for structural and environmental testing and the flight cleared components will be integrated in the tiltrotor rotor system.	

Identification Code	Title	WP Ref. (JTP V5)	Duration (in Years)	Value (Funding in M€)	Type of Action	3-line short Summary	Topic Leader
JTI-CS2-2015- CFP02-FRC-01- 03	Development and validation of an optimised gearbox housing structural design and manufacturing process, based on additive layer manufacturing concept leading to a flight cleared demonstrator.	WP 1.1 and 1.3	5	1,75	IA	Design of a novel TiltRotor Drive System housing, by means of additive manufacturing process, definition of the optimised manufacturing process and construction of an appropriate number of specimens and parts to support flight clearance on the TiltRotor Demonstrator. The development of Additive Layer Manufacturing (ALM) materials characterised by suitable mechanical and fatigue properties, as well as the development of optimisation tools for ALM component design and structural substantiation, will be part of the activities.	
JTI-CS2-2015- CFP02-FRC-01- 04	Design, development and flight qualification of a highspeed/high torque novel freewheeling clutch architecture for tiltrotor main drive system	WP 1.1 and 1.3	3	0,75	IA	The objective is to design, develop, manufacture, test and flight qualify a novel type of freewheeling clutch system for high speed / high torque application to be integrated in the drivetrain of a tiltrotor. The main challenges are due to the need of obtaining extreme reliability and safety in a very compact format. The components will be integrated in the demonstrator drivetrain.	

Identification Code	Title	WP Ref. (JTP V5)	Duration (in Years)	Value (Funding in M€)	Type of Action	3-line short Summary	Topic Leader
JTI-CS2-2015- CFP02-FRC-01- 05	Design, development and flight qualification of a novel, integrated high efficiency heat exchanger for tiltrotor transmission oil cooling	WP 1.1 and 1.3	3	0,35	IA	The objective is to design, develop, manufacture, test and flight qualify a novel type of oil heat exhcanger for integration in the drivetrain of a tiltrotor. The main challenges are due to the need of obtaining extreme relibility and safety in a very compact format.	
JTI-CS2-2015- CFP02-FRC-01- 06	Design, development, testing and qualification of a high-reliability integrated fuel gauging and distribution system providing active CG management in a civil tiltrotor	WP 1.1 and 1.5	4	0,75	IA	The objective is to design, develop, manufacture, test and flight qualify a complete high reliability fuel gauging and transfer system capable of supplying fuel to the engines and additionally to provide active management of the aircraft center of gravity during all phases of flight to increase efficiency and optimize performance of the tiltrotor.	

Identification Code	Title	WP Ref. (JTP V5)	Duration (in Years)	Value (Funding in M€)	Type of Action	3-line short Summary	Topic Leader
JTI-CS2-2015- CFP02-FRC-02- 09	Light weight, impact resistant, canopy for fast compound rotorcraft	WP2.2	2	1	IA	The primary structure to be designed and produced constitutes the fuselage front section from radar-transparent nose and cockpit section to junction with the central fuselage. It does not include the doors but include the transparent panel. This structure will be integrated in the LifeRCraft rotorcraft flight demonstrator. Main challenges are to demonstrate light weight and bird strike resistance compatible with airworthiness (TRL6).	
JTI-CS2-2015- CFP02-FRC-02- 10	Multipurpose test rig for transmission gear boxes	WP2.6	4	0,8	IA	To adapt an existing rig, to enable simultaneous mechanical testing of main and side gear box modules as needed for Permit to Fly of the LifeRCraft demonstrator. This rig must accomodate the non-conventional mechanical architecture of this demonstrator and save energy, requiring low power input (back-to- back architecture).	
JTI-CS2-2015- CFP02-FRC-02- 11	Design and realization of equipped engine compartments for a fast compound rotorcraft	WP2.7	3,5	1,25	IA	The scope of this WP includes firewalls, cowlings, engine air inlet systems, engine bay ventilation and halon-free fire extinguishing system	

Identification Code	Title	WP Ref. (JTP V5)	Duration (in Years)	Value (Funding in M€)	Type of Action	3-line short Summary	Topic Leader
JTI-CS2-2015- CFP02-FRC-02- 12	Fuel bladder tanks for a fast compound rotorcraft	WP2.7	2,5	0,8	IA	The partner will develop the fuel system including specific full tanks and will define and conduct all system tests required to validate flightworthiness. The delivered system will be integrated in the LifeRCraft rotorcraft flight demonstrator (TRL6).	
JTI-CS2-2015- CFP02-FRC-02- 13	HVDC Generator	WP2.8	4,5	1,2	IA	To design, develop, manufacture, test and qualify up to TRL6 a High Voltage Direct Current (HVDC) controlled Generator (HVGEN) intended to be installed on Heavy Class Rotorcraft (compound or conventional helicopter) for a Flight Demonstration.	
JTI-CS2-2015- CFP02-FRC-02- 14	Bird strike- and erosion resistant and fast maintainable windshields	WP2.2	4	0,6	IA	A complete set of windshields for the Fast Rotorcraft has to be developed, manufactured and tested. This encompasses both sides of the front area as far as the upper pilot- and the lower- windshields. The requirements for a High Speed Helicopter (min. impact on drag & max. operational performance) and the requirements for bird strike resistance according to EASA CS29 have to be fulfilled.	
JTI-CS2-2015- CFP02-FRC				10,75			

Identification Code	Title	WP (JTP		Duration (in Years)	Value (Funding in M€)	Type of Action	3-line short Summary	Topic Leader
JTI-CS2-2015- CFP02-AIR-01- 08	CROR Engine debris Middle level Impact and mechanical test	WP 1.2.2	A-	3	0,4	IA	These work package deals with the development and maturation of innovative shielding able to sustain high and low energy debris associated to the engine failure. The objective of the work is to perform impact and mechanical test on structural and non-structural shielding for aircraft, to sustain high and low energy debris impact.	
JTI-CS2-2015- CFP02-AIR-01- 09	Experimental characterization of turbulent pressure fluctuations on realistic Contra-Rotating Open Rotor (CROR) 2D airfoil in representative high subsonic Mach number.	WP 1.2.2	A-	1	0,4	IA	The prediction of Open Rotor broadband noise requires boundary layer turbulence statistics that are not available today in the literature at the high subsonic relative Mach number encountered by the blades. High fidelity wind tunnel tests shall be performed to fill this lack.	

Identification Code	Title	WP Ref. (JTP V5)	Duration (in Years)	Value (Funding in M€)	Type of Action	3-line short Summary	Topic Leader
JTI-CS2-2015- CFP02-AIR-01- 10	Erosion-resistant functional coatings	WP A-2.2	3	0,2	RIA	The objective of this work is to define, demonstrate and apply hard erosion- resistant functional coatings on carbon fiber/epoxy test panels representing a multifunctional Natural Laminar Flow (NLF) wing skin. The applicant is responsible for testing of coating-to- panel adhesion and other basic characterization according to a test plan to be provided by the Topic Manager.	
JTI-CS2-2015- CFP02-AIR-01- 11	High accuracy and low intrusiveness in-flight wing shape and temperature measurements	WP A-2.2	2	0,55	RIA	Detailed and high accuracy (approximately 20 μ m) measurement of aerodynamic surface shapes is a key enabler for the future of laminar flow aerodynamics. The objective of this topic is to develop an integrated and unobtrusive measurement system providing local and global wing structural deformation and temperature data with high environmental constraints.	

Identification Code	Title	WP Ref. (JTP V5)	Duration (in Years)	Value (Funding in M€)	Type of Action	3-line short Summary	Topic Leader
JTI-CS2-2015- CFP02-AIR-01- 12	Tool-Part-Interaction simulation process linked to laminate quality	WP A-3.1	3	0,35	RIA	Highly integrated composite structures require complex tooling with increasing physical and geometrical complexity. Factors affecting laminate quality include thermal expansion, pressure distribution, frictional effects, and their influence on the consolidation of the part. The objective of this topic is to develop a FE based model, currently not available on the market that will make it possible to simulate the complex consolidation process during the cure phase and link the result to laminate quality.	
JTI-CS2-2015- CFP02-AIR-01- 13	Complex (composite) part Ultrasonic inspection facilitated by man-robot collaboration	WP A-3.1	3	0,35	RIA	The objective of the work is to develop the next generation NDI robot cell for scanning complex integrated composite parts. The cell is preferably equipped with off the shelf robot solutions and state of the art ultrasonic end effectors. Moreover the robot cell shall allow close interaction with an operator without jeopardizing safety aspects.	

Identification Code	Title	WP Ref. (JTP V5)	Duration (in Years)	Value (Funding in M€)	Type of Action	3-line short Summary	Topic Leader
JTI-CS2-2015- CFP02-AIR-01- 14	Technology evaluation of immersive technologies for in-flight applications	WP A- 5.1.2	2	0,35	IA	The activities shall evaluate the use of immersive technologies (Virtual Reality and Augmented Reality) for passengers and cabin crew during flight operation. Key areas are the impacts on the well-being of passengers and crew as well as evaluating potential technology solutions and applications for ancillary revenue generation and operational efficiency.	
JTI-CS2-2015- CFP02-AIR-02- 08	Ice protection system based on two-phase heat transport technologies integrated in representative engine intake structure	WP B-2.1	3,7	0,5	IA	The Call for Proposal deals with developing an ice protection system based on two-phase heat transport technologies. The objective is to increase aircraft efficiency by integrating the system within the structure (i.e. representative engine intake structure) and by replacing the traditional ice-protection that require energy from the A/C powerplant with passive devices.	D&S

Identification Code	Title	WP Ref. (JTP V5)	Duration (in Years)	Value (Funding in M€)	Type of Action	3-line short Summary	Topic Leader
JTI-CS2-2015- CFP02-AIR-02- 09	HVDC Electrical Power Conversion and Distribution System Development	WP B-3.2	3,8	1	ΙΑ	A new electrical power conversion and distribution system more efficient and reliable is needed as the dependence on electric power increases and the necessity to supply systems more critical to the safe operation of the aircraft using HVDC voltages, as, in this case, the Flight Control System actuators.	D&S
JTI-CS2-2015- CFP02-AIR-02- 10	Integrated airborne antenna for satellite communications in wing – fuselage airframe fairing	WP B-3.2	4,2	1,1	IA	This topic describes the design, prototyping, manufacturing and testing "on ground" and "in-flight" of an airborne antenna highly integrated into the wing – fuselage airframe fairing. Main deliverables of this topic are the Regional FTB#2 wing – fuselage fairings where the antenna is integrated and operative.	D&S
JTI-CS2-2015- CFP02-AIR-02- 11	Ice protection technology based on electromagnetic induction integrated in representative leading edge structure	WP B-3.2	3	0,25	RIA	The topic scope is to develop, manufacture and test an ice protection system embedded in a composite structure based on electromagnetic induction technology. Modularity, minimum energy loss, minimum weight and adaptability to concave surfaces representative of wing leading edge are the design drivers of the topic.	D&S

Identification Code	Title	WP (JTP		Duration (in Years)	Value (Funding in M€)	•	3-line short Summary	Topic Leader
JTI-CS2-2015- CFP02-AIR-02- 12	System development for optical fiber sensing technology measurements for industrial aeronautical contexts: composite manufacturing plants, structural test platforms and airborne conditions	WP 3.3.2	B-	2,5	0,35	ΙΑ	The project will be focussed on the development of equipment based on distributed optical fibre sensors technology to measure and evaluate the quality and structural health of the composite parts along their different life phases. The system will integrate different acquisition modules and their corresponding interface software adapted to the needs and functionalities of each industrial context.	

Identification Code	Title	WP Ref. (JTP V5)	Duration (in Years)	Value (Funding in M€)	Type of Action	3-line short Summary	Topic Leader
JTI-CS2-2015- CFP02-AIR-02- 13	Prototype Manufacturing Tooling for Single Parts Manufacturing of the Rotorless tail for LifeRCraft.	WP B-4.1	2,8 (34 months)	0,75	IA	The aim of this Call for Partner is to develop, design, manufacture and deliver to the CoP of the CfCP AIR- 02-02, the prototype manufacturing toolings for all single parts of the LifeRCraft Rotorless Tail that belong to the WP_B4.1 "Rotorless Tail for LifeRCraft". The development of this tooling should be innovative in order to implement the best performances in the following fields: • Low Cost Materials • Eco-design • Energy savings • Manufacturing processes simplification-Production time savings. Always ensuring that each one of the single parts manufactured with the prototype tooling fit with the Aeronautical quality standards.	AH Group

Identification Code	Title	WP Ref. (JTP V5)	Duration (in Years)	Value (Funding in M€)	Type of Action	3-line short Summary	Topic Leader
JTI-CS2-2015- CFP02-AIR-02- 14	Prototype Tooling for Sub-Assembly, Final Assembly and Transport of the Rotorless tail for the Compound RC.	WP B-4.1	2,7 (32 months)	0,35	IA	The aim of this Call for Partner is to develop, design, manufacture and deliver to the Leader and/or the CoP of the CfCP AIR-02-02, all the prototype Assembly, Sub-Assembly and Transportation tooling needed to pre- assemble, assemble and transport the Compound RC Rotorless Tail. The development of this tooling should be innovative in order to implement the best performances in the following fields: • Low Cost/ Natural Materials • Eco-design • Energy savings • Assembly processes simplification- Assembly time savings. • Simplify Transportation processes.	AH Group
JTI-CS2-2015- CFP02-AIR-02- 15	Design Against Distortion: Part distortion prediction, design for minimized distortion, carbon-epoxy aerospace parts	WP B-4.3	2,5	0,35	RIA	Develop rapid distortion prediction methods for curing of carbon-epoxy. Develop methods & tools for shape- and layup optimisation accounting for distortion.	Airbus

Identification Code	Title	WP Ref. (JTP V5)	Duration (in Years)	Value (Funding in M€)	Type of Action	3-line short Summary	Topic Leader
JTI-CS2-2015- CFP02-AIR-02- 16 JTI-CS2-2015-	Process development for composite frames manufacturing with high production rate and low cost	WP B-4.3	2	0,4	IA	The Topic shall contribute to the development and validation of an advanced process for manufacturing regional aircraft composite material fuselage frames, which will result in a significant reduction in overall production costs, component weight and manufacturing flow. The process shall be validated and costs assessed through the application of the building block approach from level 1 (coupons) to level 3 (sub-components) and to the realization of demonstrators.	
CFP02-AIR				7,65			
JTI-CS2-2015- CFP02-ENG-01- 02	Conventional and Smart Bearings for Ground Test Demo	WP2	5,5	2	IA	Supply all bearings of UHPE Ground Test Demo including current definition products and specific products that will be necessary due to the characteristics of UHPE Ground Test Demo. Innovative design is required in order to meet demo specification and to provide significant weight savings and room benefit versus existing standards.	Snecma

Identification Code	Title		Duration (in Years)	Value (Funding in M€)	Type of Action	3-line short Summary	Topic Leader
JTI-CS2-2015- CFP02-ENG-01-	More electric, advanced hydromechanics propeller	WP3	3	0,25	IA	The project aims at designing, manufacturing and testing more	SAFRAN Turbomec
03	control components					electric propeller control components, including propeller governor and oil pump, in order to optimize the overall propulsive efficiency.	a
JTI-CS2-2015- CFP02-ENG-01- 04	Engine Mounting System (EMS) for Ground Test Turboprop Engine Demonstrator	WP3	5	0,4	IA	Design, manufacture, assembly and instrumentation of an Engine Mounting System for Business Aviation / Short Regional TP ground demonstrator. EMS Set for characterization and validation during engine ground tests.	Turbomec a

Identification Code	Title	WP Ref. (JTP V5)	Duration (in Years)	Value (Funding in M€)	Type of Action	3-line short Summary	Topic Leader
JTI-CS2-2015- CFP02-ENG-02- 02	Integration of Laser Beam Melting Simulation in the tool landscape for process preparation of Additive Manufacturing (AM) for Aero Engine applications	WP4	3	0,7	RIA	It is demonstrated that simulation of an additive manufactured engine part concerning residual stresses and distortions is possible. However the usually used models incorporate many simplifications and can therefore not model the complexity of real life parts and the AM-process. Results indicate that simulation of a number of equal or geometrically complex or big parts with supporting structures on the building platform may need several 100 hours of simulation time which is not applicable in terms of process optimization. The aim of this project is therefore to increase the fidelity of the predictions and decrease the calculation time dramatically by novel methods. Use of open software will ease user based extension/modification.	

Identification Code	Title	WP Ref. (JTP V5)	Duration (in Years)	Value (Funding in M€)	Type of Action	3-line short Summary	Topic Leader
JTI-CS2-2015- CFP02-ENG-02- 03	Integration of a property simulation tool for integrated virtual design & manufacturing of forged discs/rotors for aero engine applications	WP4	3	0,45	RIA	Simulation of microstructural and mechanical properties for forged DA718 parts - considering billet, final part forming and heat treatment process route has been demonstrated. To increase prediction fidelity the next step is to include the aspect of grain structure originated in the beginning of the overall manufacturing process and its modification during the process route for DA718 in the model. Additionally impact of grain structure, i.e. degree of recrystallization, on mechanical properties including yield strength variations in circumferential direction shall be evaluated. Further development of the modelling backed-up with experimental validation work is required, covering the complete manufacturing process for forgings.	

Identification Code	Title		Duration (in Years)	Value (Funding in M€)	Type of Action	3-line short Summary	Topic Leader
JTI-CS2-2015- CFP02-ENG-03- 01	Industry focused eco- design	WP5	4	2,5	RIA	Develop an industry focused assessment tool to evaluate the environmental and sustainability impact of a product during its design. The tool will help aerospace efficiently manage the transition from low confidence early design data to more detailed assessments as part of existing design workflows.	Royce
JTI-CS2-2015- CFP02-ENG-03- 02	Jet Noise Reduction Using Predictive Methods	WP5	3	0,4	RIA	Reducing expensive experimental testing by using computational methods and achieving methods for low noise design, in order to remain in advance of ever tighter emissions targets. This will involve developing reliable Detached Eddy Simulation plus Ffowcs-Williams and Hawkings (DES/FWH) methods aiming to enhance jet noise predictions and consequently improving confidence in numerical methods and best practices. The research will be applied to 3D nozzle designs optimized for specific styles of integration, e.g. various under-wing configurations targeted to lower jet-flap interaction noise emissions.	Royce

Identification Code	Title	WP Ref. (JTP V5)	Duration (in Years)	Value (Funding in M€)	Type of Action	3-line short Summary	Topic Leader
JTI-CS2-2015- CFP02-ENG-03- 03	Catalytic control of fuel properties for large VHBR engines	WP6	3	0,35	RIA	The current proposal is aimed at understanding & developing key technologies for increasing the heat sink potential of fuel (de-oxygenation, use of fuel additives, and fuel filtration via catalysts, sorbents and membranes). These key technologies are critical to the successful realisation of oil lubrication and heat management systems for future large gearedenginesin WP6 of Engine ITD.	Royce
JTI-CS2-2015- CFP02-ENG-03- 04	Development of coupled short intake / low speed fan methods and experimental validation	WP6	2	2,8	ΙΑ	The current proposal is aimed at understanding & developing key technology items critical to the successful realisation of methods to predict & design coupled short intakes and low speed fans so that they can be suitably optimised & competitive for future large geared gas turbine engines. This proposal will evolve the TRL of these key technology items for the large engine market VHBR engine demonstrator in WP6 of Engine ITD.	Royce

Identification Code	Title	WP Ref. (JTP V5)	Duration (in Years)	Value (Funding in M€)	Type of Action	3-line short Summary	Topic Leader
	Powerplant Shaft Dynamic and associated damping system	WP7.1.3	1,5	0,35	IA	Design and test of a propeller dedicated for direct drive jet-fuel reciprocating engine. The propeller stress and the powerplant dynamic behaviour will be analysed and may additionally lead to include damping devices.	SMA
JTI-CS2-2015- CFP02-ENG				10,2			
JTI-CS2-2015- CFP02-SYS-01- 01	Very high brightness & compact full color display for next generation eyes- out cockpit products.	WP1.2.2	3,5	3,8	RIA	The objectives of the project are to study, design and develop a full-color- very high luminance display system based on \sim 1" micro LED arrays on sapphire hybridized on an active matrix backplane. The final application of the component would be for the next generation of Avionics Head Up Displays applications	

Identification Code	Title	WP Ref. (JTP V5)	Duration (in Years)	Value (Funding in M€)	Type of Action	3-line short Summary	Topic Leader
JTI-CS2-2015- CFP02-SYS-02- 09	ALGeSMo (Advanced Landing Gear Sensing & Monitoring)	WP4.4 (to be created)	3	2,4	IA	Advanced Landing Gear Sensing & Monitoring – ALGeSMo – is a system that will measure load at the landing gear to provide loads data for use on the aircraft systems for integration with aircraft health monitoring, hard landing detection, flight management and flight controls. The work will consist in developing and flight testing LG loads measurement technology in view of further functional integration in large aircraft avionics systems.	
JTI-CS2-2015- CFP02-SYS-02- 10	Analysis of centrifugal compressor instabilities occurring with vaneless diffusor, at low mass flow momentum	WP6	3	0,9	ΙΑ	The performance of compressors at low mass-flows is characterized by the occurrence of unsteady flow phenomena surge and rotating stall. These instabilities can cause noise nuisance and critical operating conditions with strong dynamical loading on the blades. Such phenomena must be detailed with the aim of applying a flow control strategy to enlarge the operating range and / or improve the stage performances.	

Identification Code	Title	WP Ref. (JTP V5)	Duration (in Years)	Value (Funding in M€)	Type of Action	3-line short Summary	Topic Leader
JTI-CS2-2015- CFP02-SYS-02- 11	Innovative design of acoustic treatment for air conditioning system	WP6	3	0,6	IA	The objective of this study is to design a new acoustic treatment for air conditioning system, specifically jet pump noise source. The innovative design should have a large absorption band of frequencies (100 Hz - 5000 Hz) with a small thickness and mass. The absorption would be optimized with a special study of the noise source and a development of a specific modal detection (or antenna) adapted to Liebherr jetpump source will be set up	
JTI-CS2-2015- CFP02-SYS-02- 12	Eco Design : Optimization of SAA chromium free sealing process	WP6	2	0,25	ΙΑ	The objective of the project is to optimize chromium free sealing process for SAA amining at protecting from corrosion different kinds of aluminium alloys: AA2618, AU5NKZr, AS7G0.6.	

Identification Code	Title	WP Ref. (JTP V5)	Duration (in Years)	Value (Funding in M€)	Type of Action	3-line short Summary	Topic Leader
JTI-CS2-2015- CFP02-SYS-02- 13	Analysis, validation and data collection of design and operating parameters for advanced cabin ventilation concepts related to future aircraft energy management systems	WP6	4	2	IA	The intelligent management of electric and thermal power at aircraft level has a great impact on the cabin aero- and thermodynamics. The resulting needs to exploit the aircraft cabin heat capacity especially with respect to future ventilation systems and the passenger perception are obvious. Due to the complex, emergent boundary conditions experimental validations in cabin Mock-Ups, demonstrators as well as flight tests are necessary	
JTI-CS2-2015- CFP02-SYS-03- 01	Electromechanical actuator for primary moveable surfaces of small aircraft with health monitoring	WP7.1	2,5	1	IA	To test an available EMA up to failure. Based on the evaluation of failure conditions to identify technologies that improve EMA reliability in respect of any failure leading to an uncontrolled EMA position. Health monitoring and any other technology which do not require additional sensors and/or electromechanical devices are preferred. The initial tests have to repeated on the improved EMA to demonstrate compliance with reliability requirements.	

Identification Code	Title	WP Ref. (JTP V5)	Duration (in Years)	Value (Funding in M€)	Type of Action	3-line short Summary	Topic Leader
JTI-CS2-2015- CFP02-SYS-03- 02	Passive thermo-acoustic insulation for small aircraft.	WP7.5.1 WP7.5.3	3	0,4	IA	Preparation of small testing specimens of basic insulation materials (passive system of insulation) and their testing in lab, development of the composites for optimal insulation, preparation of small testing specimens of this composite, testing this composites in lab, development and production of reference demonstrator (without optimization), development and production of demonstrator (optimized according to new results)	
JTI-CS2-2015- CFP02-SYS-03- 03	Database of dynamic material properties for selected materials commonly used in aircraft industry.	WP7.5.2.	1,1	0,3	IA	The aim of this CfP is to develop a test methodology (Including design & manufacturing of specimens), and to perform testing of the material specimens in order to create a database of selected materials with sufficient amount of material properties which are to be used in computer simulation of crash behavior.	
JTI-CS2-2015- CFP02-SYS				11,65			
TOTAL				57,95			

23. ANNEX III: 3rd Call for Core Partners: Summary List of Topics

(For the full description of the topics, see separate call document "Call Text" to be published on Participant Portal in October 2015.

Indicative start date of activities: Q4 2016

Type of Actions: Innovative Actions (IA)

Area	No. of topics	Funding* (M€)
IADP Large Passenger Aircraft	3	12
IADP Regional Aircraft	0	0
IADP Fast Rotorcraft	5	25
ITD Airframe	4	15,5
ITD Engines	4	16,5
ITD Systems	6	26,9
Small Air Transport (SAT) Transverse Area	0	0
ECO Transverse Area	0	0
Technology Evaluator 2	0	0
TOTAL	22	95,9

Overview of number of topics and total funding value per SPD

*Indicative topic funding

Identification Code	Title	WP Ref. (JTP V5)	Duration (in Years)	Value (Funding in M€)	3-line short Summary	Topic Leader
JTI-CS2-2015- CPW03-LPA-01- 08	Engine Mounting System for the CROR Flight Test Demo		5	3	Design, manufacture, assembly and instrumentation of an Engine Mounting System for CROR Flight Test Demo Engine; EMS Set for characterization and validation through Partials tests: manufacture, assembly and instrumentation, mechanical tests.	Snecma
JTI-CS2-2015- CPW03-LPA-01- 09	Aircraft Configuration Studies and Demonstration (Scaled Flight testing, Instrumentation)		6	4	Under this task, Aircraft configuration studies (focus on Hybrid Electric Propulsion) are to be performed. For the demonstration of new configurations Scaled Flight Testing is to be validated (with focus on Instrumentation).	

Identification Code	Title	WP Ref. (JTP V5)	Duration (in Years)	Value (Funding in M€)	3-line short Summary	Topic Leader
JTI-CS2-2015- CPW03-LPA-01- 10	Aircraft and Hybrid Propulsion System Architecture, Integration and Verification		4	5	The current proposal is aimed at development of tools and methods for design, optimisation and verification of various hybrid propulsion systems and their integration into a new radical aircraft configuration that will be developed and demonstrated in WP1.6 of LPA IADP.	
JTI-CS2-2015- CPW03 Total				12		

Identification Code	Title	WP (JTP		Duration (in Years)	Value (Funding in M€)	3-line short Summary	Topic Leader
JTI-CS2-2015- CPW03-FRC-01- 01	Design, development, testing and flight qualification of smart fly- by-wire actuators for primary flight control of a civil tiltrotor	1.2 1.6	1.1, and	5,7	0,75	Design, development, manufacture and qualification of smart fly-by-wire actuators for swashplate, control surface and tilting wing / large flap actuation. Focus shall be initially put on trade-off analysis between existing actuation technologies (mainly EHSV, EHA and EMA) and on system redundancy complemented by either functional or technological dissimilarity or a suitable mix of both. The final units will be integrated in the tiltrotor demonstrator.	Westland
JTI-CS2-2015- CPW03-FRC-02- 03	New generation landing gear for a compound fast rotorcraft		3	4,3	0,75	The aim is to design, develop, manufacture, test and qualify up to permit to fly (TRL6) a Landing Gear System (1 NLG, including the centre lock mechanism, 2 MLGs and their tires, rims, brakes and retraction system) intended to be installed on the LifeRCraft Flying Demonstrator.	Helicopters

Identification Tit Code	itle		Duration (in Years)	Value (Funding in M€)	3-line short Summary	Topic Leader
JTI-CS2-2015- CPW03-FRC-02- 04	feRCraft Main Gear Box	FRC2.6	4,3	3,5	The aim is to Design, Manufacture, Test and Support part of Main Gear Box modules for the Compound Rotorcraft Demonstrator IADP LifeRCraft. The Main Gear Box modules should include an optimized design to meet the ecological challenges and to be sustainable for environment, customer and industry. A innovative co-development strategy will be used for main module. The Main Gear Box modules could include innovative designs, trend setting manufacturing processes, innovative materials but if the TRL of each innovation is lower than 4 in 2015 and if it is risky for the program, a conventional solution must be provided and might be implemented as a back- up.	Helicopters

Identification Code	Title	WP Ref. (JTP V5)	Duration (in Years)	Value (Funding in M€)	3-line short Summary	Topic Leader
JTI-CS2-2015- CPW03-FRC-02- 05	Electrical Wiring Interconnection System for a compound fast rotorcraft	FRC2.8	4,3	3,5	The aim is to perform the detailed design of equipment installation, design the harnesses and their content, perform the detailed design of these harnesses installation and anemometry installation, perform the detailed design of ADU structure, manufacture harnesses and ADU structure, assemble ADU, test, deliver and ensure the FAL and Flight Line support. To be noted innovation on use of 270 V DC voltage for power supply and presence of an ESN (Electrical Structural Network).	Helicopters

Identification Code	Title		Duration (in Years)	Value (Funding in M€)	3-line short Summary	Topic Leader
JTI-CS2-2015- CPW03-FRC-02- 06	Innovative actuators for compound rotorcraft flight control	FRC2.9	4,3	12	The aim is to design, develop, manufacture, test, qualify up to flight clearance and to support during flights (until TRL6) actuators to control compound rotorcraft lateral rotors and secondary control surfaces. The purpose of these actuators is to interface between the Automatic Flight Control Computers and the control surfaces. It should include innovative solutions offering improvement in term of weight, safety level, cost and use of materials having a low impact on environment.	Helicopters
JTI-CS2-2015- CPW03-FRC Total				25		

Identification Code	Title	WP Ref. (JTP V5)	Duration (in Years)	Value (Funding in M€)	3-line short Summary	Topic Leader
JTI-CS2-2015- CPW03-AIR-01- 04	Next generation movables for high speed aircrafts	A-4.1	7	5	To design and demonstrate multifunctionnal control surfaces for next generation aircrafts, and also associated design, manufacturing, testing and certification processes. New control surfaces will have the objective of - adapting the geometry to the flight point (morphing) - reducing loads (more efficient loads alleviation) - reducing weight though optimized structures - reducing noise - reducing manufacturing costs (thermoplastics, 3D printing,). Improvements of validation and certification methods will address the integration of simulation as an accepted contribution to the means of compliance.	Dassault/ Saab

Identification Code	Title	WP Ref. (JTP V5)	Duration (in Years)	Value (Funding in M€)	3-line short Summary	Topic Leader
JTI-CS2-2015- CPW03-AIR-02- 09	Design, manufacture and deliver Technology Demonstrator of high visibility, crashworthy, low-drag integrated cockpit section for next generation civil tiltrotor (NGCTR)		5,7	3,5	Design, analyze, manufacture, test and deliver a pressurised cockpit section. Cockpit comprises radome, pressurized crew compartment with seating provisions, instrument panel, avionics bays, nose landing gear bay, pressurized bulkhead, transparencies, provisions for crew emergency egress.	Westland
JTI-CS2-2015- CPW03-AIR-02- 10	Design, manufacture and deliver Technology Demonstrator of high visibility, crashworthy, low-drag integrated cabin section for next generation civil tiltrotor (NGCTR)		5,7	3,5	Design, analyze, manufacture, test and deliver a pressurised cabin section. Cabin comprises pressurized passenger compartment with seating provisions, passenger door, transparencies, main landing gear bays, provisions for systems, cargo, passenger emergency egress, pressurized bulkhead.	Westland

Identification Code	Title	WP Ref. (JTP V5)	Duration (in Years)	Value (Funding in M€)	3-line short Summary	Topic Leader
JTI-CS2-2015- CPW03-AIR-02- 11	Design, manufacture and deliver Technology Demonstrator of high visibility, crashworthy, low-drag integrated Rear Fuselage and Tail sections for next generation civil tiltrotor (NGCTR)		5,7	3,5	Design, analyze, manufacture, test and deliver Rear Fuselage and Tail sections. The Rear Fuselage section comprises cargo/baggage compartment and door, provisions for systems. The Tail section comprises fixed and control surfaces with the supports for the actuator systems.	Westland
JTI-CS2-2015- CPW03-AIR Total				15,5		
JTI-CS2-2015- CPW03-ENG- 01-08	HP Core module and its associated control laws and equipment for the UHPE demonstrator	WP 2.5.1;	5,3	5,5	Assembly, instrumentation and supply of a HP Core Module and its associated control laws and equipment for the UHPE demonstrator; support for the HP Core Module in UHPE Ground Test; maturation of innovative technologies for combustor, HP compressor rear stages and thermal management associated to UHPE future product engine configurations.	Snecma

Identification Code	Title		Duration (in Years)	Value (Funding in M€)	3-line short Summary	Topic Leader
JTI-CS2-2015- CPW03-ENG- 03-03	VHBR Engine - HP Turbine Technology	WP5.2	4	4,5	"The work intended to be covered by the Core Partner selected will be twofold: developing test and analysis capability for HPT aerodynamic rig tests, and testing of HPT aerodynamic designs for typical VHBR Middle of the Market core engines and other market applications.	Germany
JTI-CS2-2015- CPW03-ENG- 03-04	Demonstration of CFD capability in the simulation of air-oil flow in complex aero-engine bearing chambers - a systematic approach	WP5	5	3,5	This Topic addresses the development of two-phase CFD methods for oil–air flows in gas turbine aero-engine bearing chambers, the maturing of these methods into engineering tools, a series of substantial confidence building demonstrations of the applicability of these tools including validation against experiments and the creation of a framework in which these tools will be used.	Rolls-Royce

Identification Code	Title	WP Ref. (JTP V5)	Duration (in Years)	Value (Funding in M€)	3-line short Summary	Topic Leader
JTI-CS2-2015- CPW03-ENG- 03-05	Development of large volume, mass optimised, integrated oil storage systems for large VHBR engines	WP6	3,3	3	The current proposal is aimed at understanding & developing key technology items critical to the successful realisation of oil lubrication and heat management systems for future large geared gas turbine engines. This proposal will evolve the TRL of these key technology items for the large engine market VHBR engine demonstrator in WP6 of Engine ITD.	
JTI-CS2-2015- CPW03-ENG Total				16,5		
JTI-CS2-2015- CPW03-SYS-02- 03	Short TAT braking system - Optimized tyre design for improved brake cooling	WP4	4,5	3,2	This project will develop a new optimized interface between the wheel rim and the tyre with angled seat, which will improve the passive brake system cooling. This new profile in the common area wheel/tyre will facilitate the flowing for hot air into the ambient air. Consequently it will reduce the Turn Around Time (TAT).	

Identification Code	Title	WP Ref. (JTP V5)		Value (Funding in M€)	3-line short Summary	Topic Leader
JTI-CS2-2015- CPW03-SYS-02- 04	High efficient compact electro-mechanical brake for small aircraft and helicopters with advanced brake disc material	WP4	6	4,5	The work of the partner is to develop, manufacture and test a new high efficient electro-mechanical brake for small aircrafts and helicopters considering limited design space, cooling down performance from high temperature and lightweight construction including advanced brake disc material. The aim is to develop, manufacture and lab-/ or, and flight test this equipment.	
JTI-CS2-2015- CPW03-SYS-02- 05	High efficient structural landing gear parts based on advanced carbon fiber material systems and highly automated production technologies for helicopter and aircrafts	WP4	6	4	The work of the partner is to develop, manufacture and test high efficient structural landing gear parts for helicopter and aircrafts based on advanced carbon fiber material systems and highly automated production technologies considering lightweight construction principles, dedicated certification strategies and overall cost of ownership. The aim of the project is to develop, manufacture and lab-/ or, and flight test this equipment in relevant environment.	

Identification Code	Title	WP Ref. (JTP V5)	Duration (in Years)	Value (Funding in M€)	3-line short Summary	Topic Leader
JTI-CS2-2015- CPW03-SYS-02- 06	HVDC Power Center and Functions	WP5, WP6	7,5	6,5	This call deals with a HVDC power center wich contains distribution and protection devices. This power center will be designed in order to minimise weight and cost. A prototype will be delivered in order to be integrated in a global demonstration at system level.	Airbus
JTI-CS2-2015- CPW03-SYS-02- 07	Detection and Characterization of Icing Conditions Contributing to Ice Protection Optimization		5	3,7	The aim of the project is to develop mature in-Flight Ice / Icing Detection System for the detection, discrimination and characterization of icing conditions. Primary function for the automatic activation of Ice Protection System should be also investigated including opportunity for advanced control of the Ice Protection System.	

Identification Code	Title		Duration (in Years)	Value (Funding in M€)	3-line short Summary	Topic Leader
JTI-CS2-2015- CPW03-SYS-02- 08	Electro-Thermal Wing Ice Protection System For Large Aircraft	WP6.2	5	5	The Topic objective is to select partner who will support the Topic Manager for designing an electro-thermal wing ice protection system for large aircraft fully integrated in the leading edge and optimized regarding performance, reliability, maintainability, and reparability. The expected final maturity is TRL 5.	
JTI-CS2-2015- CPW03-SYS TOTAL				26,9 95,9		

24. GENERAL ANNEXES OF THE WORK PLAN

A. List of countries, and applicable rules for funding

I. Calls for Core Partners

Legal entities established in the following countries and territories will be eligible to participate and receive funding as Core Partners of Clean Sky 2 JU selected through calls for Core Partners:

- The Member States of the European Union, including their overseas departments;
- The Overseas Countries and Territories (OCT) linked to the Member States¹⁷:
 - Anguilla, Aruba, Bermuda, Bonaire, British Virgin Islands, Cayman Islands, Curaçao, Falkland Islands, French Polynesia, Greenland, Montserrat, New Caledonia, Pitcairn Islands, Saba, Saint Barthélémy, Saint Helena, Saint Pierre and Miquelon, Sint Eustatius, Sint Maarten, Turks and Caicos Islands, Wallis and Futuna.
- The Countries Associated to Horizon 2020¹⁸: the latest information on which countries are associated, or in the process of association to Horizon 2020 can be found in the online manual¹⁹.

International European interest organisations²⁰ will also be eligible to receive funding from Horizon 2020.

II. Calls for Proposals (for Partners)

Legal entities established in the following countries and territories will be eligible to participate and receive funding through Clean Sky 2 JU calls for proposals:

- The Member States of the European Union, including their overseas departments;
- The Overseas Countries and Territories (OCT) linked to the Member States²¹:

¹⁷ Entities from Overseas Countries and Territories (OCT) are eligible for funding under the same conditions as entities from the Member States to which the OCT in question is linked

¹⁸ Signed an agreement with the Union as identified in Article 7 of the Horizon 2020 Regulation

¹⁹ <u>http://ec.europa.eu/research/participants/docs/h2020-funding-guide/cross-cutting-issues/international-cooperation_en.htm</u>

²⁰ These are international organisations, the majority of whose members are Member States or associated countries, and whose principal objective is to promote scientific and technological cooperation in Europe.

²¹ Entities from Overseas Countries and Territories (OCT) are eligible for funding under the same conditions as entities from the Member States to which the OCT in question is linked

- Anguilla, Aruba, Bermuda, Bonaire, British Virgin Islands, Cayman Islands, Curaçao, Falkland Islands, French Polynesia, Greenland, Montserrat, New Caledonia, Pitcairn Islands, Saba, Saint Barthélémy, Saint Helena, Saint Pierre and Miquelon, Sint Eustatius, Sint Maarten, Turks and Caicos Islands, Wallis and Futuna..
- The Countries Associated to Horizon 2020^{22} : the latest information on which countries are associated, or in the process of association to Horizon 2020 can be found in the online manual²³.
- Any application from the following third countries, except where this is explicitly excluded in the call text, will be assessed based on H2020 rules for participation

Afghanistan, Albania, Algeria, American Samoa, Angola, Argentina, Armenia, Azerbaijan, Bangladesh, Belarus, Belize, Benin, Bhutan, Bolivia, Bosnia and Herzegovina, Botswana, Burkina Faso, Burundi, Cambodia, Cameroon, Cape Verde, Central African Republic, Chad, Chile, Colombia, Comoros, Congo (Democratic Republic), Congo (Republic), Costa Rica, Côte d'Ivoire, Cuba, Djibouti, Dominica, Dominican Republic, Ecuador, Egypt, El Salvador, Eritrea, Ethiopia, Fiji, Gabon, Gambia, Georgia, Ghana, Grenada, Guatemala, Guinea, Guinea-Buissau, Guyana, Haiti, Honduras, Indonesia, Iran, Iraq, Jamaica, Jordan, Kazakhstan, Kenya, Kiribati, Korea (Democratic Republic), Kosovo*, Kyrgyz Republic, Lao, Lebanon, Lesotho, Liberia, Libya, former Yugoslav Republic of Macedonia, Madagascar, Malawi, Malaysia, Maldives, Mali, Marshall Islands, Mauritania, Mauritius, Micronesia, Moldova, Mongolia, Montenegro, Morocco, Mozambique, Myanmar, Namibia, Nepal, Nicaragua, Niger, Nigeria, Pakistan, Palau, Palestine, Panama, Papua New Guinea, Paraguay, Peru, Philippines, Rwanda, Samoa, Sao Tome and Principe, Senegal, Serbia, Seychelles, Sierra Leone, Solomon Islands, Somalia, South Africa, South Sudan, Sri Lanka, St. Kitts and Nevis, St. Lucia, St. Vincent and the Grenadines, Sudan, Suriname, Swaziland, Syrian Arab Republic, Tajikistan, Tanzania, Thailand, Timor-Leste, Togo, Tonga, Tunisia, Turkey, Turkmenistan, Tuvalu, Uganda, Ukraine, Uzbekistan, Vanuatu, Uruguay, Venezuela, Vietnam, Yemen, Zambia, Zimbabwe.

(* This designation is without prejudice to positions on status and is in line with UNSCR 1244/99 and the ICJ Opinion on the Kosovo declaration of independence).

²² Signed an agreement with the Union as identified in Article 7 of the Horizon 2020 Regulation

²³ <u>http://ec.europa.eu/research/participants/docs/h2020-funding-guide/cross-cutting-issues/international-</u> cooperation_en.htm

B. Admissibility conditions and related requirements

I. Calls for Core Partners

1. To be considered admissible, an application for Core Partner must be:

- a) Submitted in the electronic submission system before the deadline given in the call conditions;
- b) Readable, accessible and printable.

2. Incomplete applications for Core Partner may be considered inadmissible. This includes the requested administrative data, the application description, and any supporting documents specified in the call.

3. Operational capacity – requested inputs

The following will be required to determine the operational capacity of an applicant for Core Partner, unless otherwise specified:

- curriculum vitae or description of the profile of the persons who will be primarily responsible for carrying out the proposed research and/or innovation activities;
- the applicant²⁴ reports of research and development activities, products, services executed in the same relevant area;
- a lists of previous projects and activities performed and connected to the topic and Programme area;
- a description and evidences of <u>the key capabilities of the entity</u>, significant infrastructures, technical equipment, design and test tools, facilities, design offices patents and other IP rights at the disposal of the applicant;
- Other inputs to assess the operational capacity as requested in the topic description in the Call;
- A description of any third parties (including affiliates²⁵) and their contribution to the action that are not represented as applicants, but who will nonetheless be contributing towards the work (e.g. providing facilities, computing resources).

4. Applications for Core Partners shall include a draft plan for the exploitation and dissemination of the results. The section on exploitation shall be showing and committing on a clear exploitation path of the results brought by their participation in the Programme showing the contribution to European competitiveness of the sector. The JU will check this aspect at evaluation stage and reserves the right to check this aspect also during the implementation stage.

5. Page limits will apply to applications for Core Partners. The limits will be clearly set out in the electronic submission system. If a submitted application exceeds the limits, the applicant will receive an automatic warning, and will be advised to re-submit a version that conforms.

²⁴ In the case of legal entities forming one applicant (cluters) the above requirements apply to the Cluster as such and to those entities composing the cluster.

²⁵ See the definition under Article 2 of H2020 Rules for Participation

After the relevant call deadline, excess pages in any over-long application will be automatically overprinted with a "watermark". Expert evaluators will be instructed to disregard these excess pages.

6. In the light of the specific structure of the Programme and the governance framework of the JU, the specific legal status and statutory entitlements of the "Members" of the JU and in order to prevent any conflict of interest and to ensure a competitive, transparent and fair process, the following specific admissibility rules shall apply to the calls:

- The 16 Leaders of JU listed in Annex II to Regulation n° (EU) No 558/2014 and their affiliates²⁶ may apply to Calls for Core Partners and Calls for Proposals <u>only in another IADP/ITD</u> where they are not involved as Members. In case of selection of Leaders and their affiliates as Core Partners or Partners in the Programme, their participation will be accounted by the JU within the 40% budget share of the programme allocated to the Leaders thereto Article 16.1 a) of the Statutes, therefore without any impact on the 30% budget share allocated to the Core Partners thereto Article 16.1 b) of the Statutes.
- The Core Partners and their affiliates may apply in subsequent waves of Calls for Core Partners in all IADP/ITD. They may apply to Calls for Proposals only in another IADP/ITD where they are not involved as Members.
- **The Partners** selected by Call for Proposal may apply to Calls for Core Partners and Calls for Proposal in all IADP/ITD.

All applicants will be requested in the application submission forms to:

- officially state whether they are an affiliate²⁷ to a Member of the JU;
- to issue a declaration of absence of conflicts of interest²⁸ that will determine its admissibility.

The above criteria and the declarations will be checked by the JU which will determine the admissibility of the applicants for Core Partners. The CSJU reserves its right to request any supporting document and additional information at any stage of the process.

²⁶ See the definition under Article 2.1 of H2020 Rules for Participation

²⁷ Applicants shall check the definition based on Article 2.1 of H2020 Rules for Participation

 $^{^{28}}$ As part of the declaration, the legally authorized representative of the applicants entities will be requested to declare whether the representative(s) of the entity participate to the IADP/ITD steering committees and whether they representative(s) of the entity was involved in the preparation, definition and approval of the topics of the calls.

Special condition for participation applicable to Core Partners

7. Pursuant to Article 4 of the Statutes, Annex I of Regulation n. 558/2014, a legal entity may apply to become a Core Partner provided that that it contributes to the funding referred to in Article 15 of the Annex I of the Regulation to achieve the objectives of the CSJU set out in Article 2 of the Regulation and it accepts the Statutes of the CSJU.

Based on the above, applicants to the Calls for Core Partners shall declare, at the application stage, a commitment to endorse the Statutes and its provisions. The formalization of the acceptance of the Statutes by formal endorsement letter will be made upon selection of the applicants as part of the negotiation stage.

II. Calls for Proposals (for Partners)

1. To be considered admissible, an application must be:

- a) Submitted in the electronic submission system before the deadline given in the call conditions;
- b) Readable, accessible and printable.

2. Incomplete applications may be considered inadmissible. This includes the requested administrative data, the application description, and any supporting documents specified in the call.

3. Operational capacity – requested inputs

The following will be required to determine the operational capacity of the applicant(s), unless otherwise specified:

- curriculum vitae or description of the profile of the persons who will be primarily responsible for carrying out the proposed research and/or innovation activities;
- the applicant²⁹ reports of research and development activities, products, services executed in the same relevant area;
- a lists of previous projects and activities performed and connected to the topic and Programme area;
- a description of the capabilities of the entity, significant infrastructures, technical equipment, design and test tools, facilities, design offices patents and other IP rights at the disposal of the applicant;
- Other inputs to assess the operational capacity as requested in the topic description in the Call.

²⁹ In the case of legal entities forming one applicant (clusters) the above requirements apply to the Cluster as such and to those entities composing the cluster.

- A description of any third parties (including affiliates³⁰) and their contribution to the action that are not represented as applicants, but who will nonetheless be contributing towards the work (e.g. providing facilities, computing resources)
- 1. The Proposals must include a draft plan for the exploitation and dissemination of the results, unless otherwise specified in the call conditions. The section on exploitation shall be showing and committing on a clear exploitation path of the results brought by their participation in the Programme showing the contribution to European competitiveness of the sector. The JU will check this aspect at evaluation stage and reserves the right to check this aspect also during the implementation stage and the reporting on exploitation.
- 2. Page limits will apply to proposals. The limits will be clearly set out in the electronic submission system. If a submitted proposal exceeds the limits, the applicant will receive an automatic warning, and will be advised to re-submit a version that conforms. After the relevant call deadline, excess pages in any over-long proposals will be automatically overprinted with a "watermark". Expert evaluators will be instructed to disregard these excess pages.
- 3. In the light of the specific structure of the Programme and the governance framework of the JU, the specific legal status and statutory entitlements of the "Members" of the JU and in order to prevent any conflict of interest and to ensure a competitive, transparent and fair process, the following "additional conditions" within the meaning of Art 9(5) of the Horizon 2020 RfP shall apply to the calls for proposals in the form of admissibility conditions:
- The 16 Leaders of JU listed in Annex II to Regulation n° (EU) No 558/2014 and their affiliates³¹ may apply to Calls for Core Partners and Calls for Proposals <u>only in another IADP/ITD</u> where they are not involved as Members. In case of selection of Leaders and their affiliates as Core Partners or Partners in the Programme, their participation will be accounted by the JU within the 40% budget share of the programme allocated to the Leaders thereto Article 16.1 a) of the Statutes, therefore without any impact on the 30% budget share allocated to the Core Partners thereto Article 16.1 b) of the Statutes.
- The Core Partners and their affiliates may apply in subsequent waves of Calls for Core Partners in all IADP/ITD. They may apply to Calls for Proposals only in another IADP/ITD where they are not involved as Members.
- **The Partners** selected by Call for Proposal may apply to Calls for Core Partners and Calls for Proposal in all IADP/ITD.

³⁰ See the definition under Article 2 of H2020 Rules for Participation

³¹ See the definition under Article 2.1 of H2020 Rules for Participation

All applicants will be requested in the application submission forms to:

- officially state whether they are an affiliate³² to a Member of the JU;
- to issue a declaration of absence of conflicts of interest³³ that will determine its admissibility.

The above criteria and the declarations will be checked by the JU which will determine the admissibility of the applicants. The CSJU reserves its right to request any supporting document and additional information at any stage of the process.

³² Applicants shall check the definition based on Article 2.1 of H2020 Rules for Participation

³³ As part of the declaration, the legally authorized representative of the applicants entities will be requested to declare whether the representative(s) of the entity participate to the IADP/ITD steering committees and whether they representative(s) of the entity was involved in the preparation, definition and approval of the topics of the calls or had any privileged access information related to that.

C. Eligibility criteria

I. Calls for Core Partners

An application as Core Partner will only be considered eligible if:

- 1) its content corresponds, wholly or in part, to the topic description against which it is submitted, in the relevant work plan part;
- 2) submitted by a <u>legal entity</u> established in a Member State or H2020 associated country;
- 3) submitted by a <u>Consortium³⁴ of legal entities</u> established in a Member State or H2020 associated country jointly applying to become individual Members.
- 4) submitted by a <u>Cluster as single legal entity</u> established in a Member State or H2020 associated country.³⁵

II. Calls for Proposals (for Partners)

An application as Partner will only be considered eligible if:

- 1) its content corresponds, wholly or in part, to the topic description against which it is submitted, in the relevant work plan part;
- 2) it complies with the eligibility conditions set out below, depending on the type of action.

	Eligibility conditions ^{36,37}		
Research & innovation action	At least <u>one legal entity</u> established in a Member State or associated country		
Innovation action	At least one legal entity established in a Member State or associated country		

³⁴ When a group of legal entities apply jointly as Consortium, its members are all requested singularly to become a Member of CSJU and sign the Grant agreement for Members. In this case, all entities become beneficiary in the sense of the Grant agreement for Members and are bound directly by its provisions.

³⁵ See section Joint applications by legal entities in the <u>Rules for submission, evaluation, selection, award and</u> <u>review procedures of Calls for Core Partners.</u>

³⁶ The eligibility criteria formulated in Commission notice Nr. 2013/C 205/05 (<u>OJEU C 205 of 19.07.2013, pp.9</u> <u>11</u>) shall apply for all actions under this Work Plan, including with respect to third parties receiving financial support in the cases where the respective action involves financial support to third parties by grant beneficiaries in accordance with Article 137 of the EU's Financial Regulation, notably Programme Co-Fund actions.

³⁷ Some entities from third countries are covered by the Council sanctions in place and are not eligible to participate in Union programmes. Please see: the consolidated list of persons, groups and entities subject to EU financial sanctions, available at <u>http://eeas.europa.eu/cfsp/sanctions/consol-list_en.htm</u>.

³⁸ Eligible costs for all types of action are in accordance with the Financial Regulation and the Rules for Participation. In addition, as training researchers on gender issues serves the policy objectives of Horizon 2020 and is necessary for the implementation of R&I actions, applicants may include in their proposal such activity and the following corresponding estimated costs that may be eligible for EU funding:

D. Types of action: specific provisions and funding rates^{38,39}

Research and innovation actions⁴⁰

Description: Action primarily consisting of activities aiming to establish new knowledge and/or to explore the feasibility of a new or improved technology, product, process, service or solution. For this purpose they may include basic and applied research, technology development and integration, testing and validation on a small-scale prototype in a laboratory or simulated environment.

Projects may contain closely connected but limited demonstration or pilot activities aiming to show technical feasibility in a near to operational environment.

The activities performed will not exceed TRL 6.

Funding rate: 100%

Innovation actions

Description: Action primarily consisting of activities directly aiming at producing plans and arrangements or designs for new, altered or improved products, processes or services. For this purpose they may include prototyping, testing, demonstrating, piloting, large-scale product validation and market replication.

The activities performed will not exceed TRL 6.

Funding rate: 70% (except for non-profit legal entities, where a rate of 100% applies)

Coordination and support actions

Description: Actions consisting primarily of accompanying measures such as standardisation, dissemination, awareness-raising and communication, networking, coordination or support services, policy dialogues and mutual learning exercises and studies, including design studies for new infrastructure and may also include complementary activities of strategic planning, networking and coordination between programmes in different countries.

Funding rate: 100%

³⁸ Eligible costs for all types of action are in accordance with the Financial Regulation and the Rules for Participation. In addition, as training researchers on gender issues serves the policy objectives of Horizon 2020 and is necessary for the implementation of R&I actions, applicants may include in their proposal such activity and the following corresponding estimated costs that may be eligible for EU funding:

i. Costs of delivering the training (personnel costs if the trainers are employees of the beneficiary or subcontracting if the training is outsourced);

ii. Accessory direct costs such as travel and subsistence costs, if the training is delivered outside the beneficiary's premises;

iii. Remuneration costs for the researchers attending the training, in proportion to the actual hours spent on the training (as personnel costs).

³⁹ Participants may ask for a lower rate.

E. Technology readiness levels (TRL)

Where a topic description refers to a TRL, the following definitions apply, unless otherwise specified:

- TRL 1 basic principles observed
- TRL 2 technology concept formulated
- TRL 3 experimental proof of concept
- TRL 4 technology validated in lab
- TRL 5 technology validated in relevant environment (industrially relevant environment in the case of key enabling technologies)
- TRL 6 technology demonstrated in relevant environment (industrially relevant environment in the case of key enabling technologies)
- TRL 7 system prototype demonstration in operational environment
- TRL 8 system complete and qualified
- TRL 9 actual system proven in operational environment (competitive manufacturing in the case of key enabling technologies; or in space)

F. Evaluation

I. Calls for Core Partners

Selection Criteria

a) *Financial capacity:* In line with the Financial Regulation, at the proposal stage, applicants for Core Partners will be invited to complete a self-assessment using an on-line tool. The CSJU may perform a risk assessment based on the financial information provided by the applicant. This will apply also to the entities composing a grouping in case of applications submitted by groupings jointly applying as a one entity⁴¹.

b) *Operational capacity*: As a distinct operation, experts will indicate whether the participants meet the selection criterion related to operational capacity (as described in section B 3 above), to carry out the proposed work, based on the capabilities, competence and experience of the individual participant(s).

Award criteria

Experts will evaluate the applications on the basis of the criteria 'excellence', 'impact' and 'quality and efficiency of the implementation'. The aspects to be considered are set out in the table below, unless stated otherwise in the call.

Type of action	Excellence The following aspects will be taken into account, to the extent that the proposed work corresponds to the topic description in the work plan.	Impact The extent to which the outputs of the project should contribute at the European and/or International level to:	Quality efficiency of implementationand theThe following aspects will be taken into account:
Research and innovation; Innovation;	 Relevance and adequacy of the required key capabilities, competences and track record in the relevant topic area and experience with respect to the Topic (e.g. capability to efficiently contribute to a permitto-fly application) and the overall level of key capabilities required to implement the Programme; Clarity and pertinence 	 Level of technical contribution and key capabilities brought to the IADP/ITD and Programme objectives The expected impact as described under the relevant topic and the strategic contribution brought to the Programme and the; Enhancing innovation capacity and integration of new knowledge; Strengthening the competitiveness and 	 Consistency of the proposed activity with the background, skills and competences as described; Coherence and effectiveness of the application, including appropriateness of the allocation of tasks and resources; Appropriateness of the management structures and procedures, including risk and innovation management;

⁴¹ See footnote 44.

Type of action	Excellence	Impact	Quality and
			efficiency of the
	The following aspects will be taken into account, to the extent that the proposed work corresponds to the topic description in the work plan.	The extent to which the outputs of the project should contribute at the European and/or International level to:	implementation The following aspects will be taken into account:
	of the objectives; - Credibility of the proposed approach; - Soundness of the concept, including trans- disciplinary considerations, where relevant; - Relevance and adequacy of proposed work and results as compared with the Topic description; - Extent that proposed work is ambitious, has innovation potential, and is beyond the state of the art (e.g. ground-breaking objectives, novel concepts and approaches) - Suitability of the technologies, approaches and solutions proposed, including the complementary activities, where applicable, with respect to the Topic description and the IADP/ITD area and objectives.	growth of companies by developing innovations meeting the needs of European and global markets, and where relevant, by delivering such innovations to the markets; - Demonstrating the environmental and socially important impacts as relevant for the CS2 Programme; - Performance of the "core research" activities within Europe and Associated Countries; - Plan on exploitation of results showing the contribution on the European competitiveness in the sector; - Effectiveness of the proposed measures to exploit and disseminate the project results (including management of IPR), to communicate the project, and to manage research data where relevant; - Level of strategic contribution and key capabilities brought to the IADP/ITD and Programme objectives; - Level of new capabilities and skills brought to the Programme compared to the ones already existing within the Membership; - Probability of application/valorization of technology results, including soundness of the exploitation plan and	 Match of technical capabilities and skills with the Topic and Programme objectives; strategic ability to work in the topic area; Coordinating capability in the supply chain and ability to work effectively both with a supply base and into an equal or higher tier industrial organization as integrator/leader; Capability and management skills for Calls for Proposal coordination, when acting as Topic Manager (where applicable); Clear demonstration of adequate level of financial and operational resources (committed) based on the Topic value indicated in the call and the overall Programme needs; Best "value for money" on the activities proposed and efficiency of the allocation of resources; Complementarity of the participants within the consortium or cluster (where applicable); Capacity of the cluster or consortium or leader to efficiently coordinate activities of the participants (where applicable).

Type of action	Excellence The following aspects will be taken into account, to the extent that the proposed work corresponds to the topic description in the work plan.	Impact The extent to which the outputs of the project should contribute at the European and/or International level to:	QualityandefficiencyoftheimplementationThe following aspects willbe taken into account:
Coordination & support actions	Clarity and pertinence of the objectives; Credibility of the proposed approach; Relevance and adequacy of proposed work and results as compared with the Topic description; Soundness of the concept; Quality of the proposed coordination and/or support measures.	its ability to contribute to the competitiveness of the sector. The expected impacts listed in the work programme under the relevant topic Effectiveness of the proposed measures to exploit and disseminate the project results (including management of IPR), to communicate the project, and to manage research data where relevant.	Coherenceandeffectiveness of the workplan,includingappropriateness of theallocation of tasks andresources;Complementarity of theparticipantswithin theconsortium(whenrelevant);Appropriateness of themanagementstructuresandprocedures, includingriskandinnovationmanagement.

Note: Unless otherwise specified in the call conditions:

Evaluation scores will be awarded for the criteria, and not for the different aspects listed in the above table. Each criterion will be scored out of 5. The threshold for individual criteria will be 3. The overall threshold, applying to the sum of the three individual scores, will be 10.

Complementary activities

If an applicant as Core Partner considers that it has different applications or different technologies or innovative solutions to propose in relationship to one topic, the applicant should present them in the same single application as "complementary activities" in the relevant section of the submission forms (description and budget).

If the applicants indicate complementary activities and innovative solutions within the general topic area related to the topic for which they are applying and within the scope of the IADP/ITD, they should demonstrate that these activities would:

- be in line with Clean Sky 2 Programme key goals and objectives;

- represent an enhancement or improvement of the content of an IADP/ITD and lead to a demonstrable additional move beyond the state of the art in the topic's general area.

Complementary activities will be evaluated by the independent experts in the framework of the topic evaluation process as indicated by the evaluation criteria mentioned above. However, the inclusion of these complementary activities in any subsequent grant will be subject to the CSJU Governing Board approval and CSJU funding availability.

Priority order for applications with the same score

Unless the call conditions indicate otherwise, the following method will be applied.

As part of the evaluation by independent experts, a panel review will recommend one or more ranked lists for the applicants under evaluation, following the scoring systems indicated above. A ranked list will be drawn up for every indicative budget shown in the call conditions.

If necessary, the panel will determine a priority order for applications which have been awarded the same score within a ranked list. Whether or not such a prioritisation is carried out will depend on the available budget or other conditions set out in the call text. The following approach will be applied successively for every group of *ex aequo* proposals requiring prioritisation, starting with the highest scored group, and continuing in descending order:

(i) Applications that address topics not otherwise covered by more highly-ranked applications will be considered to have the highest priority.

(ii) These proposals will themselves be prioritised according to the scores they have been awarded for the criterion *excellence*. When these scores are equal, priority will be based on scores for the criterion *impact*. In the case of Innovation actions, this prioritisation will be done first on the basis of the score for *impact*, and then on that for *excellence*.

If necessary, any further prioritisation will be based on the following factors, in order: size of budget allocated to SMEs; gender balance among the personnel named in the proposal who will be primarily responsible for carrying out the research and/or innovation activities.

If a distinction still cannot be made, the panel may decide to further prioritise by considering how to enhance the quality of the project portfolio through synergies between projects, or other factors related to the objectives of the call or to Horizon 2020 in general. These factors will be documented in the report of the Panel.

(iii) The method described in (ii) will then be applied to the remaining *ex aequos* in the group.

II. Calls for Proposals (for Partners)

Selection Criteria

a) *Financial capacity:* In line with the Financial Regulation and the Rules for Participation. At the proposal stage, coordinators will be invited to complete a self-assessment using an online tool.

b) *Operational capacity*: As a distinct operation, carried out during the evaluation of the award criterion 'Quality and efficiency of the implementation', experts will indicate whether the participants meet the selection criterion related to operational capacity, to carry out the proposed work, based on the competence and experience of the individual participant(s).

Award criteria

Experts will evaluate on the basis of the criteria 'excellence', 'impact' and 'quality and efficiency of the implementation'. The aspects to be considered in each case depend on the types of action as set out in the table below, unless stated otherwise in the call conditions.

Type of action	Excellence	Impact	Quality and efficiency of the implementation
	The following aspects will be taken into account, to the extent that the proposed work corresponds to the topic description in the work plan.	The extent to which the outputs of the project should contribute at the European and/or International level to:	The following aspects will be taken into account:
All types of action	Clarity and pertinence of the objectives;	The expected impacts listed in the work programme under the relevant topic	Coherenceandeffectiveness of the workplan, and the allocation oftasks and resources;
	Credibility and demonstrated excellence and ambition of the proposed approach.		Efficient and well justified application of resources for the expected outcomes and impacts
			Appropriateness of the management structures and procedures, including risk and innovation management.
Coordination & support actions	Soundness of the concept;	Effectiveness of the proposed measures to	
Support actions	concept,	exploit and disseminate	
	Quality of the proposed coordination and/or support measures.	the project results (including management of IPR), to communicate the project, and to manage research data where relevant.	
Research and innovation; Innovation;	Soundness of the concept and approach,	The expected impact towards the objectives as	Match of technical capabilities and skills with
		described under the	the Topic description and
	Extent that proposed work is ambitious, has	relevant topic;	congruent with the Programme objectives

Type of action	Excellence	Impact	Quality and efficiency of the implementation
	The following aspects will be taken into account, to the extent that the proposed work corresponds to the topic description in the work plan.	The extent to which the outputs of the project should contribute at the European and/or International level to:	The following aspects will be taken into account:
	innovation potential, and is beyond the state of the art. Suitability of the technologies, approaches and solutions proposed, with respect to the Topic description and the IADP/ITD area and objectives.	Enhancing innovation capacity and integration of new knowledge; Demonstrating the congruence with and progress towards the environmental and socially relevant impacts stated for the CS2 Programme; A clear and credible path towards the exploitation of results showing a demonstrable contribution towards European competitiveness	embodied in the topic; Demonstrated ability to work in the topic area; Ability to work effectively within a supply chain and into an equal or higher tier industrial organization; Evidence and quality of the operational resources Ability and efficiency to commit financial resources against the indicative topic value and based on the proposed content and JU funding request;
		proposed measures to disseminate the project results (including management of IPR), to communicate the project, and to manage research data where relevant.	Capacity of the cluster or consortium leader to efficiently coordinate activities of the participants (where applicable).

Note

Unless otherwise specified in the call conditions evaluation scores will be awarded for the criteria, and not for the different aspects listed in the above table. Each criterion will be scored out of 5. The threshold for individual criteria will be 3. The overall threshold, applying to the sum of the three individual scores, will be 10.

Priority order for proposals with the same score

Unless the call conditions indicate otherwise, the following method will be applied.

As part of the evaluation by independent experts, a panel review will recommend one or more ranked lists for the proposals under evaluation, following the scoring systems indicated above. A ranked list will be drawn up for every indicative budget (for each topic) shown in the call conditions.

If necessary, the panel will determine a priority order for proposals which have been awarded the same score within a ranked list. Whether or not such a prioritisation is carried out will depend on the available budget or other conditions set out in the call fiche. The following approach will be applied successively for every group of ex aequo proposals requiring prioritisation, starting with the highest scored group, and continuing in descending order:

(i) These proposals will themselves be prioritised according to the scores they have been awarded for the criterion excellence. When these scores are equal, priority will be based on scores for the criterion impact. In the case of Innovation actions, this prioritisation will be done first on the basis of the score for impact, and then on that for excellence.

If necessary, any further prioritisation will be based on the following factors, in order: size of budget allocated to SMEs; gender balance among the personnel named in the proposal who will be primarily responsible for carrying out the research and/or innovation activities.

If a distinction still cannot be made, the panel may decide to further prioritise by considering how to enhance the quality of the project portfolio through synergies between projects, or other factors related to the objectives of the call or to Clean Sky 2 Programme in general. These factors will be documented in the report of the Panel.

(ii) The method described in (i) will then be applied to the remaining ex aequos in the group.

G. Budget flexibility

Budgetary figures given in this work plan are indicative and are based on an estimate of the topic values and the CSJU funding per topic. Unless otherwise stated, final funding may vary following the evaluation of the applications and the negotiation/grant preparation stage.

The funding values shall not be confused with the total topic value. The funding value corresponds to the average funding calculated by the JU based on the experience in the Clean Sky programme. The final funding value per topic will entirely depend on the cost structure of the winning entity, the funding rate, and the scope of work proposed in their application.

25. List of abbreviations

AB: Annual Budget ACARE: Advisory Council for Aeronautics Research in Europe AIP: Annual Implementation Plan ATM: Air Traffic Management **CA:** Commitment Appropriations **CDR**: Critical Design Review CfP: Call for Proposals CfT: Call for Tender **CROR**: Counter Rotating Open Rotor JU: Clean Sky Joint Undertaking/ Clean Sky 2 Joint Undertaking **EC:** European Commission ECO: Eco-Design EDA: Eco-Design for Airframe GAM: Grant Agreement for Members GAP: Grant Agreement for Partners **GRA**: Green Regional Aircraft **GRC**: Green Rotorcraft IAO: Internal Audit Officer **ITD**: Integrative Technology Demonstrator IADP: Innovative Aircraft Demonstrator Platform JTP: Joint Technical Programme **PA:** Payment Appropriations PDR: Preliminary Design Review **OPR**: Quarterly Progress Report **SAGE**: Sustainable and Green Energy SESAR: Single European Sky Air Traffic Management Research SFWA: Smart Fixed Wing Aircraft SGO: Systems for Green Operation SPD: System & Platform Demonstrator **TA:** Transversal Activity TE: Technology Evaluator ToP: Type of Action **TP:** Technology Products **TRL:** Technology Readiness Level **WP:** Work Package